Common File Format & Media Formats Specification

Version 1.0.7r2 30 October 2013

Notice:

As of the date of publication, this document is a release candidate specification subject to DECE Member review and final adoption by vote of the Management Committee of DECE in accordance with the DECE LLC Operating Agreement. Unless there is notice to the contrary, this specification will become an adopted "Ecosystem Specification" on 5 November 2013.

THIS DOCUMENT IS PROVIDED "AS IS" WITH NO WARRANTIES WHATSOEVER, INCLUDING ANY WARRANTY OF MERCHANTABILITY, NONINFRINGEMENT, FITNESS FOR ANY PARTICULAR PURPOSE, OR ANY WARRANTY OTHERWISE ARISING OUT OF ANY PROPOSAL, SPECIFICATION OR SAMPLE. Digital Entertainment Content Ecosystem (DECE) LLC ("DECE") and its members disclaim all liability, including liability for infringement of any proprietary rights, relating to use of information in this specification. No license, express or implied, by estoppel or otherwise, to any intellectual property rights is granted herein.

This document is subject to change under applicable license provisions, if any.

Copyright © 2009-2013 by DECE. Third-party brands and names are the property of their respective owners.

Optional Implementation Agreement:

DECE offers an optional license agreement relating to the implementation of this document. A copy is available from DECE upon request. Entities executing the agreement receive the benefit of the commitments made by DECE's members to license on reasonable and nondiscriminatory terms their patent claims necessary to the implementation of this document in exchange for a comparable patent licensing commitment.

Contact Information:

Licensing and contract inquiries and requests should be addressed to us at: <u>http://www.uvvu.com/uv-for-business.php</u>

The URL for the DECE web site is <u>http://www.uvvu.com</u>

Contents

1	Intro	oduction		14
	1.1	Scope	14	
	1.2	Document Organization	14	
	1.3	Document Notation and Conventions	14	
	1.4	Normative References	15	
	1.4.1	DECE References		15
	1.4.2	2 External References		15
	1.5	Informative References	18	
	1.6	Terms, Definitions, and Acronyms	18	
	1.7	Architecture (Informative)	22	
	1.7.2	Media Layers		22
	1.7.2	2 Common File Format		23
	1.7.3	3 Track Encryption and DRM support		24
	1.7.4	Video Elementary Streams		24
	1.7.5	5 Audio Elementary Streams		24
	1.7.6	5 Subtitle Elementary Streams		25
	1.7.7	7 Media Profiles		25
2	The	Common File Format		27
	2.1	Common File Format	27	
	2.1.2	DECE CFF Container Structure		31
	2.1.2	2 DCC Header		32
	2.1.3	B DCC Movie Fragment		36
	2.1.4	DCC Footer		38
	2.2	Extensions to ISO Base Media File Format	40	
	2.2.1	Standards and Conventions		40

	2.2.2	AVC NAL Unit Storage Box (`avcn')	41
	2.2.3	Base Location Box ('bloc')	42
	2.2.4	Asset Information Box (`ainf')	43
	2.2.5	Sample Description Box (`stsd')	44
	2.2.6	Sample Encryption Box (`senc')	46
	2.2.7	Trick Play Box (`trik')	48
	2.2.8	Clear Samples within an Encrypted Track	50
	2.2.9	Storing Sample Auxiliary Information in a Sample Encryption Box	51
	2.2.10	Subtitle Media Header Box ('sthd')	51
2.	3 Co	onstraints on ISO Base Media File Format Boxes52	
	2.3.1	File Type Box (`ftyp')	52
	2.3.2	Movie Header Box ('mvhd')	52
	2.3.3	Handler Reference Box ('hdlr ') for Common File Metadata	52
	2.3.4	XML Box (`xml ') for Common File Metadata	52
	2.3.5	Track Header Box (`tkhd')	53
	2.3.6	Media Header Box (`mdhd')	54
	2.3.7	Handler Reference Box (`hdlr') for Media	54
	2.3.8	Video Media Header ('vmhd')	54
	2.3.9	Sound Media Header (' smhd ')	54
	2.3.10	Data Reference Box ('dref')	55
	2.3.11	Sample Description Box (`stsd')	55
	2.3.12	Decoding Time to Sample Box (`stts')	55
	2.3.13	Sample Size Boxes (`stsz' or `stz2')	55
	2.3.14	Protection Scheme Information Box (`sinf')	55
	2.3.15	Media Data Box (`mdat')	56

	2.3.1	6 Sample to Chunk Box (`stsc')	
	2.3.1	7 Chunk Offset Box (`stco')	56
	2.3.1	8 Track Fragment Random Access Box (`tfra')	56
	2.4	Inter-track Synchronization	56
	2.4.1	Mapping media timeline to presentation timeline	56
	2.4.2	Adjusting A/V frame boundary misalignments	57
3	Encr	yption of Track Level Data	
	3.1	Multiple DRM Support (Informative)	
	3.2	Track Encryption	60
4	Vide	o Elementary Streams	61
	4.1	Introduction	61
	4.2	Data Structure for AVC video track	61
	4.2.1	Constraints on Track Fragment Run Box (' trun ')	61
	4.2.2	Constraints on Visual Sample Entry	61
	4.2.3	Constraints on AVCDecoderConfigurationRecord	61
	4.3	Constraints on H.264 Elementary Streams	62
	4.3.1	Picture type	
	4.3.2	Picture reference structure	
	4.3.3	Data Structure	62
	4.3.4	Sequence Parameter Sets (SPS)	62
	4.3.5	Picture Parameter Sets (PPS)	64
	4.3.6	Maximum Bitrate	64
	4.4	Color description	
	4.5	Sub-sampling and Cropping	65
	4.5.1	Sub-sampling	65
	4.5.2	Cropping to Active Picture Area	
	©2009	9-2013 Digital Entertainment Content Ecosystem (DECE) LLC	P a g e 5

	4.5.3	Relationship of Cropping and Sub-sampling	67
	4.5.4	Dynamic Sub-sampling	71
5	Audi	o Elementary Streams	72
	5.1	Introduction	.72
	5.2	Data Structure for Audio Track	.72
	5.2.1	Design Rules	72
	5.3	MPEG-4 AAC Formats	. 75
	5.3.1	General Consideration for Encoding	75
	5.3.2	MPEG-4 AAC LC [2-Channel]	76
	5.3.3	MPEG-4 AAC LC [5.1-Channel]	78
	5.3.4	MPEG-4 HE AAC v2	82
	5.3.5	MPEG-4 HE AAC v2 with MPEG Surround	85
	5.4	AC-3, Enhanced AC-3, MLP and DTS Format Timing Structure	.87
	5.5	Dolby Formats	.87
	5.5.1	AC-3 (Dolby Digital)	87
	5.5.2	Enhanced AC-3 (Dolby Digital Plus)	90
	5.5.3	MLP (Dolby TrueHD)	96
	5.6	DTS Formats	.98
	5.6.1	Storage of DTS elementary streams	
	5.6.2	Restrictions on DTS Formats	103
6	Subt	itle Elementary Streams	105
	6.1	Overview1	105
	6.2	CFF-TT Document Format	106
	6.2.1	CFF-TT Text Encoding	
	6.2.2	CFF Timed Text Profiles	106
	6.2.3	CFF-TT Coordinate System	117

6.2	2.4	CFF-TT External Time Interval		118
6.3	С	FF-TT Subtitle Event and Video Frame Synchronization	118	
6.4	С	FF-TT Encoded Image Format	119	
6.5	С	FF-TT Structure	119	
6.5	5.1	Subtitle Storage		120
6.5	5.2	Image storage		120
6.5	5.3	Constraints		121
6.6	С	FF-TT Hypothetical Render Model	122	
6.0	6.1	Functional Model		122
6.0	6.2	Timing Model		123
6.0	6.3	Image Subtitles		127
6.0	6.4	Text Subtitles		129
6.0	6.5	Constraints		133
6.7	D	Pata Structure for CFF-TT Track	133	
6.2	7.1	Design Rules		133
6.8	S	ignaling for CFF-TT Tracks	136	
6.8	8.1	Text Subtitle Tracks		136
6.8	8.2	Image Subtitle Tracks		136
6.8	8.3	Combined Subtitle Tracks		137
Annex	A.	PD Media Profile Definition		138
A.1.	0)verview	138	
A.	1.1.	MIME Media Type Profile Level Identification		138
A.	1.2.	Container Profile Identification		138
A.2.	С	onstraints on File Structure	138	
A.3.	С	onstraints on Encryption	138	
A.4.	С	onstraints on Video	139	

A.4.	1.	AVC Profile and Level		139
A.4.2	2.	Data Structure for AVC video track		139
A.4.3	3.	Constraints on H.264 Elementary Streams		139
A.5.	Con	straints on Audio	. 142	
A.5.	1.	Audio Formats		142
A.5.2	2.	MPEG-4 AAC Formats		143
A.6.	Con	straints on Subtitles	. 144	
A.7.	Add	itional Constraints	. 146	
Annex B.	SI	D Media Profile Definition		147
B.1.	Ove	rview	. 147	
B.1.	1.	MIME Media Type Profile Level Identification		147
B.1.2	2.	Container Profile Identification		147
B.2.	Con	straints on File Structure	. 147	
B.3.	Con	straints on Encryption	. 147	
B.4.	Con	straints on Video	. 148	
B.4.3	1.	AVC Profile and Level		148
B.4.2	2.	Data Structure for AVC video track		148
B.4.3	3.	Constraints on H.264 Elementary Streams		148
B.5.	Con	straints on Audio	. 152	
B.5.1	1.	Audio Formats		153
B.5.2	2.	MPEG-4 AAC Formats		153
B.6.	Con	straints on Subtitles	. 155	
B.7.	Add	itional Constraints	. 156	
Annex C.	Н	D Media Profile Definition		157
C.1.	Ove	rview	. 157	
C.1.1	1.	MIME Media Type Profile Level Identification		157

C.1.	2.	Container Profile Identification	157
C.2.	Con	straints on File Structure	
С.З.	Con	straints on Encryption	
C.4.	Con	straints on Video	
C.4.	1.	AVC Profile and Level	158
C.4.	2.	Data Structure for AVC video track	158
C.4.	3.	Constraints on H.264 Elementary Streams	158
C.5.	Con	straints on Audio	
C.5.	1.	Audio Formats	161
C.5.	2.	MPEG-4 AAC Formats	162
С.6.	Con	straints on Subtitles	
C.7.	Add	litional Constraints	
Annex D.	S	ubtitle Language Considerations	167
D.1.	0ve	rview	
D.2.	Rec	ommended Unicode Code Points per Subtitle Language	
D.3.	Refe	erence Font Family per Subtitle Language	
D.4.	Тур	ical Practice for Subtitles per Region (Informative)	
Annex E.	С	FF Parameters	175
6.8	.4	Parameter	175
6.8	.5	Value	175
6.8	.6	Description	175

Tables

Table 2-1 – Box structure of the Common File Format (CFF)	28
Table 2-2 – Additional `stsd' Detail: Protected Sample Entry Box structure	
Table 4-1 – Access Unit structure for pictures	62
Table 4-2 – Example Sub-sample and Cropping Values for Figure 4-1	
Table 4-3 – Example Sub-sample and Cropping Values for Figure 4-3	70
Table 5-1 – Defined Audio Formats	73
Table 5-2 – bit_rate_code	
Table 5-3 – chan_loc field bit assignments	
Table 5-4 – StreamConstruction	
Table 5-5 – CoreLayout	
Table 5-6 – RepresentationType	
Table 5-7 – ChannelLayout	
Table 6-1 – CFF General TTML Feature Restrictions	
Table 6-2 – CFF General TTML Element Restrictions	
Table 6-3 – General TTML Attribute Restrictions	
Table 6-4 - CFF Text Subtitle TTML Feature Restrictions	
Table 6-5 - CFF Text Subtitle TTML SMPTE Extension Restrictions	
Table 6-6 - CFF Image Subtitle TTML Feature Restrictions	
Table 6-7 – CFF Image Subtitle TTML Element Restrictions	
Table 6-8 - CFF Image Subtitle TTML SMPTE Extension Restrictions	
Table 6-9 – Constraints on Subtitle Samples	
Table 6-10 – Hypothetical Render Model Constraints	

Table A - 1 – Picture Formats and Constraints of PD Media Profile for 24 Hz & 30 Hz Content	141
Table A - 2 – Picture Formats and Constraints of PD Media Profile for 25 Hz Content	142

Table A - 3 – Allowed Audio Formats in PD Media Profile	142
Table A - 4 – Text Rendering Performance Factor	145
Table A - 5 – Normalized Glyph Buffer Size	145
Table A - 6 – Normalized Glyph Copy Performance Factor	
Table A - 7 – Background Drawing Performance Factor	146

Table B - 1 – Picture Formats and Constraints of SD Media Profile for 24 Hz, 30 Hz & 60 Hz Content	151
Table B - 2 – Picture Formats and Constraints of SD Media Profile for 25 Hz & 50 Hz Content	152
Table B - 3 – Allowed Audio Formats in SD Media Profile	153
Table B - 4 – Text Rendering Performance Factor	155
Table B - 5 – Normalized Glyph Buffer Size	155
Table B - 6 – Normalized Glyph Copy Performance Factor	156
Table B - 7 – Backgroup Drawing Performance Factor	156
Table B - 8 – Image Decoding Rate	156
Table B - 9 – Normalized Image Copy Performance Factor	156

Table C - 1 – Picture Formats and Constraints of HD Media Profile for 24 Hz, 30 Hz & 60 Hz Content 160
Table C - 2 – Picture Formats and Constraints of HD Media Profile for 25 Hz & 50 Hz Content
Table C - 3 – Allowed Audio Formats in HD Media Profile162
Table C - 4 – Text Rendering Performance Factor164
Table C - 5 – Normalized Glyph Buffer Size164
Table C - 6 – Normalized Glyph Copy Performance Factor165
Table C - 7 – Background Drawing Performance Factor165
Table C - 8 – Image Decoding Rates
Table C - 9 – Image Copy Performance Factor165

Table D - 1 – Recommended Unicode Code Points per Language	167
Table D - 2 – Subtitles per Region	172

Figures

Figure 1-1 – Structure of the Common File Format & Media Formats Specification	23
Figure 2-1 – Structure of a DECE CFF Container (DCC)	32
Figure 2-2 – Structure of a DCC Header	34
Figure 2-3 – DCC Movie Fragment Structure	38
Figure 2-4 – Structure of a DCC Footer	39
Figure 2-5 – Example of a Random Access (RA) I picture	50
Figure 2-6 – Example of Inter-track synchronization	58
Figure 4-1 – Example of Encoding Process of Letterboxed Source Content	67
Figure 4-2 – Example of Display Process for Letterboxed Source Content	68
Figure 4-3 – Example of Encoding Process for Pillarboxed Source Content	69
Figure 4-4 – Example of Display Process for Pillarboxed Source Content	70
Figure 5-1 – Example of AAC bit-stream	75
Figure 5-2 – Non-AAC bit-stream example	87
Figure 6-1 – Example of subtitle display region position	118
Figure 6-2 – Storage of images following the related SMPTE TT document in a sample	120
Figure 6-3 – Block Diagram of Hypothetical Render Model	122
Figure 6-4 – Time relationship between CFF-TT documents and the CFF-TT track ISO media timeline	124
Figure 6-5 – Block Diagram of CFF-TT Image Subtitle Hypothetical Render Model	128
Figure 6-6 – Block Diagram of CFF-TT Text Subtitle Hypothetical Render Model	129
Figure 6-7 – Example of Text Subtitle Presentation Compositor Behavior	130

1 Introduction

1.1 Scope

This specification defines the Common File Format and the media formats it supports for the storage, delivery and playback of audio-visual content within the DECE ecosystem. It includes a common media file format, elementary stream formats, elementary stream encryption formats and metadata designed to optimize the distribution, purchase, delivery from multiple publishers, retailers, and content distribution networks; and enable playback on multiple authorized devices using multiple DRM systems within the ecosystem.

1.2 Document Organization

The Common File Format (CFF) defines a container for audio-visual content based on the ISO Base Media File Format. This specification defines the set of technologies and configurations used to encode that audio-visual content for presentation. The core specification addresses the structure, content and base level constraints that apply to all variations of Common File Format content and how it is to be stored within a DECE CFF Container (DCC). This specification defines how video, audio and subtitle content intended for synchronous playback is stored within a compliant file, as well as how one or more co-existing digital rights management systems can be used to protect that content cryptographically.

Media Profiles are defined in the Annexes of this document. These profiles specify additional requirements and constraints that are particular to a given class of content. Over time, additional Media Profiles might be added, but such additions would not typically require modification to the core specification.

1.3 Document Notation and Conventions

The following terms are used to specify conformance elements of this specification. These are adopted from the ISO/IEC Directives, Part 2, Annex H [ISO-P2H]. For more information, please refer to those directives.

- SHALL and SHALL NOT indicate requirements strictly to be followed in order to conform to the document and from which no deviation is permitted.
- SHOULD and SHOULD NOT indicate that among several possibilities one is recommended as particularly suitable, without mentioning or excluding others, or that a certain course of action is preferred but not necessarily required, or that (in the negative form) a certain possibility or course of action is deprecated but not prohibited.
- MAY and NEED NOT indicate a course of action permissible within the limits of the document.

1.4 Normative References

1.4.1 DECE References

The following DECE technical specifications are cited within the normative language of this document.

[DMeta]	DECE Content Metadata Specification
[DSystem]	DECE System Design

Note: Other DECE documents contain requirements for an UltraViolet-compliant implementation, particularly the Licensee Implementation Requirements as incorporated into the Compliance Rules of Licensee Agreements.

1.4.2 External References

The following external references are cited within the normative language of this document.

[AAC]	ISO/IEC 14496-3:2009, "Information technology — Coding of audio-visual objects — Part 3: Audio" with:
	Corrigendum 1:2009
	Corrigendum 2:2011
	Corrigendum 3:2012
	Amendment 1:2009
	Amendment 2:2010
	Amendment 3:2012
[AES]	Advanced Encryption Standard, Federal Information Processing Standards Publication 197, FIPS-197, http://www.nist.gov
[CENC]	ISO/IEC 23001-7:2012, First edition 2012-02-01, "Information technology - MPEG systems technologies - Part 7: Common encryption in ISO base media file format files"
[CTR]	"Recommendation of Block Cipher Modes of Operation", NIST, NIST Special Publication 800-38A, <u>http://www.nist.gov/</u>
[DTS]	ETSI TS 102 114 v1.3.1 (2011-08), "DTS Coherent Acoustics; Core and Extensions with Additional Profiles"
[EAC3]	ETSI TS 102 366 v. 1.2.1 (2008-08), "Digital Audio Compression (AC-3, Enhanced AC-3) Standard"

[H264]	ISO/IEC 14496-10:12, Seventh edition 2012-05-01, "Information technology - Coding of audio-visual objects - Part 10: Advanced Video Coding"
[IANA]	Internet Assigned Numbers Authority, <u>http://www.iana.org</u>
[IANA-LANG]	IANA Language Subtag Registry <u>http://www.iana.org/assignments/language-</u> <u>subtag-registry</u>
[ISO]	ISO/IEC 14496-12:2012, Fourth edition 2012-07-15, Corrected version 2012- 09-15, "Information technology - Coding of audio-visual objects – Part 12: ISO Base Media File Format"
[ISOAVC]	ISO/IEC 14496-15:2010, Second edition 2010-06-01, "Information technology - Coding of audio-visual objects - Part 15: Advanced Video Coding (AVC) file format" with:
	Corrigendum 1:2011
	Corrigendum 2:2012
	Amendment 1:2011
[ISO-P2H]	ISO/IEC Directives, Part 2, Annex H http://www.iec.ch/tiss/iec/Directives- part2-Ed5.pdf
[MHP]	ETSI TS 101 812 V1.3.1, "Digital Video Broadcasting (DVB); Multimedia Home
	Platform (MHP) Specification 1.0.3", available from www.etsi.org.
[MLP]	Meridian Lossless Packing, Technical Reference for FBA and FBB streams, Version 1.0, October 2005, Dolby Laboratories, Inc.
[MLPISO]	MLP (Dolby TrueHD) streams within the ISO Base Media File Format, Version 1.0, Dolby Laboratories, Inc.
[MP4]	ISO/IEC 14496-14:2003, First edition 2003-11-15, "Information technology - Coding of audio-visual objects - Part 14: MP4 file format" with:
	Corrigendum 1:2006
	Amendment 1:2010
[MP4RA]	Registration authority for code-points in the MPEG-4 family, <u>http://www.mp4ra.org</u>

[MPEG4S]	ISO/IEC 14496-1:2010, Fourth edition 2010-06-01, "Information technology -
	Coding of audio-visual objects - Part 1: Systems" with:
	Amendment 1:2010
[MPS]	ISO/IEC 23003-1:2007, "Information technology — MPEG audio technologies — Part 1: MPEG Surround" with
	Corrigendum 1:2008
	Corrigendum 2:2009
	Corrigendum 3:2010
	Corrigendum 4:2012
[NTPv4]	IETF RFC 5905, "Network Time Protocol Version 4: Protocol and Algorithms Specification", <u>http://www.ietf.org/rfc/rfc5905.txt</u>
[R609]	ITU-R Recommendation BT.601-7, "Studio encoding parameters of digital television for standard 4:3 and wide-screen 16:9 aspect ratios"
[R709]	ITU-R Recommendation BT.709-5, "Parameter values for the HDTV standards for production and international programme exchange"
[R1700]	ITU-R Recommendation BT.1700, "Characteristics of composite video signals for conventional analogue television systems"
[RFC2119]	"Key words for use in RFCs to Indicate Requirement Levels", S. Bradner, March 1997, <u>http://www.ietf.org/rfc/rfc2119.txt</u>
[RFC2141]	"URN Syntax", R.Moats, May 1997, <u>http://www.ietf.org/rfc/rfc2141.txt</u>
[RFC4122]	Leach, P., et al, A Universally Unique Identifier (UUID) URN Namespace, July 2005 <u>http://www.ietf.org/rfc/rfc4122.txt</u>
[RFC5646]	"Tags for Identifying Languages" A.Philips and M. Davis, September, 2009, <u>http://www.ietf.org/rfc/rfc5646.txt</u>
[SMPTE428]	SMPTE 428-3-2006, "D-Cinema Distribution Master Audio Channel Mapping and Channel Labeling" (c) SMPTE 2006
[SMPTE-TT]	SMPTE ST2052-1:2010, "Timed Text Format (SMPTE-TT)"

[XML]	"XML Schema Part 1: Structures Second Edition", Henry S. Thompson, David Beech, Murray Maloney, Noah Mendelsohn, W3C Recommendation 28 October 2004, <u>http://www.w3.org/TR/xmlschema-1/</u>
	"XML Schema Part 2: Datatypes Second Edition", Paul Biron and Ashok Malhotra, W3C Recommendation 28 October 2004, <u>http://www.w3.org/TR/xmlschema-2/</u>
[UNICODE]	UNICODE 6.0.0, "The Unicode Standard Version 6.0", http://www.unicode.org/versions/Unicode6.0.0/

Note: Readers are encouraged to investigate the most recent publications for their applicability.

1.5 Informative References

The following external references are cited within the informative language of this document.

[ATSC]	A/153 Part-7:2009, "ATSC-Mobile DTV Standard, Part 7 — AVC and SVC Video System Characteristics"
[RFC3986]	"Uniform Resource Identifier (URI): Generic Syntax" T. Berners-Lee, R. Fielding and L. Masinter, January 2005. <u>http://www.ietf.org/rfc/rfc3986.txt</u>
[RFC5891]	"Internationalized Domain Names in Applications (IDNA): Protocol", J. Klensin, August 2010. <u>http://www.ietf.org/rfc/rfc5891.txt</u>
[W3C-TT]	Timed Text Markup Language 1 (TTML1) (Second Edition)
	http://www.w3.org/TR/2013/REC-ttml1-20130924

1.6 Terms, Definitions, and Acronyms

AAC	As defined in [AAC], "Advanced Audio Coding."
AAC LC	A low complexity audio tool used in AAC profile, defined in [AAC].
access unit, AU	As defined in [MPEG4S], "smallest individually accessible portion of data within an elementary stream to which unique timing information can be attributed."
active picture area	In a video track, the active picture area is the rectangular set of pixels that can contain video content at any point throughout the duration of the track, absent of any additional matting that is not considered by the content publisher to be an integral part of the video content.

ADIF	As defined in [AAC], "Audio Data Interchange Format."
ADTS	As defined in [AAC], "Audio Data Transport Stream."
AES-CTR	Advanced Encryption Standard, Counter Mode
audio stream	A sequence of synchronized audio frames.
audio frame	A component of an audio stream that corresponds to a certain number of PCM audio samples.
AVC	Advanced Video Coding [H264].
AVC level	A set of performance constraints specified in Annex A.3 of [H264], such as maximum bit rate, maximum number of macroblocks, maximum decoding buffer size, etc.
AVC profile	A set of encoding tools and constraints defined in Annex A.2 of [H264].
box	As defined in [ISO], "object-oriented building block defined by a unique type identifier and length."
CBR	As defined in [H264], "Constant Bit Rate."
CFF	Common File Format. (See "Common File Format.")
CFF-TT	"Common File Format Timed Text" is the Subtitle format defined by this specification.
chunk	As defined in [ISO], "contiguous set of samples for one track."
coded video sequence (CVS)	As defined in [H264], "A sequence of access units that consists, in decoding order, of an IDR access unit followed by zero or more non-IDR access units including all subsequent access units up to but not including any subsequent IDR access unit."
Common File Format (CFF)	The standard DECE content delivery file format, encoded in one of the approved Media Profiles and packaged (encoded and encrypted) as defined by this specification.
container box	As defined in [ISO], "box whose sole purpose is to contain and group a set of related boxes."
core	In the case of DTS, a component of an audio frame conforming to [DTS].
counter block	The 16-byte block that is referred to as a <i>counter</i> in Section 6.5 of [CTR].
CPE	As defined in [AAC], an abbreviation for channel_pair_element().

DCC Footer	The collection of boxes defined by this specification that form the end of a DECE CFF Container (DCC), defined in Section 2.1.4.
DCC Header	The collection of boxes defined by this specification that form the beginning of a DECE CFF Container (DCC), defined in Section 2.1.2.
DCC Movie Fragment	The collection of boxes defined by this specification that form a <i>fragment</i> of a media track containing one type of media (i.e. audio, video, subtitles), defined by Section 2.1.3.
DECE	Digital Entertainment Content Ecosystem
DECE CFF Container (DCC)	An instance of Content published in the Common File Format.
descriptor	As defined in [MPEG4S], "data structure that is used to describe particular aspects of an elementary stream or a coded audio-visual object."
DRM	Digital Rights Management.
extension	In the case of DTS, a component of an audio frame that might or might not exist in sequence with other extension components or a core component.
file format	A definition of how data is codified for storage in a specific type of file.
fragment	A segment of a track representing a single, continuous portion of the total duration of content (i.e. video, audio, subtitles) stored within that track.
HD	High Definition; Picture resolution of one million or more pixels like HDTV.
HE AAC	MPEG-4 High Efficiency AAC profile, defined in [AAC].
hint track	As defined in [ISO], "special track which does not contain media data, but instead contains instructions for packaging one or more tracks into a streaming channel."
horizontal sub- sample factor	Sub-sample factor for the horizontal dimension. See 'sub-sample factor', below.
IMDCT	Inverse Modified Discrete Cosine Transform.
ISO	In this specification "ISO" is used to refer to the ISO Base Media File format defined in [ISO], such as in "ISO container" or "ISO media file". It is also the acronym for "International Organization for Standardization".
ISO Base Media File	File format defined by [ISO].

Kbps	1x10 ³ bits per second.
LFE	Low Frequency Effects.
late binding	The combination of separately stored audio, video, subtitles, metadata, or DRM licenses with a preexisting video file for playback as though the late bound content was incorporated in the preexisting video file.
luma	As defined in [H264], "An adjective specifying that a sample array or single sample is representing the monochrome signal related to the primary colours."
Mbps	1x10 ⁶ bits per second.
media format	A set of technologies with a specified range of configurations used to encode "media" such as audio, video, pictures, text, animation, etc. for audio-visual presentation.
Media Profile	Requirements and constraints such as resolution and subtitle format for content in the Common File Format.
MPEG	Moving Picture Experts Group.
MPEG-4 AAC	Advanced Audio Coding, MPEG-4 Profile, defined in [AAC].
PD	Portable Definition; intended for portable devices such as cell phones and portable media players.
presentation	As defined in [ISO], "one or more motion sequences, possibly combined with audio."
progressive download	The initiation and continuation of playback during a file copy or download, beginning once sufficient file data has been copied by the playback device.
PS	As defined in [AAC], "Parametric Stereo."
sample	As defined in [ISO], "all the data associated with a single timestamp." (Not to be confused with an element of video spatial sampling.)
sample aspect ratio, SAR	As defined in [H264], "the ratio between the intended horizontal distance between the columns and the intended vertical distance between the rows of the <i>luma</i> sample array in a frame. Sample aspect ratio is expressed as <i>h</i> : <i>v</i> , where <i>h</i> is horizontal width and <i>v</i> is vertical height (in arbitrary units of spatial distance)."
sample description	As defined in [ISO], "structure which defines and describes the format of some number of samples in a track."

SBR	As defined in [AAC], "Spectral Band Replication."
SCE	As defined in [AAC], an abbreviation for single_channel_element().
SD	Standard Definition; used on a wide range of devices including analog television
sub-sample factor	A value used to determine the constraints for choosing valid width and height field values for a video track, specified in Section 4.5.1.1.
sub-sampling	In video, the process of encoding picture data at a lower resolution than the original source picture, thus reducing the amount of information retained.
substream	In audio, a sequence of synchronized audio frames comprising only one of the logical components of the audio stream.
track	As defined in [ISO], "timed sequence of related samples (q.v.) in an ISO base media file."
track fragment	A combination of metadata and sample data that defines a single, continuous portion ("fragment") of the total duration of a given track.
VBR	As defined in [H264], "Variable Bit Rate."
vertical sub- sample factor	Sub-sample factor for the vertical dimension. See 'sub-sample factor', above.
XLL	A logical element within the DTS elementary stream containing compressed audio data that will decode into a bit-exact representation of the original signal.

1.7 Architecture (Informative)

The following subsections describe the components of a DECE CFF Container (DCC) and how they are combined or "layered" to make a complete file. The specification itself is organized in sections corresponding to layers, also incorporating normative references, which combine to form the complete specification.

1.7.1 Media Layers

This specification can be thought of as a collection of layers and components. This document and the normative references it contains are organized based on those layers.

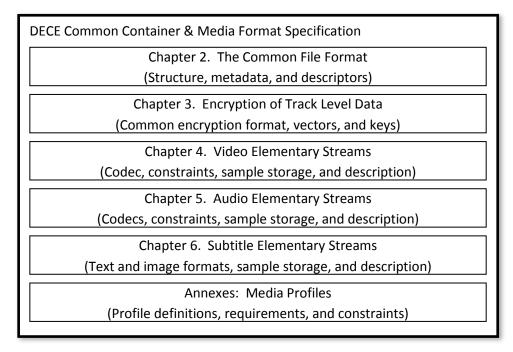


Figure 1-1 – Structure of the Common File Format & Media Formats Specification

1.7.2 Common File Format

Section 2 of this specification defines the *Common File Format* (CFF) derived from the ISO Base Media File Format and <code>\iso6'</code> brand specified in [ISO]. This section specifies restrictions and additions to the file format and clarifies how content streams and metadata are organized and stored.

The `iso6' brand of the ISO Base Media File Format consists of a specific collection of *boxes*, which are the logical containers defined in the ISO specification. Boxes contain *descriptors* that hold parameters derived from the contained content and its structure. One of the functions of this specification is to equate or map the parameters defined in elementary stream formats and other normative specifications to descriptors in ISO boxes, or to elementary stream samples that are logically contained in *media data boxes*.

Physically, the ISO Base Media File Format allows storage of elementary stream *access units* in any sequence and any grouping, intact or subdivided into packets, within or externally to the file. Access units defined in each elementary stream are mapped to logical *samples* in the ISO media file using references to byte positions inside the file where the access units are stored. The logical sample information allows access units to be decoded and presented synchronously on a timeline, regardless of storage, as long as the entire ISO media file and sample storage files are randomly accessible and there are no performance or memory constraints. In practice, additional physical storage constraints are usually required in order to ensure uninterrupted, synchronous playback.

To enable useful file delivery scenarios, such as *progressive download*, and to improve interoperability and minimize device requirements; the CFF places restrictions on the physical storage of elementary streams and their access units. Rather than employ an additional systems layer, the CFF stores a small number of

elementary stream access units with each *fragment* of the ISO *track* that references those access units as samples.

Because logical metadata and physical sample storage is grouped together in the CFF, each segment of an ISO track has the necessary metadata and sample data for decryption and decoding that is optimized for random access playback and progressive download.

1.7.3 Track Encryption and DRM support

DECE specifies a standard encryption scheme and key mapping that can be used with multiple DRM systems capable of providing the necessary key management and protection, content usage control, and device authentication and authorization. Standard encryption algorithms are specified for regular, opaque sample data, and for AVC video data with sub-sample level headers exposed to enable reformatting of video streams without decryption. The "Scheme" method specified [ISO] is required for all encrypted files. This method provides accessible key identification and mapping information that an authorized DRM system can use to create DRM-specific information, such as a license, that can be stored in a reserved area within the file, or delivered separately from the file.

1.7.3.1 DRM Signaling and License Embedding

Each DRM system that embeds DRM-specific information in the file does so by creating a DRM-specific box in the Movie Box (`moov'). This box can be used to store DRM-specific information, such as license acquisition objects, rights objects, licenses and other information. This information is used by the specific DRM system to enable content decryption and playback.

In order to preserve the relative locations of sample data within the file, the Movie Box contains a Free Space Box (`free') containing an initial amount of reserved space. As a DRM system adds, changes or removes information in the file, it inversely adjusts the size of the Free Space Box such that the combined size of the Free Space Box and all DRM-specific boxes remains unchanged. This avoids complex pointer remapping and accidental invalidation of other references within the file.

1.7.4 Video Elementary Streams

This specification supports the use of video elementary streams encoded according to the *AVC* codec specified in [H264] and stored in the Common File Format in accordance with [ISOAVC], with some additional requirements and constraints. The Media Profiles defined in the Annexes of this specification identify further constraints on parameters such as *AVC profile, AVC level*, and allowed picture formats and frame rates.

1.7.5 Audio Elementary Streams

A wide range of audio coding technologies are supported for inclusion in the Common File Format, including several based on *MPEG-4 AAC* as well as Dolby[™] and DTS[™] formats. Consistent with MPEG-4 architecture, AAC elementary streams specified in this format only include raw audio samples in the elementary bit-stream. These raw audio samples are mapped to access units at the elementary stream

level and samples at the container layer. Other syntax elements typically included for synchronization, packetization, decoding parameters, content format, etc. are mapped either to descriptors at the container layer, or are eliminated because the ISO container already provides comparable functions, such as sample identification and synchronization.

In the case of Dolby and DTS formats, complete elementary streams normally used by decoders are mapped to access units and stored as samples in the container. Some parameters already included in the bit-streams are duplicated at the container level in accordance with ISO media file requirements. During playback, the complete elementary stream, which is present in the stored samples, is sent to the decoder for presentation. The decoder uses the in-band decoding and stream structure parameters specified by each codec.

These codecs use a variety of different methods and structures to map and mix channels, as well as suband extension streams to scale from 2.0 channels to 7.1 channels and enable increasing levels of quality. Rather than trying to describe and enable all the decoding features of each stream using ISO tracks and sample group layers, the Common File Format identifies only the maximum capability of each stream at the container level (e.g. "7.1 channel lossless") and allows standard decoders for these codecs to decode using the in-band information (as is typically done in the installed base of these decoders).

1.7.6 Subtitle Elementary Streams

This specification supports the use of both image and text-based subtitles in the Common File Format using the SMPTE TT format defined in [SMPTE-TT]. An extension of the W3C Timed Text Markup Language, subtitles are stored as a series of SMPTE TT documents and, optionally, PNG images. A single DECE CFF Container can contain multiple subtitle tracks, which are composed of fragments, each containing a single sample that maps to a SMPTE TT document and any images it references. The subtitles themselves can be stored in character coding form (e.g. Unicode) or as sub-pictures, or both. Subtitle tracks can address purposes such as normal captions, subtitles for the deaf and hearing impaired, descriptive text, and commentaries, among others.

1.7.7 Media Profiles

The Common File Format defines all of the general requirements and constraints for a conformant file. In addition, the annexes of this document define specific Media Profiles. These profiles normatively define distinct subsets of the elementary stream formats that can be stored within a DECE CFF Container in order to ensure interoperability with certain classes of devices. These restrictions include mandatory and optional codecs, picture format restrictions, AVC Profile and AVC level restrictions, among others. Over time, additional Media Profiles might be added in order to support new features, formats and capabilities.

In general, each Media Profile defines the maximum set of tools and performance parameters content is permitted to use and still comply with the profile. However, compliant content can use less than the maximum limits, unless otherwise specified. This makes it possible for a device that decodes a higher Media Profile of content to also be able to decode files that conform to lower Media Profiles, though the reverse is not necessarily true.

Files compliant with the Media Profiles have minimum requirements, such as including required audio and video tracks using specified codecs, as well as required metadata to identify the content. The CFF is extensible so that additional tracks using other codecs, and additional metadata are allowed in conformant Media Profile files. Several optional audio elementary streams are defined in this specification to improve interoperability when these optional tracks are used. Compliant devices are expected to gracefully ignore metadata and format options they do not support.

2 The Common File Format

The Common File Format (CFF) is based on an enhancement of the ISO Base Media File Format defined by [ISO]. The principal enhancements to the ISO Base Media File Format are support for multiple DRM technologies in a single container file and separate storage of audio, video, and subtitle samples in track fragments to allow flexible delivery methods (including progressive download) and playback.

2.1 Common File Format

The Common File Format is a code point on the ISO Base Media File Format defined by [ISO]. The combination of this specification and [ISO] define the requirements of the Common File Format.

- The Common File Format SHALL be compatible with the `iso6' brand, as defined in [ISO].
- The media type of the Common File Format SHALL be "video/vnd.dece.mp4" and the file extension SHALL be ".uvu", as registered with [IANA].

This specification defines boxes, requirements and constraints that are in addition to those defined by [ISO]; included are constraints on the layout of certain information within the container in order to improve interoperability, random access playback and progressive download. The following boxes are extensions for the Common File Format:

- `ainf': Asset Information Box
- `avcn': AVC NAL Unit Storage Box
- `bloc': Base Location Box
- `stsd': Sample Description Box (extends ISO box)
- `sthd': Subtitle Media Header Box
- `senc': Sample Encryption Box
- `trik': Trick Play Box

Table 2-1 shows the box type, structure, nesting level and cross-references for the Common File Format. The nesting in Table 2 1 indicates containment, not necessarily order. Differences and extensions to the ISO Base Media File Format are highlighted. Unless otherwise prohibited in this specification, the DCC and any box within it can contain additional boxes to the extent permitted by [ISO].

NL 0	NL 1	NL 2	NL 3	NL 4	NL 5	Format Req.	Specification	Description
ftyp						1	Section 2.3.1	File Type and Compatibility
pdin						1	[ISO] 8.1.3	Progressive Download Information
bloc						1	Section 2.2.3	Base Location Box
moov						1	[ISO] 8.2.1	Container for functional metadata
	mvhd					1	[ISO] 8.2.2	Movie header
	ainf					1	Section 2.2.4	Asset Information Box (for profile, APID, etc.)
	meta					1	[ISO] 8.11.1	DECE Required Metadata
		hdlr				1	Section 2.3.3	Handler for common file metadata
		xml				1	Section 2.3.4.1	XML for required metadata
		iloc				1	[ISO] 8.11.3	Item Location (i.e. for XML references to mandatory images, etc.)
		idat				0/1	[ISO] 8.11.11	Container for Metadata image files
	trak					+	[ISO] 8.3.1	Container for each track
		tkhd				1	[ISO] 8.3.2	Track header
		edts				0/1	[ISO] 8.6.5	Edit Box
			elst			0/1	[ISO] 8.6.6	Edit List Box
		mdia				1	[ISO] 8.4	Track Media Information
			mdhd			1	Section 2.3.6	Media Header
			hdlr			1	Section 2.3.7	Declares the media handler type
			minf			1	[ISO] 8.4.4	Media Information container
				vmhd		0/1	Section 2.3.8	Video Media Header

Table 2-1 – Box structure of the Common File Format (CFF)

NL 0	NL 1	NL 2	NL 3	NL 4	NL 5	Format Req.	Specification	Description
				smhd		0/1	Section 2.3.9	Sound Media Header
				sthd		0/1	Section 2.2.10	Subtitle Media Header
				dinf		1	[ISO] 8.7.1	Data Information Box
					dref	1	Section 2.3.10	Data Reference Box, declares source of media data in track
				stbl		1	[ISO] 8.5	Sample Table Box, container for the time/space map
					stsd	1	Section 2.2.5	Sample Descriptions (See Table 2-2 for additional detail.)
					stts	1	Section 2.3.12	Decoding, Time to Sample
					stsc	1	Section 2.3.16	Sample-to-Chunk
					stsz / stz2	1	Section 2.3.13	Sample Size Box
					stco	1	Section 2.3.17	Chunk Offset
	mvex					1	[ISO] 8.8.1	Movie Extends Box
		mehd				1	[ISO] 8.8.2	Movie Extends Header
		trex				+ (1 per track)	[ISO] 8.8.3	Track Extends Defaults
	pssh					*	[CENC] 8.1	Protection System Specific Header Box
	free					1	[ISO] 8.1.2	Free Space Box reserved space for DRM information
moof						+	[ISO] 8.8.4	Movie Fragment
	mfhd					1	[ISO] 8.8.5	Movie Fragment Header
	traf					1	[ISO] 8.8.6	Track Fragment
		tfhd				1	[ISO] 8.8.7	Track Fragment Header
		tfdt				0/1	[ISO] 8.8.12	Track Fragment Base Media Decode Time

NL 0	NL 1	NL 2	NL 3	NL 4	NL 5	Format Req.	Specification	Description
		trik				1 for video 0 for others	Section 2.2.7	Trick Play Box
		trun				1	[ISO] 8.8.8	Track Fragment Run Box
		avcn				0/1 for video 0 for others	Section 2.2.2	AVC NAL Unit Storage Box
		senc				0/1	Section 2.2.6	Sample Encryption Box
		saio				1 if encrypted, 0 if unencrypted	[ISO] 8.7.13	Sample Auxiliary Information Offsets Box
		saiz				1 if encrypted, 0 if unencrypted	[ISO] 8.7.12	Sample Auxiliary Information Sizes Box
		sbgp				0/1	[ISO] 8.9.2	Sample to Group Box
		sgpd				0/1	[ISO] 8.9.3	Sample Group Description Box
mdat						+	Section 2.3.15	Media Data container for media samples
meta						0/1	[ISO] 8.11.1	DECE Optional Metadata
	hdlr					0/1	Section 2.3.3	Handler for common file metadata
	xml					0/1	Section 2.3.4.2	XML for optional metadata
	iloc					0/1	[ISO] 8.11.3	Item Location (i.e. for XML references to optional images, etc.)
	idat					0/1	[ISO] 8.11.11	Container for Metadata image files
mfra						1	[ISO] 8.8.9	Movie Fragment Random Access
	tfra					+ (one per track)	Section 2.3.18	Track Fragment Random Access
	mfro					1	[ISO] 8.8.11	Movie Fragment Random Access Offset

Format Req.: Number of boxes required to be present in the container, where '*' means "zero or more" and '+' means "one or more". A value of "0/1" indicates only that a box might or might not be present but does not stipulate the conditions of its appearance.

NL 5	NL 6	NL 7	NL 8	Format Req	Source	Description
stsd				1	Section 2.3.11	Sample Description Box
	sinf			*	ISO 8.12.1	Protection Scheme Information Box
		frma		1	ISO 8.12.2	Original Format Box
		schm		1	[ISO] 8.12.5	Scheme Type Box
		schi		1	[ISO] 8.12.6	Scheme Information Box
			tenc	1	[CENC] 8.2	Track Encryption Box

Table 2-2 - Additional 'stsd' Detail: Protected Sample Entry Box structure

2.1.1 DECE CFF Container Structure

For the purpose of this specification, the DECE CFF Container (DCC) structure defined by the Common File Format is divided into three sections: DCC Header, DCC Movie Fragments, and DCC Footer, as shown in Figure 2-1.

- A DECE CFF Container SHALL start with a DCC Header, as defined in Section 2.1.2.
- One or more DCC Movie Fragments, as defined in Section 2.1.3, SHALL follow the DCC Header. Other boxes MAY exist between the DCC Header and the first DCC Movie Fragment. Other boxes MAY exist between DCC Movie Fragments, as well.
- A DECE CFF Container SHALL end with a DCC Footer, as defined in Section 2.1.4. Other boxes MAY exist between the last DCC Movie Fragment and the DCC Footer.

DECE CFF Container (DCC)
DCC Header
DCC Movie Fragment - 1
DCC Movie Fragment - 2
: :
DCC Movie Fragment - n
DCC Footer

Figure 2-1 - Structure of a DECE CFF Container (DCC)

2.1.2 DCC Header

The DCC Header defines the set of boxes that appear at the beginning of a DECE CFF Container (DCC), as shown in Figure 2-2. These boxes are defined in compliance with [ISO] with the following additional constraints and requirements:

- The DCC Header SHALL start with a File Type Box (`ftyp'), as defined in Section 2.3.1.
- A Progressive Download Information Box ('pdin'), as defined in [ISO], SHALL immediately follow the File Type Box. This box contains buffer size and bit rate information that can assist progressive download and playback.
- A Base Location Box ('bloc'), as defined in Section 2.2.3, SHALL immediately follow the Progressive Download Information Box. This box contains the Base Location and Purchase Location strings necessary for license acquisition.
- The DCC Header SHALL include one Movie Box (`moov'). This Movie Box SHALL follow the Base Location Box. However, other boxes not specified here MAY exist between the Base Location Box and the Movie Box.
- The Movie Box SHALL contain a Movie Header Box ('mvhd'), as defined in Section 2.3.2.
- The Movie Box SHALL contain an Asset Information Box (`ainf'), as defined in Section 2.2.4. This `ainf' SHOULD immediately follow the Movie Header Box (`mvhd') in order to allow fast access to the Asset Information Box, which is critical for file identification.

- The Movie Box SHALL contain required metadata as specified in Section 2.1.2.1. This metadata provides content, file and track information necessary for file identification, track selection, and playback.
- The Movie Box SHALL contain media tracks as specified in Section 2.1.2.2, which defines the Track Box ('trak') requirements for the Common File Format.
- The Movie Box SHALL contain a Movie Extends Box (`mvex'), as defined in Section 8.8.1 of [ISO], to indicate that the container utilizes Movie Fragment Boxes.
- The Movie Box ('moov') MAY contain one or more Protection System Specific Header Boxes ('pssh'), as specified in [CENC] Section 8.1.
- A Free Space Box (`free') SHALL be the last box in the Movie Box (`moov') to provide reserved space for adding DRM-specific information.
- The Movie Extends Box ('mvex') SHALL contain a Movie Extends Header Box ('mehd'), as defined in Section 8.8.2 of [ISO], to provide the overall duration of a fragmented movie.

DCC Header
<pre>File Type Box(`ftyp')</pre>
Progressive Download Information Box (`pdin')
Base Location Box ('bloc')
Movie Box ('moov')
Movie Header Box (`mvhd')
Asset Information Box (`ainf')
Metadata Box (`meta') for DECE required metadata
Track Box('trak')-1
<pre>Track Box('trak')-n</pre>
Movie Extends Box ('mvex')
Movie Extends Header Box ('mehd')
Protection System Specific Box (`pssh') for DRM-specific Information (multiple)
<pre>Free Space Box(`free')</pre>
Mandatory Box

Figure 2-2 - Structure of a DCC Header

2.1.2.1 Required Metadata

The required metadata provides movie and track information, such as title, publisher, run length, release date, track types, language support, etc. The required metadata is stored according to the following definition:

- A Meta Box ('meta'), as defined in Section 8.11.1 of [ISO] SHALL exist in the Movie Box. This Meta Box SHOULD precede any Track Boxes to enable faster access to the metadata it contains.
- The Meta Box SHALL contain a Handler Reference Box ('hdlr') for Common File Metadata, as defined in Section 2.3.3.
- The Meta Box SHALL contain an XML Box ('xml') for Required Metadata, as defined in Section 2.3.4.1.

- The Meta Box (`meta') SHALL contain an Item Location Box (`iloc') to enable XML references to images and any other binary data contained in the file, as defined in [ISO] 8.11.3.
- Images and any other binary data that are referenced by an XML document in the XML Box (`xml') for Required Metadata SHALL be stored in one `idat' box which SHOULD follow all of the boxes the `meta' box contains. Each item SHALL have a corresponding entry in the `iloc' box described above, the `iloc'construction_method field SHALL be set to '1' and the `iloc' extent_offset field SHALL be relative to the first byte of data[] in the `idat' box containing images and any other binary data that can be referenced by an XML document in the `xml' box (note: the extent_offset field in this case uses a different relative offset approach from other offset fields in other boxes).

2.1.2.2 Media Tracks

Each track of media content (i.e. audio, video, subtitles, etc.) is described by a Track Box (`trak') in accordance with [ISO], with the addition of the following constraints:

- Each Track Box SHALL contain a Track Header Box (`tkhd'), as defined in Section 2.3.5.
- Each Track Box MAY contain an Edit Box ('edts') as described in Section 2.4.
- The Edit Box in the Track Box MAY contain an Edit List Box ('elst') as described in Section 2.4.
 - If `elst' is included, entry_count SHALL be 1, and the entry SHALL have fields set to the values described in Section 2.4.
- The Media Box ('mdia') in a 'trak' SHALL contain a Media Header Box ('mdhd'), as defined in Section 2.3.6.
- The Media Box in a `trak' SHALL contain a Handler Reference Box (`hdlr'), as defined in Section 2.3.7.
- The Media Information Box SHALL contain a header box corresponding to the track's media type, as follows:
 - Video tracks: Video Media Header Box ('vmhd'), as defined in Section 2.3.8.
 - > Audio tracks: Sound Media Header Box ('smhd'), as defined in Section 2.3.9.
 - Subtitle tracks: Subtitle Media Header Box (`sthd'), as defined in Section 2.2.10.
- The Data Information Box in the Media Information Box SHALL contain a Data Reference Box ('dref'), as defined in Section 2.3.10.
- The Sample Table Box ('stbl') in the Media Information Box SHALL contain a Sample Description Box ('stsd'), as defined in Section 2.3.11.
- For encrypted tracks, the Sample Description Box SHALL contain at least one Protection Scheme Information Box (`sinf'), as defined in Section 2.3.14, to identify the encryption transform applied

and its parameters, as well as to document the original (unencrypted) format of the media. Note: `sinf' is contained in a Sample Entry with a codingname of `enca' or `encv' which is contained within the 'stsd'.

- The Sample Table Box SHALL contain a Decoding Time to Sample Box (`stts'), as defined in Section 2.3.12.
- The Sample Table Box SHALL contain a Sample to Chunk Box ('stsc'), as specified in Section 2.3.16, and a Chunk Offset Box ('stco'), as defined in Section 2.3.17, indicating that chunks are not used.
- Additional constraints for tracks are defined corresponding to the track's media type, as follows:
 - > Video tracks: See Section 4.2 Data Structure for AVC video track.
 - > Audio tracks: See Section 5.2 Data Structure for Audio Track.
 - Subtitle tracks: See Section 6.7 Data Structure for CFF-TT Track.

2.1.3 DCC Movie Fragment

A DCC Movie Fragment contains the metadata and media samples for a limited, but continuous sequence of homogenous content, such as audio, video or subtitles, belonging to a single track, as shown in Figure 2-3. Multiple DCC Movie Fragments containing different media types with parallel decode times are placed in close proximity to one another in the Common File Format in order to facilitate synchronous playback, and are defined as follows:

- The DCC Movie Fragment structure SHALL consist of two top-level boxes: a Movie Fragment Box ('moof'), as defined by Section 8.8.4 of [ISO], for metadata, and a Media Data Box ('mdat'), as defined in Section 2.3.15 of this specification, for media samples (see Figure 2-3). In each DCC Movie Fragment, the media samples SHALL be addressed using byte offsets relative to the first byte of the 'moof' box, by setting the 'base-data-offset-present' flag to false. Absolute byte-offsets or external data references SHALL NOT be used to reference media samples by a 'moof'. Note: This is equivalent to the semantics of the flag, 'default-base-is-moof', set to true.
- The Movie Fragment Box SHALL contain a single Track Fragment Box (`traf') defined in Section 8.8.6 of [ISO].
- The Track Fragment Box MAY contain a Track Fragment Base Media Decode Time Box (`tfdt'), as defined in [ISO] 8.8.12, to provide decode start time of the fragment.
- For AVC video tracks, the Track Fragment Box SHALL contain a Trick Play Box ('trik'), as defined in Section 2.2.7, in order to facilitate random access and trick play modes (i.e. fast forward and rewind).
- The Track Fragment Box SHALL contain exactly one Track Fragment Run Box ('trun'), as defined in Section 8.8.8 of [ISO], which SHALL have version=1.

- For AVC video tracks, the Track Fragment Box MAY contain an AVC NAL Unit Storage Box (`avcn'), as defined in Section 2.2.2. If an AVC NAL Unit Storage Box is present in any AVC video track fragment in the DECE CFF Container, one SHALL be present in all AVC video track fragments in that file.
- For encrypted track fragments, the Track Fragment Box SHALL contain a Sample Auxiliary Information Offsets Box (`saio'), as defined in [ISO] 8.7.13 to provide sample-specific encryption data. The size of the sample auxiliary data SHALL be specified in a Sample Auxiliary Information Sizes Box (`saiz'), as defined in [ISO] 8.7.12. In addition, the Track Fragment Box SHALL contain a Sample Encryption Box (`senc'), as specified in Section 2.2.6. The offset field of the Sample Auxiliary Offsets Box SHALL point to the first byte of the first initialization vector in the Sample Encryption Box. Note that sample encryption information, such as initialization vectors, referenced by the Sample Auxiliary Information Offsets Box (`saio') takes precedence over sample encryption information stored in the Sample Encryption Box (`senc') this specification defines storage in a Sample Encryption Box (`senc') in each movie fragment, but operations such as defragmentation that can occur in players or other systems rely on Sample Auxiliary Information Offsets Box (`saio') offset pointers that can refer to any storage location.
- The Media Data Box in the DCC Movie Fragment SHALL contain all of the media samples (i.e. audio, video or subtitles) referred to by the Track Fragment Box that falls within the same DCC Movie Fragment.
- Each DCC Movie Fragment of an AVC video track SHALL contain only complete coded video sequences.
- To ensure DCC Movie Fragments containing different media types with parallel decode times are placed in close proximity to one another in a DCC, DCC Movie Fragments SHALL be ordered in sequence based on the decode time of the first sample in each DCC Movie Fragment (i.e. the movie fragment start time). When DCC Movie Fragments share the same start times, smaller size fragments SHOULD be stored first.

Note: In the case of subtitle tracks, the movie fragment start time might not equal the actual time of the first appearance of text or images in the SMPTE-TT document stored in the first and only sample in DCC Movie Fragment.

- Additional constraints for tracks are defined corresponding to the track's media type, as follows:
 - > Video tracks: See Section 4.2 Data Structure for AVC video track.
 - > Audio tracks: See Section 5.2 Data Structure for Audio Track.
 - Subtitle tracks: See Section 6.7 Data Structure for CFF-TT Track.

DCC Movie Fragment
Movie Fragment Box (`moof')
Movie Fragment Header Box (`mfhd ')
Track Fragment Box ('traf')
Track Fragment Header Box ('tfhd')
Track Fragment Base Media Decode Time Box (`tfdt')
Trick Play Box (`trik') – present for video tracks only
Track Fragment Run Box ('trun')
AVC NAL Unit Storage Box (`avcn') – not present for non-video tracks
Sample Encryption Box ('senc')
Sample Auxiliary Information Offsets Box (`saio')
Sample Auxiliary Information Sizes Box (`saiz')
Sample to Group Box ('sbgp')
Sample Group Description Box (`sgpd')
Movie Data Box ('mdat')
Movie fragment samples (all of one type)
Mandatory Box

Figure 2-3 - DCC Movie Fragment Structure

2.1.4 DCC Footer

The DCC Footer contains optional descriptive metadata and information for supporting random access into the audio-visual contents of the file, as shown in Figure 2-4.

- The DCC Footer MAY contain a Meta Box (`meta'), as defined in Section 8.11.1 of [ISO].
- If present, the Meta Box SHALL contain a Handler Reference Box ('hdlr') for Common File Metadata, as defined in Section 2.3.3.
- If present, the Handler Reference Box for Common File Metadata SHALL be followed by an XML Box ('xml ') for Optional Metadata, as defined in Section 2.3.4.2.

- The Meta Box MAY contain an Item Location Box (`iloc') to enable XML references to images and any other binary data contained in the file, as defined in [ISO] 8.11.3. If any such reference exists, then the Item Location Box SHALL exist.
- Images and any other binary data referred to by the contents of the XML Box for Optional Metadata SHALL be stored in one 'idat' Box which SHOULD follow all of the boxes the Meta Box contains. Each item SHALL have a corresponding entry in the 'iloc' described above and the 'iloc' construction_method field SHALL be set to '1'.
- The last file-level box in the DCC Footer SHALL be a Movie Fragment Random Access Box ('mfra'), as defined in Section 8.8.9 of [ISO].
- The Movie Fragment Random Access Box ('mfra') SHALL contain one Track Fragment Random Access Box ('tfra'), as defined in Section 2.3.18, for each track in the file.
- The last box contained within the Movie Fragment Random Access Box SHALL be a Movie Fragment Random Access Offset Box ('mfro'), as defined in Section 8.8.11 of [ISO].

DCC Footer
Meta Box (`meta') for DECE Optional Metadata
Handler Reference Box ('hdlr') for Common File Metadata
XML Box (`xml') for Optional Metadata
Item Location Box ('iloc') for XML references to images and other data
Item Data Box (<code>`idat'</code>) for storage of referenced images and other data
Movie Fragment Random Access Box ('mfra')
Track Fragment Random Access Box ('tfra') - 1
Track Fragment Random Access Box ('tfra') - n
Movie Fragment Random Access Offset Box (`mfro')
Mandatory Box Optional Box

Figure 2-4 – Structure of a DCC Footer

2.2 Extensions to ISO Base Media File Format

2.2.1 Standards and Conventions

2.2.1.1 Extension Box Registration

The extension boxes defined in Section 2.2 are not part of the original [ISO] specification but have been registered with [MP4RA].

2.2.1.2 Notation

To be consistent with [ISO], this section uses a class-based notation with inheritance. The classes are consistently represented as structures in the file as follows: The fields of a class appear in the file structure in the same order they are specified, and all fields in a parent class appear before fields for derived classes.

For example, an object specified as:

```
aligned(8) class Parent (
     unsigned int(32) p1_value, ..., unsigned int(32) pN_value)
{
   unsigned int(32) p1 = p1_value;
   . . .
  unsigned int(32) pN = pN_value;
}
aligned(8) class Child (
     unsigned int(32) p1_value, ..., unsigned int(32) pN_value,
     unsigned int(32) c1 value, ..., unsigned int(32) cN value)
   extends Parent (p1_value, ..., pN_value)
{
   unsigned int(32) c1 = c1_value;
   . . .
   unsigned int(32) cN = cN_value;
}
```

Maps to:

```
aligned(8) struct
{
    unsigned int(32) p1 = p1_value;
    ...
    unsigned int(32) pN = pN_value;
    unsigned int(32) c1 = c1_value;
    ...
    unsigned int(32) cN = cN_value;
}
```

This section uses string syntax elements. These fields SHALL be encoded as a string of UTF-8 bytes as defined in [UNICODE], followed by a single null byte (0x00). When an empty string value is provided, the field SHALL be encoded as a single null byte (0x00)."

When a box contains other boxes as children, child boxes always appear after any explicitly specified fields, and can appear in any order (i.e. sibling boxes can always be re-ordered without breaking compliance to the specification).

2.2.2 AVC NAL Unit Storage Box ('avcn')

Box Type	`avcn'
Container	<pre>Track Fragment Box (`traf')</pre>
Mandatory	No
Quantity	Zero, or one in every AVC track fragment in a file

An AVC NAL Unit Storage Box SHALL contain an AVCDecoderConfigurationRecord, as defined in section 5.2.4.1 of [ISOAVC].

2.2.2.1 Syntax

```
aligned(8) class AVCNALBox
  extends Box('avcn')
{
   AVCDecoderConfigurationRecord() AVCConfig;
}
```

2.2.2.2 Semantics

• AVCConfig - SHALL contain sufficient sequenceParameterSetNALUnit and pictureParameterSetNALUnit entries to describe the configurations of all samples referenced by the current track fragment.

Note: AVCDecoderConfigurationRecord contains a table of each unique Sequence Parameter Set NAL unit and Picture Parameter Set NAL unit referenced by AVC Slice NAL Units contained in samples in this track fragment. As defined in [ISOAVC] Section 5.2.4.1.2 semantics:

- sequenceParameterSetNALUnit contains a SPS NAL Unit, as specified in [H264]. SPSs shall occur in order of ascending parameter set identifier with gaps being allowed.
- pictureParameterSetNALUnit contains a PPS NAL Unit, as specified in [H264]. PPSs shall occur in order of ascending parameter set identifier with gaps being allowed.

2.2.3 Base Location Box ('bloc')

Box Type	`bloc′	
Container	File	
Mandatory	Yes	
Quantity	One	

The Base Location Box is a fixed-size box that contains critical information necessary for purchasing and fulfilling licenses for the contents of the CFF. The values found in this box are used to determine the location of the license server and retailer for fulfilling licenses, as defined in Sections 8.3.2 and 8.3.3 of [DSystem].

2.2.3.1 Syntax

```
aligned(8) class BaseLocationBox
  extends FullBox('bloc', version=0, flags=0)
{
    byte[256] baseLocation;
    byte[256] basePurlLocation; // optional
    byte[512] reserved = 0;
}
```

2.2.3.2 Semantics

- baseLocation SHALL contain the Base Location defined in Section 8.3.2 of [DSystem], followed by null bytes (0x00) to a length of 256 bytes.
- basePurlLocation optionally defines the Base Purl Location as specified in Section 8.3.3 of [DSystem], followed by null bytes (0x00) to a length of 256 bytes. If no Base Purl Location is defined, this field SHALL be filled with null bytes (0x00).
- Reserved Reserve space for future use. Implementations conformant with this specification SHALL ignore this field.

2.2.4 Asset Information Box ('ainf')

Box Type`ainf'ContainerMovie Box(`moov')MandatoryYesQuantityOne

The Asset Information Box contains required file metadata necessary to identify, license and play the content within the DECE ecosystem.

2.2.4.1 Syntax

```
aligned(8) class AssetInformationBox
   extends FullBox('ainf', version=0, flags)
{
    int(32) profile_version;
    string APID;
    Box other_boxes[]; // optional
}
```

2.2.4.2 Semantics

• flags – 24-bit integer defined as follows:

hidden: when set indicates that file should not be visible to the user. Flag value is 0x000001.

• profile_version – indicates the Media Profile to which this container file conforms. The most significant 8 bits designate the profile (PD, SD, HD, etc) as defined in the Annexes of this specification.

The least significant 24 bits SHALL be set to the [UNICODE] UTF-8 representation of this DMedia Specification as defined in Annex E, DMEDIA_VERSION_NOPOINTS.

- APID indicates the Asset Physical Identifier (APID) of this container file, as defined in Section 5.5.1 "Asset Identifiers" of [DSystem].
- other_boxes Available for private and future use.

2.2.5 Sample Description Box ('stsd')

Box Type	`stsd′
Container	Sample Table Box (`stbl ')
Mandatory	Yes
Quantity	Exactly one

The Sample Description Box defined below extends the definition in Section 8.5.2 of [ISO] with additional support for the handler_type value of `subt', which corresponds to the SubtitleSampleEntry() defined here.

2.2.5.1 Syntax

```
class SubtitleSampleEntry()
   extends SampleEntry(codingname)
{
   string namespace;
   string schema_location;
                            // optional
   string image_mime_type;
                             // required if Subtitle images present
   BitRateBox();
                             // optional (defined in [ISO] 8.5.2)
}
aligned(8) class SampleDescriptionBox(unsigned int(32) handler_type)
   extends FullBox('stsd', version=0, flags=0)
{
   int i;
   unsigned int(32) entry_count;
```

```
for (i = 1; i <= entry_count; i++) {</pre>
   switch (handler type) {
      case `soun': // for audio tracks
         AudioSampleEntry();
         break;
      case `vide': // for video tracks
         VisualSampleEntry();
         break;
      case `hint': // for hint tracks
         HintSampleEntry();
         break;
      case `meta': // for metadata tracks
         MetadataSampleEntry();
         break;
      case `subt': // for subtitle tracks
         SubtitleSampleEntry();
         break;
   }
}
```

2.2.5.2 Semantics

}

All of the semantics of version zero (0) of this box, as defined in [ISO], apply with the following additional semantics specifically for SubtitleSampleEntry():

- namespace namespace is a null-terminated field consisting of a space (U+0020) separated list, in [UNICODE] UTF-8 characters, of one or more XML namespaces to which the subtitle documents conform. This is needed for identifying the type of subtitle document.
- schema_location schema_location is a null-terminated field consisting of a space (U+0020) separated list, in [UNICODE] UTF-8 characters, of zero or more URL's for XML schema(s) to which the subtitle document conforms. If there is one namespace and one schema, then this field SHALL be the

URL of the one schema. If there is more than one namespace, then the syntax of this field SHALL adhere to that for xsi:schemaLocation attribute as defined by [XML].

image_mime_type - image_mime_type is a null-terminated field in [UNICODE] UTF-8 characters that describes the media type of any images present in subtitle samples. An empty string SHALL be provided when images are not present in the subtitle sample. This field SHALL be defined if Subtitle images are present in the subtitle sample. All samples in a subtitle track SHALL have the same image_mime_type value. An example value for this field is "image/png".

2.2.6 Sample Encryption Box ('senc')

Box Type	`senc'
Container	<pre>Track Fragment Box(`traf')</pre>
Mandatory	No (Yes, if track fragment is encrypted)
Quantity	Zero or one

The Sample Encryption Box contains the sample specific encryption data, including the initialization vectors needed for decryption and, optionally, alternative decryption parameters. It is used when the sample data in the fragment might be encrypted.

2.2.6.1 Syntax

```
aligned(8) class SampleEncryptionBox
   extends FullBox('senc', version=0, flags=0)
{
   unsigned int(32) sample_count;
   {
     unsigned int(IV_size*8) InitializationVector;
      if (flags & 0x000002)
      {
         unsigned int(16) subsample count;
         {
            unsigned int(16) BytesOfClearData;
            unsigned int(32) BytesOfEncryptedData;
         { [ subsample_count ]
      }
   }[ sample_count ]
}
```

2.2.6.2 Semantics

- flags is inherited from the FullBox structure. The SampleEncryptionBox currently supports the following bit values:
 - 0x2 UseSubSampleEncryption
 - If the UseSubSampleEncryption flag is set, then the track fragment that contains this Sample Encryption Box SHALL use the sub-sample encryption as described in Section 3.2. When this flag is set, sub-sample mapping data follows each InitilizationVector. The sub-sample mapping data consists of the number of sub-samples for each sample, followed by an array of values describing the number of bytes of clear data and the number of bytes of encrypted data for each sub-sample.
- sample_count is the number of encrypted samples in this track fragment. This value SHALL be either
 zero (0) or the total number of samples in the track fragment.

- InitializationVector SHALL conform to the definition specified in [CENC] Section 9.2. Only one IV_size SHALL be used within a file, or zero when a sample is unencrypted. Selection of InitializationVector values SHOULD follow the recommendations of [CENC] Section 9.3.
 - See Section 3.2 for further details on how encryption is applied.
- subsample_count SHALL conform to the definition specified in [CENC] Section 9.2.
- BytesOfClearData SHALL conform to the definition specified in [CENC] Section 9.2.
- BytesOfEncryptedData SHALL conform to the definition specified in [CENC] Section 9.2.

2.2.6.3 CFF Constraints on Sample Encryption Box

The Common File Format defines the following additional requirements:

• The Common File Format SHALL be limited to one encryption key and KID per track.

Note: Additional constraints on the number and selection of encryption keys can be specified by each Media Profile definition (see Annexes).

2.2.7 Trick Play Box ('trik')

Box Type	`trik'
Container	<pre>Track Fragment Box (`traf')</pre>
Mandatory	Yes for video / No otherwise
Quantity	Zero or one

This box answers three questions about AVC sample dependency:

- 1. Is this sample independently decodable (i.e. does this sample NOT depend on others)?
- 2. Can normal-speed playback be started from this sample with full reconstruction of all subsequent pictures in output order?
- 3. Can this sample be discarded without interfering with the decoding of a known set of other samples?

When performing random access (i.e. starting normal playback at a location within the track), beginning decoding at samples of picture type 1 and 2 ensures that all subsequent pictures in output order will be fully reconstructable.

Note: Pictures of type 3 (unconstrained I-picture) can be followed in output order by samples that reference pictures prior to the entry point in decoding order, preventing those pictures following the I-picture from being fully reconstructed if decoding begins at the unconstrained I-picture.

When performing "trick" mode playback, such as fast forward or reverse, it is possible to use the dependency level information to locate independently decodable samples (i.e. I-pictures), as well as pictures that can be discarded without interfering with the decoding of subsets of pictures with lower dependency_level values.

The Trick Play Box ('trik') SHALL be present in the Track Fragment Box ('traf') for all video track fragments in fragmented movie files.

As this box appears in a Track Fragment Box, sample_count SHALL be taken from the sample_count in the corresponding Track Fragment Run Box ('trun').

All independently decodable samples in the video track fragment (i.e. I-frames) SHALL have a correct pic_type value set (value 1, 2 or 3); and all other samples SHOULD have the correct pic_type and dependency_level set for all pictures contained in the video track fragment.

2.2.7.1 Syntax

```
aligned(8) class TrickPlayBox
  extends FullBox(`trik', version=0, flags=0)
{
  for (i=0; I < sample_count; i++) {
    unsigned int(2) pic_type;
    unsigned int(6) dependency_level;
  }
}</pre>
```

2.2.7.2 Semantics

- pic_type takes one of the following values:
 - 0 The type of this sample is unknown.
 - 1 This sample is an IDR picture.
 - 2 This sample is a Random Access (RA) I-picture, as defined below.
 - 3 This sample is an unconstrained I-picture.
- dependency_level indicates the level of dependency of this sample, as follows:
 - 0x00 The dependency level of this sample is unknown.
 - 0x01 to 0x3E This sample does not depend on samples with a greater dependency_level values than this one.
 - 0x3F Reserved.

2.2.7.2.1 Random Access (RA) I-Picture

A Random Access (RA) I-picture is defined in this specification as an I-picture that is followed in output order by pictures that do not reference pictures that precede the RA I-picture in decoding order, as shown in Figure 2-5.

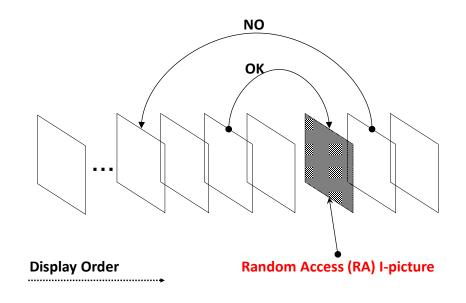


Figure 2-5 - Example of a Random Access (RA) I picture

2.2.8 Clear Samples within an Encrypted Track

"Encrypted tracks" MAY contain unencrypted samples. An "Encrypted track" is a track whose Sample Entry has the codingname of either 'encv' or 'enca' and has Track Encryption Box ('tenc') with IsEncrypted value of 0x1.

If samples in a DCC Movie Fragment for an "encrypted track" are not encrypted, the Track Fragment Box ('traf') of the Movie Fragment Box ('moof') in that DCC Movie Fragment SHALL contain a Sample to Group Box ('sbgp') and a Sample Group Description Box ('sgpd'). The entry in the Sample to Group Box ('sbgp') describing the unencrypted samples SHALL have a group_description_index that points to a CencSampleEncryptionInformationVideoGroupEntry Or

CencSampleEncryptionInformationAudioGroupEntry structure that has an IsEncrypted of '0x0' (Not encrypted) and a KID of zero (16 bytes of zero). The

CencSampleEncryptionInformationVideoGroupEntry Or

CencSampleEncryptionInformationAudioGroupEntry referenced by the Sample to Group Box ('sbgp') in a Track Fragment Box ('traf') SHALL be present at the referenced group description index location in the Sample Group Description Box ('sgpd') in the same Track Fragment Box ('traf').

Note: The group description indexes start at 0x10001 as specified in [ISO] AMD3.

Track fragments SHALL NOT have a mix of encrypted and unencrypted samples. For clarity, this does not constrain subsample encryption as defined in [CENC] Section 9.6.2 for AVC video tracks. If a track fragment is not encrypted, then the Sample Encryption Box (`senc'), Sample Auxiliary Information Offsets Box (`saio'), and Sample Auxiliary Information Sizes Box (`saiz') SHALL be omitted.

Note: Using sample groups with a group type of `seig' is discouraged to improve efficiency except for marking samples with an IsEncrypted of '0x0' (Not encrypted).

2.2.9 Storing Sample Auxiliary Information in a Sample Encryption Box

The sample auxiliary information referred to by the offset field in the Sample Auxiliary Information Offsets Box (`saio') SHALL be stored in a Sample Encryption Box (`senc'). The CencSampleAuxiliaryDataFormat structure has the same format as the data in the Sample Encryption Box, by design.

To set up this reference, the entry_count field in the Sample Auxiliary Information Offsets Box (`saio') will be 1 as the data in the Sample Encryption Box (`senc') is contiguous for all of the samples in the movie fragment. Further, the offset field of the entry in the Sample Auxiliary Information Offsets Box is calculated as the difference between the first byte of the containing Movie Fragment Box (`moof') and the first byte of the first InitializationVector in the Sample Encryption Box (assuming movie fragment relative addressing where no base data offset is provided in the track fragment header).

When using the Sample Auxiliary Information Sizes Box (`saiz') in a Track Fragment Box (`traf') to refer to a Sample Encryption Box (`senc'), the sample_count field SHALL match the sample_count in the Sample Encryption Box. The default_sample_info_size SHALL be zero (0) if the size of the persample information is not the same for all of the samples in the Sample Encryption Box.

2.2.10Subtitle Media Header Box ('sthd')

The Subtitle Media Header Box ('sthd') is defined in this specification to correspond to the subtitle media handler type, 'subt'. It SHALL be required in the Media Information Box ('minf') of a subtitle track.

2.2.10.1 Syntax

```
aligned(8) class SubtitleMediaHeaderBox
  extends FullBox (`sthd', version = 0, flags = 0)
{
}
```

2.2.10.2 Semantics

- version an integer that specifies the version of this box.
- flags a 24-bit integer with flags (currently all zero).

2.3 Constraints on ISO Base Media File Format Boxes

2.3.1 File Type Box (`ftyp')

Files conforming to the Common File Format SHALL include a File Type Box (`ftyp') as specified by Section 4.3 of [ISO] with the following constraints:

- major_brand SHALL be set to the [UNICODE] UTF-8 representation of the characters "ccff" (Common Container File Format). Note: this results in the major_brand field containing an encoding of a big endian 32-bit integer with the value 0x636366666.
- minor_version SHALL be set to 0x00000000.
- compatible_brands MAY include additional brands that the file conforms to, encoded using [UNICODE] UTF-8, such as the characters "iso6" (which results in an encoding of a big endian 32-bit integer with the value 0x69736f36).

2.3.2 Movie Header Box (`mvhd')

The Movie Header Box in a DECE CFF Container SHALL conform to Section 8.2.2 of [ISO] with the following additional constraints:

- The value of the duration field SHALL be set to a value of zero.
- The following fields SHALL be set to their default values as defined in [ISO]:
 - rate, volume and matrix.

2.3.3 Handler Reference Box ('hdlr') for Common File Metadata

The Handler Reference Box ('hdlr') for Common File Metadata SHALL conform to Section 8.4.3 of [ISO] with the following additional constraints:

- The value of the handler_type field SHALL be `cfmd', indicating the Common File Metadata handler for parsing required and optional metadata defined in Section 4 of [DMeta].
- For DECE Required Metadata, the value of the name field SHOULD be "Required Metadata".
- For DECE Optional Metadata, the value of the name field SHOULD be "Optional Metadata".

2.3.4 XML Box ('xml ') for Common File Metadata

Two types of XML Boxes are defined in this specification. One contains required metadata, and the other contains optional metadata. Other types of XML Boxes not defined here MAY exist within a DECE CFF Container.

2.3.4.1 XML Box ('xml ') for Required Metadata

The XML Box for Required Metadata SHALL conform to Section 8.11.2 of [ISO] with the following additional constraints:

• The xml field SHALL contain a well-formed XML document with contents that conform to Section 4.1 of [DMeta].

2.3.4.2 XML Box ('xml ') for Optional Metadata

The XML Box for Optional Metadata SHALL conform to Section 8.11.2 of [ISO] with the following additional constraints:

• The xml field SHALL contain a well-formed XML document with contents that conform to Section 4.2 of [DMeta].

2.3.5 Track Header Box ('tkhd')

Track Header Boxes in a DECE CFF Container SHALL conform to Section 8.3.1 of [ISO] with the following additional constraints:

- The value of the duration field SHALL be set to a value of zero.
- The following fields SHALL be set to their default values as defined in [ISO]:
 - volume, matrix, Track_enabled, Track_in_movie and Track_in_preview.
- The following field SHALL be set to its default value as defined in [ISO], unless specified otherwise in this specification:
 - > layer

Note: Section 6.7.1.1 specifies the layer field value for subtitle tracks.

- The width and height fields for a non-visual track (i.e. audio) SHALL be 0.
- The width and height fields for a visual track SHALL specify the track's visual presentation size as fixed-point 16.16 values expressed in square pixels after decoder cropping parameters have been applied, without cropping of video samples in "overscan" regions of the image and after scaling has been applied to compensate for differences in video sample sizes and shapes; e.g. NTSC and PAL non-square video samples, and sub-sampling of horizontal or vertical dimensions. Track video data is normalized to these dimensions (logically) before any transformation or displacement caused by a composition system or adaptation to a particular physical display system. Track and movie matrices, if used, also operate in this uniformly scaled space.

- For video tracks, the following additional constraints apply:
 - The width and height fields of the Track Header Box SHALL correspond as closely as possible to the active picture area of the video content. (See Section 4.5 for additional details regarding how these values are used.)
 - One of either the width or the height fields of the Track Header Box SHALL be set to the corresponding dimension of the selected Frame size of one of the picture formats allowed for the applicable Media Profile (see the "Frame size" column in Table A-1, Table A-2, Table B-1, Table B-2, Table C-1 and Table C-2). The other field SHALL be set to a value equal to or less than the corresponding dimension of the Frame size of the same picture format.

2.3.6 Media Header Box (`mdhd')

Media Header Boxes in a DECE CFF Container SHALL conform to Section 8.4.2 of [ISO] with the following additional constraints:

- The value of the duration field SHALL be set to a value of zero.
- The language field SHOULD represent the original release language of the content. Note: Required Metadata (as defined in Section 2.1.2.1) provides normative language definitions for CFF.

2.3.7 Handler Reference Box ('hdlr') for Media

Handler References Boxes in a DECE CFF Container SHALL conform to Section 8.4.3 of [ISO] with the following additional constraints:

• For subtitle tracks, the value of the handler_type field SHALL be `subt'.

2.3.8 Video Media Header ('vmhd')

Video Media Header Boxes in a DECE CFF Container SHALL conform to Section 8.4.5.2 of [ISO] with the following additional constraints:

- The following fields SHALL be set to their default values as defined in [ISO]:
 - version, graphicsmode, and opcolor.

2.3.9 Sound Media Header ('smhd')

Sound Media Header Boxes in a DECE CFF Container SHALL conform to Section 8.4.5.3 of [ISO] with the following additional constraints:

- The following fields SHALL be set to their default values as defined in [ISO]:
 - version and balance.

2.3.10Data Reference Box ('dref')

Data Reference Boxes in a DECE CFF Container SHALL conform to Section 8.7.2 of [ISO] with the following additional constraints:

• The Data Reference Box SHALL contain a single entry with the self-contained flag set to 1.

2.3.11Sample Description Box ('stsd')

Sample Description Boxes in a DECE CFF Container SHALL conform to version 0 as defined in Section 8.5.2 of [ISO], with the extension definition in Section 2.2.5 of this specification and the following additional constraints:

- Sample entries for encrypted tracks (those containing any encrypted sample data) SHALL encapsulate the existing sample entry with a Protection Scheme Information Box (`sinf') that conforms to Section 2.3.14.
- For video tracks, a VisualSampleEntry SHALL be used. Design rules for VisualSampleEntry are specified in Section 4.2.2.
- For audio tracks, an AudioSampleEntry SHALL be used. Design rules for AudioSampleEntry are specified in Section 5.2.1.
- For subtitle tracks:
 - SubtitleSampleEntry, as defined in Section 2.2.5, SHALL be used.
 - Values for SubtitleSampleEntry SHALL be specified as defined in Section 6.7.1.5.

2.3.12Decoding Time to Sample Box ('stts')

Decoding Time to Sample Boxes in a DECE CFF Container SHALL conform to Section 8.6.1.2 of [ISO] with the following additional constraints:

• The entry_count field SHOULD have a value of zero (0).

2.3.13Sample Size Boxes (`stsz' or `stz2')

Both the sample_size and sample_count fields of the `stsz' box SHALL be set to zero. The sample_count field of the `stz2' box SHALL be set to zero. The actual sample size information can be found in the Track Fragment Run Box (`trun') for the track. Note: this is because the Movie Box (`moov') contains no media samples.

2.3.14Protection Scheme Information Box ('sinf')

The CFF SHALL use Common Encryption as defined in [CENC] and follow Scheme Signaling as defined in [CENC] Section 4. The CFF MAY include more than one 'sinf' box.

2.3.15 Media Data Box (`mdat')

Each DCC Movie Fragment contains an instance of a Media Data box for media samples. The definition of this box complies with the Media Data Box (`mdat') definition in [ISO] with the following additional constraints:

• Each instance of this box SHALL contain only media samples for a single track fragment of media content (i.e. audio, video, or subtitles from one track). In other words, all samples within an instance of this box belong to the same DCC Movie Fragment.

2.3.16Sample to Chunk Box ('stsc')

Sample to Chunk Boxes in a DECE CFF Container SHALL conform to Section 8.7.4 of [ISO] with the following additional constraints:

• The entry_count field SHALL be set to a value of zero.

2.3.17Chunk Offset Box ('stco')

Chunk Offset Boxes in a DECE CFF Container SHALL conform to Section 8.7.5 of [ISO] with the following additional constraints:

• The entry_count field SHALL be set to a value of zero.

2.3.18Track Fragment Random Access Box (`tfra')

Track Fragment Random Access Boxes in a DECE CFF Container SHALL conform to Section 8.8.10 of [ISO] with the following additional constraint:

• At least one entry SHALL exist for each fragment in the track that refers to the first random accessible sample in the fragment.

2.4 Inter-track Synchronization

There are two techniques available to shift decoding and composition timelines to guarantee accurate inter-track synchronization: 1) use edit lists; or 2) use negative composition offsets. These techniques SHOULD be used when there is reordering of video frames, and/or misalignment of initial video and audio frame boundaries and accurate inter-track synchronization is required for presentation. A combination of these techniques can be used; e.g. negative composition offsets for a video track to adjust for reordering of video frames, and edit lists for an audio track to adjust for initial video and audio frame boundary misalignment. This section describes how to use these techniques in two different scenarios.

2.4.1 Mapping media timeline to presentation timeline

The following describes two approaches for mapping the media timeline to presentation timeline.

2.4.1.1 Edit List - Timeline Mapping Edit (TME) entry

The first approach uses the 'TME' entry to map the specified Media-Time in the media timeline to the start of the presentation timeline.

Note: Since CFF files do not contain media samples referenced from the movie box (`moov'), a non-empty edit inserts a portion of the media timeline that is not present in the initial movie, i.e. `moov' and media samples referenced from it, and is present only in subsequent movie fragments, thus causing a shift in the entire media timeline relative to the presentation timeline.

2.4.1.1.1 Video track

'CToffset' is defined as the time difference between the initial decode sample DT and the initial presentation sample CT in the track. Note 'CToffset' will be 0 if there is no time difference.

If using `TME', the video track includes a 'TME' entry as follows:

Segment-duration = 0

Media-Time = CToffset

Media-Rate = 1

2.4.1.2 Negative composition offsets

Negative composition offsets in `trun' v1 can be used for the video track so that the computed CT for the first presented sample is zero. Note if a 'TME'entry is used, 'CToffset' equals zero.

2.4.2 Adjusting A/V frame boundary misalignments

The following describes an approach to handle A/V frame boundary misalignment.

To adjust for misalignment between the start of the first audio frame boundary and the first video frame boundary an edit list 'TME' entry can be used to define an initial offset. This might be necessary to correct for a mismatch in the audio and video frame durations - for example audio encoded with a pre-roll and then trimmed to align with the start of video presentation can lead to an audio and video frame boundary misalignment.

When there is a frame boundary mismatch and accurate inter-track synchronization is required:

- The audio SHOULD be trimmed to start earlier than the initial video presentation this will insure that the initial offset only needs to be included in an audio track.
- The initial offset SHOULD be less than the duration of an audio frame duration. Various audio codecs have different frame durations, and therefore require different values for the initial offset duration.
- The audio 'TME' entry values are set as follows:

```
Segment-duration = 0
Media-Time = initial offset
Media-Rate = 1
```

Figure 2-6 illustrates an example where the video track first media sample does not have a composition time of 0, and the audio and video initial frame boundaries do not align.

- A video 'TME' entry maps the first media sample to the start of the presentation.
- An audio 'TME' entry maps the media timeline to the presentation timeline with an initial offset duration t_A to adjust for the frame boundary misalignment.
- The audio sync point indicates where the initial audio frame synchronizes with the video presentation timeline.

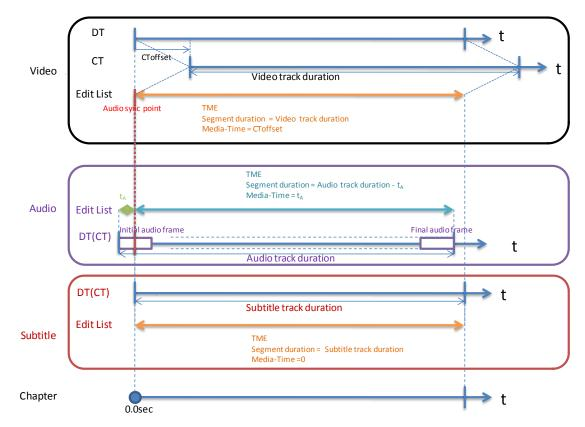


Figure 2-6 – Example of Inter-track synchronization

3 Encryption of Track Level Data

3.1 Multiple DRM Support (Informative)

Support for multiple DRM systems in the Common File Format is accomplished by using the Common Encryption mechanism defined in [CENC], along with additional methods for storing DRM-specific information. The standard encryption method utilizes AES 128-bit in Counter mode (AES-CTR). Encryption metadata is described using track level defaults in the Track Encryption Box (`tenc') that can be overridden using sample groups. Protected tracks are signaled using the Scheme method specified in [ISO]. DRM-specific information can be stored in the new *Protection System Specific Header Box* (`pssh').

Initialization vectors are specified on a sample basis to facilitate features such as fast forward and reverse playback. Key Identifiers (KID) are used to indicate what encryption key was used to encrypt the samples in each track or fragment. Each of the Media Profiles (see Annexes) defines constraints on the number and selection of encryption keys for each track, but any fragment in an encrypted track can be unencrypted if identified as such by the IsEncrypted field in the fragment metadata.

By standardizing the encryption algorithm in this way, the same file can be used by multiple DRM systems, and multiple DRM systems can grant access to the same file thereby enabling playback of a single media file on multiple DRM systems. The differences between DRM systems are reduced to how they acquire the decryption key, and how they represent the usage rights associated with the file.

The data objects used by the DRM-specific methods for retrieving the decryption key and rights object or license associated with the file are stored in the Protection System Specific Header Box ('pssh') as specified in [CENC]. Players are required to be capable of parsing the files that include this DRM signaling mechanism. Any number of Protection System Specific Header Boxes ('pssh') can be contained in the Movie Box ('moov'); each box corresponding to a different DRM system. The boxes and DRM system are identified by a SystemID. The data objects used for retrieving the decryption key and rights object are stored in an opaque data object of variable size within the Protection System Specific Header Box. A DCC Header requires that a Free Space Box ('free') be the last box in the Movie Box, following any Protection System Specific Header Boxes ('pssh') that it can contain. When DRM-specific information is added it is recommended that the total size of the DRM-specific information and Free Space Box remains constant, in order to avoid changing the file size and invalidating byte offset pointers used throughout the media file.

Decryption is initiated when a device determines that the file has been protected by a stream type of 'encv' (encrypted video) or 'enca' (encrypted audio) – this is part of the ISO standard. The ISO parser examines the Scheme Information box within the Protection Scheme Information Box and determines that the track is encrypted via the DECE scheme. The parser then looks for a Protection System Specific Header Box ('pssh') that corresponds to a DRM, which it supports. A device uses the opaque data in the selected Protection System Specific Header Box to accomplish everything required by the particular DRM system to obtain a decryption key, obtain rights objects or licenses, authenticate the content, and authorize the playback system. Using the key it obtains and a key identifier in the Track Encryption Box ('tenc') or a

sample group description with grouping type of `seig', which is shared by all the DRM systems, it can then decrypt audio and video samples.

3.2 Track Encryption

Encrypted track level data in a DECE CFF Container SHALL use the encryption scheme defined in [CENC] Section 9. Encrypted AVC Video Tracks SHALL follow the scheme outlined in [CENC] Section 9.6.2, which defines a NAL unit based encryption scheme to allow access to NALs and unencrypted NAL headers in an encrypted H.264 elementary stream. All other types of tracks SHALL follow the scheme outlined in [CENC] Section 9.5, which defines a simple sample-based encryption scheme.

The following additional constraints SHALL be applied to all encrypted tracks:

- All key identifier values SHALL be a UUID conforming to [RFC4122] and binary encoded in the KID field according to [RFC4122] section 4.1.2.
- Correspondence of keys and KID values SHALL be 1:1; i.e. if two tracks have the same key, then they will have the same KID value, and vice versa.

The following additional constraints SHALL be applied to the encryption of AVC video tracks:

• The first 96 to 111 bytes of each NAL, which includes the NAL length and nal_unit_type fields, SHALL be left unencrypted. The exact number of unencrypted bytes is chosen so that the remainder of the NAL is a multiple of 16 bytes, using the formula below. Note that if a NAL contains fewer than 112 bytes, then the entire NAL remains unencrypted.

```
if (NAL_length >= 112)
{
    BytesOfClearData = 96 + NAL_length % 16
}
else
{
    BytesOfClearData = NAL_length
}
```

Where:

- NAL_Length = (size of Length field) + (value of Length field)
- The "size of Length field" is specified by LengthSizeMinusOne in corresponding AVC decoder configuration record.

4 Video Elementary Streams

4.1 Introduction

Video elementary streams used in the Common File Format SHALL comply with [H264] with additional constraints defined in this chapter. These constraints are intended to optimize AVC video tracks for reliable playback on a wide range of video devices, from small portable devices, to computers, to high definition television displays.

The mapping of AVC video sequences and parameters to samples and descriptors in a DECE CFF Container (DCC) is defined in Section 4.2, specifying which methods allowed in [ISO] and [ISOAVC] SHALL be used.

4.2 Data Structure for AVC video track

Common File Format for video track SHALL comply with [ISO] and [ISOAVC]. In this section, the operational rules for boxes and their contents of Common File Format for video track are described.

4.2.1 Constraints on Track Fragment Run Box ('trun')

The syntax and values for Track Fragment Run Box for AVC video tracks SHALL conform to Section 8.8.8 of [ISO] with the following additional constraints:

- For samples in which presentation time stamp (PTS) and decode time stamp (DTS) differ, the samplecomposition-time-offsets-present flag SHALL be set and corresponding values provided.
- The data-offset-present and sample-size-present flags SHALL be set and corresponding values provided.
- The sample-duration-present flag SHOULD be set and corresponding values provided.

4.2.2 Constraints on Visual Sample Entry

The syntax and values for Visual Sample Entry SHALL conform to AVCSampleEntry (`avcl') defined in [ISOAVC] with the following additional constraints:

• The Visual Sample Entry Box SHOULD NOT contain a Sample Scale Box (`stsl'). If a Sample Scale Box is present, it SHALL be ignored.

4.2.3 Constraints on AVCDecoderConfigurationRecord

H.264 elementary streams in video tracks SHALL use the structure defined in [ISOAVC] Section 5.1 "Elementary stream structure" such that DECE CFF Containers SHALL NOT use Sequence Parameter Set and Picture Parameter Set in elementary streams. All Sequence Parameter Set NAL Units and Picture Parameter Set NAL Units SHALL be mapped to AVCDecoderConfigurationRecord as specified in

[ISOAVC] Section 5.2.4 "Decoder configuration information" and Section 5.3 "Derivation from ISO Base Media File Format", with the following additional constraints:

- All Sequence Parameter Set NAL Units mapped to AVCDecoderConfigurationRecord SHALL conform to the constraints defined in Section 4.3.4.
- All Picture Parameter Set NAL Units mapped to AVCDecoderConfigurationRecord SHALL conform to the constraints defined in Section 4.3.5.

4.3 Constraints on H.264 Elementary Streams

4.3.1 Picture type

• All pictures SHALL be encoded as coded frames, and SHALL NOT be encoded as coded fields.

4.3.2 Picture reference structure

In order to realize efficient random access, H.264 elementary streams MAY contain Random Access (RA) Ipictures, as defined in Section 2.2.7.2.1.

4.3.3 Data Structure

The structure of an Access Unit for pictures in an H.264 elementary stream SHALL comply with the data structure defined in Table 4-1.

Syntax Elements	Mandatory/Optional
Access Unit Delimiter NAL	Mandatory
Slice data	Mandatory

Table 4-1 - Access Unit structure for pictures

As specified in the AVC file format [ISOAVC], timing information provided within an H.264 elementary stream SHOULD be ignored. Rather, timing information provided at the file format level SHALL be used.

4.3.4 Sequence Parameter Sets (SPS)

Sequence Parameter Set NAL Units that occur within a DECE CFF Container SHALL conform to [H264] with the following additional constraints:

- The following fields SHALL have pre-determined values as defined:
 - frame_mbs_only_flag SHALL be set to 1
 - gaps_in_frame_num_value_allowed_flag SHALL be set to 0
 - vui_parameters_present_flag SHALL be set to 1

- For all Media Profiles, the condition of the following fields SHALL NOT change throughout an H.264 elementary stream:
 - profile_idc
 - level_idc
 - direct_8x8_inference_flag
- For all Media Profiles, if the area defined by the width and height fields of the Track Header Box of a video track (see Section 2.3.5) sub-sampled to the sample aspect ratio of the encoded picture format, does not completely fill all encoded macroblocks, then the following additional constraints apply:
 - frame_cropping_flag SHALL be set to 1 to indicate that AVC cropping parameters are
 present
 - frame_crop_left_offset and frame_crop_right_offset SHALL be set such as to crop
 the horizontal encoded picture to the nearest even integer width (i.e. 2, 4, 6, ...) that is equal
 to or larger than the sub-sampled width of the track
 - frame_crop_top_offset and frame_crop_bottom_offset SHALL be set such as to crop
 the vertical picture to the nearest even integer height that is equal to or larger than the subsampled height of the track

Note: Given the definition above, for Media Profiles that support dynamic sub-sampling, if the sample aspect ratio of the encoded picture format changes within the video stream (i.e. due to a change in sub-sampling), then the values of the corresponding cropping parameters are required to change accordingly. Thus, it is possible for AVC cropping parameters to be present in one portion of an H.264 elementary stream (i.e. where cropping is necessary) and not another. As specified in [H264], when frame_cropping_flag is equal to 0, the values of frame_crop_left_offset, frame_crop_top_offset, and frame_crop_bottom_offset are inferred to be equal to 0.

4.3.4.1 Visual Usability Information (VUI) Parameters

VUI parameters that occur within a DECE CFF Container SHALL conform to [H264] with the following additional constraints:

- For all Media Profiles, the following fields SHALL have pre-determined values as defined:
 - aspect_ratio_info_present_flag SHALL be set to 1
 - chroma_loc_info_present_flag SHALL be set to 0
 - timing_info_present_flag SHALL be set to 1
 - fixed_frame_rate_flag SHALL be set to 1
 - pic_struct_present_flag SHALL be set to 1
- For all Media Profiles, the condition of the following fields SHALL NOT change throughout an H.264 elementary stream:

- video_full_range_flag
- low_delay_hrd_flag
- max_dec_frame_buffering, if exists
- overscan_info_present_flag
- overscan_appropriate
- colour_description_present_flag
- colour_primaries
- transfer_characteristics
- matrix_coefficients
- time_scale
- num_units_in_tick

Note: The requirement that fixed_frame_rate_flag be set to 1 and the values of num_units_in_tick and time_scale not change throughout a stream ensures a fixed frame rate throughout the H.264 elementary stream.

4.3.5 Picture Parameter Sets (PPS)

Picture Parameter Set NAL Units that occur within a DECE CFF Container SHALL conform to [H264] with the following additional constraints:

- The condition of the following fields SHALL NOT change throughout an H.264 elementary stream for all Media Profiles:
 - entropy_coding_mode_flag

4.3.6 Maximum Bitrate

The maximum bitrate of H.264 elementary streams SHALL be calculated by implementation of the buffer and timing model defined in [H264], Annex C.

4.4 Color description

H.264 elementary streams in video tracks SHOULD be encoded with the color parameters defined by [R709].

H.264 elementary streams in video tracks SHOULD have the colour_description_present_flag set to 1. If the colour_description_present_flag is set to 0, the following default color parameters SHALL be applied according to the aspect_ratio_idc set in the H.264 elementary stream:

- If the aspect_ratio_idc field is set to 3 or 5: the color parameters defined for 525-line video systems as per [R601].
- If the aspect_ratio_idc field is set to 2 or 4: the color parameters defined for 625-PAL video systems as per [R1700].

• All other aspect_ratio_idc field values: the color parameters defined by [R709].

Note: Per [H264], if the colour_description_present_flag is set to 1, the colour_primaries, transfer_characteristics and matrix_coefficients fields SHALL be defined in the H.264 elementary stream.

4.5 Sub-sampling and Cropping

In order to promote the efficient encoding and display of video content, the Common File Format supports cropping and sub-sampling. However, the extent to which each is supported is specified in each Media Profile definition. (See the Annexes of this specification.)

4.5.1 Sub-sampling

Spatial sub-sampling can be a helpful tool for improving coding efficiency of an H.264 elementary stream. It is achieved by reducing the resolution of the coded picture relative to the source picture, while adjusting the sample aspect ratio to compensate for the change in presentation. For example, by reducing the horizontal resolution of the coded picture by 50% while increasing the sample aspect ratio from 1:1 to 2:1, the coded picture size is reduced by half. While this does not necessarily correspond to a 50% decrease in the amount of coded picture data, the decrease can nonetheless be significant.

The extent to which a coded video sequence is sub-sampled is primarily specified by the combination of the following sequence parameter set fields:

- pic_width_in_mbs_minus1, which defines the number of horizontal samples
- pic_height_in_map_units_minus1, which defines the number of vertical samples
- aspect_ratio_idc, which defines the aspect ratio of each sample

The Common File Format defines the display dimensions of a video track in terms of square pixels (i.e. 1:1 sample aspect ratio). These dimensions are specified in the width and height fields of the Track Header Box ('tkhd') of the video track. (See Section 2.3.5.) A playback device can use these values to determine appropriate processing to apply when displaying the content.

Each Media Profile in this specification (see Annexes) defines constraints on the amount and nature of spatial sub-sampling that is allowed within a compliant file.

4.5.1.1 Sub-sample Factor

For the purpose of this specification, the extent of sub-sampling applied is characterized by a *sub-sample factor* in each of the horizontal and vertical dimensions, defined as follows:

• The *horizontal sub-sample factor* is defined as the ratio of the number of columns of the *luma* sample array in a full encoded frame absent of cropping over the number of columns of the *luma* sample array in a picture format's frame as specified with SAR 1:1.

• The *vertical sub-sample factor* is defined as the ratio of the number of rows of the *luma* sample array in a full encoded frame absent of cropping over the number of rows of the *luma* sample array in a picture format's frame as specified with SAR 1:1.

The sub-sample factor is specifically used for selecting appropriate width and height values for the Track Header Box for video tracks, as specified in Section 2.3.5. The Media Profile definitions in the Annexes of this document specify the picture formats and the corresponding sub-sample factors and sample aspect ratios of the encoded picture that are supported for each profile.

4.5.1.1.1 Examples of Single Dimension Sub-sampling

If a 1920 x 1080 square pixel (SAR 1:1) source picture is horizontally sub-sampled and encoded at a resolution of 1440 x 1080 (SAR 4:3), which corresponds to a 1920 x 1080 square pixel (SAR 1:1) picture format, then the horizontal sub-sample factor is $1440 \div 1920 = 0.75$, while the vertical sub-sample factor is 1.0 since there is no change in the vertical dimension.

Similarly, if a 1280 x 720 (SAR 1:1) source picture is vertically sub-sampled and encoded at a resolution of 1280 x 540 (SAR 3:4), which corresponds to a 1280 x 720 (SAR 1:1) picture format frame size, then the horizontal sub-sample factor is 1.0 since the is no change in the horizontal dimension, and the vertical sub-sample factor is $540 \div 720 = 0.75$.

4.5.1.1.2 Example of Mixed Sub-sampling

If a 1280 x 1080 (SAR 3:2) source picture is vertically sub-sampled and encoded at a resolution of 1280 x 540 (SAR 3:4), corresponding to a 1920 x 1080 square pixel (SAR 1:1) picture format frame size, then the horizontal sub-sample factor is $1280 \div 1920 = 2/_3$, and the vertical sub-sample factor is $540 \div 1080 = 0.5$. To understand how this is an example of mixed sub-sampling, it is helpful to remember that the initial source picture resolution of 1280×1080 (SAR 3:2) can itself be thought of as having been horizontally sub-sampled from a higher resolution picture.

4.5.2 Cropping to Active Picture Area

Another helpful tool for improving coding efficiency in an H.264 elementary stream is the use of cropping. This specification defines a set of rules for defining encoding parameters such as to reduce or eliminate the need to encode non-essential picture data such as black matting (i.e. "letterboxing" or "black padding") that fall outside of the active picture area of the original source content.

The dimensions of the active picture area of a video track are specified by the width and height fields of the Track Header Box (`tkhd'), as described in Section 2.3.5. These values are specified in square pixels, and track video data is normalized to these dimensions before any transformation or displacement caused by a composition system or adaptation to a particular physical display system.

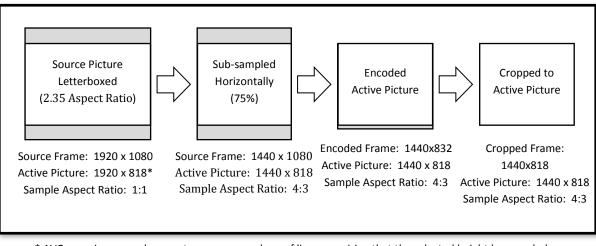
When sub-sampling is applied, as described above, the number of coded macroblocks is scaled in one or both dimensions. However, since the sub-sampled picture area might not always fall exactly on a

macroblock boundary, additional AVC cropping parameters are used to further define the dimensions of the coded picture, as described in Section 4.3.4.

4.5.3 Relationship of Cropping and Sub-sampling

When spatial sub-sampling is applied within the Common File Format, additional AVC cropping parameters are often needed to compensate for the mismatch between the coded picture size and the macroblock boundaries. The specific relationship between theses mechanisms is defined, as follows:

- Each picture is decoded as specified in [H264] using the coding parameters, including decoded picture size and cropping fields, defined in the sequence parameter set corresponding to that picture's coded video sequence.
- The playback device then uses the dimensions defined by the width and height fields in the Track Header Box to determine which, if any, scaling or other composition operations are necessary for display. For example, to output the video to an HDTV, the decoded image might need to be scaled to the resolution defined by width and height and then additional matting applied (if necessary) in order to form a valid television video signal.



* AVC cropping can only operate on even numbers of lines, requiring that the selected height be rounded up

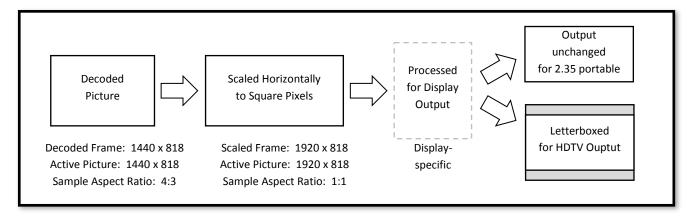
Figure 4-1 - Example of Encoding Process of Letterboxed Source Content

Figure 4-1 shows an example of the process that is followed when preparing video content in accordance with the Common File Format. In this example, the resulting file might include the parameter values defined in Table 4-2.

Object	Field	Value
Picture Format	width	1920
Frame Size	height	1080
Sub-sample Factor	horizontal	0.75
	vertical	1.0
Track Header Box	width	1920
	height	818
System Parameter Set	aspect_ratio_idc	14 (4:3)
	pic_width_in_mbs_minus1	89
	pic_height_in_map_units_minus1	51
	frame_cropping_flag	1
	frame_crop_left_offset	0
	frame_crop_right_offset	0
	frame_crop_top_offset	0
	frame_crop_bottom_offset	7

Table 4-2 – Example Sub-sample and Cropping Values for Figure 4-1

The decoding and display process for this content is illustrated in Figure 4-2, below. In this example, the decoded picture dimensions are 1440 x 818, one line larger than the original active picture area. This is due to a limitation in the AVC cropping parameters to crop only even pairs of lines.



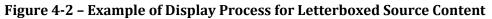


Figure 4-3, below, illustrates what might happen when both sub-sampling and cropping are working in the same horizontal dimension. To prepare the content in accordance with the Common File Format, the

©2009-2013 Digital Entertainment Content Ecosystem (DECE) LLC

original source picture content is first sub-sampled horizontally from a 1:1 sample aspect ratio at 1920 x 1080 to a sample aspect ratio of 4:3 at 1440 x 1080. Then, the 1080 x 1080 pixel active picture area of the sub-sampled image is encoded. However, the actual coded picture has a resolution of 1088 x 1088 pixels due to the macroblock boundaries falling on even multiples of 16 pixels. Therefore, additional cropping parameters must be provided in both horizontal and vertical dimensions.

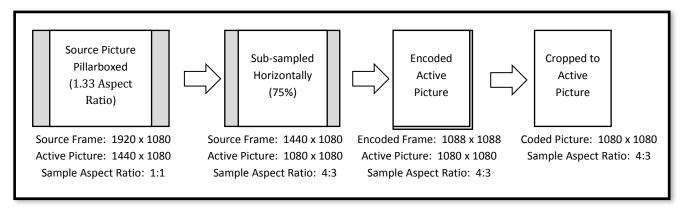


Figure 4-3 - Example of Encoding Process for Pillarboxed Source Content

Table 4-3 lists the various parameters that might appear in the resulting file for this sample content.

Object	Field	Value
Picture Format	width	1920
Frame Size	height	1080
Sub-sample Factor	horizontal	0.75
	vertical	1.0
Track Header Box	width	1440
	height	1080
System Parameter Set	aspect_ratio_idc	14 (4:3)
	pic_width_in_mbs_minus1	67
	pic_height_in_map_units_minus1	67
	frame_cropping_flag	1
	frame_crop_left_offset	0
	frame_crop_right_offset	4
	frame_crop_top_offset	0
	frame_crop_bottom_offset	4

Table 4-3 - Example Sub-sample and Cropping Values for Figure 4-3

The process for reconstructing the video for display is shown in Figure 4-4. As in the previous example, the decoded picture is required to be scaled back up to the original 1:1 sample aspect ratio.

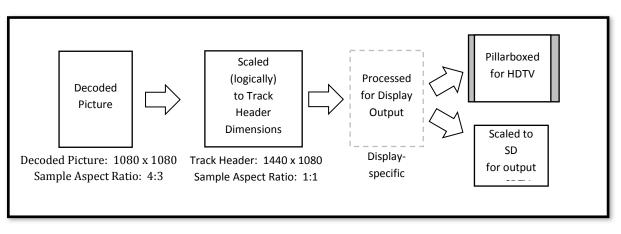


Figure 4-4 – Example of Display Process for Pillarboxed Source Content

If the playback device were to show this content on a standard 4:3 television, no further processing of the image would be necessary. However, if the device were to show this content on a 16:9 HDTV, it might be

necessary for it to apply additional matting on the left and right sides to reconstruct the original pillarboxes in order to ensure the video image displays properly.

4.5.4 Dynamic Sub-sampling

For Media Profiles that support dynamic sub-sampling, the spatial sub-sampling of the content can be changed periodically throughout the duration of the file. Changes to the sub-sampling values are implemented in the CFF by changing the values in the pic_width_in_mbs_minus1, pic_height_in_map_units_minus1, and aspect_ratio_idc sequence parameter set fields. Dynamic sub-sampling is supported by Media Profiles that do not specifically prohibit these values from changing within an AVC video track.

- For Media Profiles that support dynamic sub-sampling, the pic_width_in_mbs_minus1, pic_height_in_map_units_minus1, and aspect_ratio_idc sequence parameter set field values SHALL only be changed at the start of a fragment.
- When sub-sampling parameters are changed within the file, the AVC cropping parameters frame_cropping_flag, frame_crop_left_offset, frame_crop_right_offset, frame_crop_top_offset, and frame_crop_bottom_offset SHALL also be changed to match, as specified in Section 4.3.4.
- If pic_width_in_mbs_minus1 or pic_height_in_map_units_minus1 changes from the previous coded video sequence, this SHALL NOT imply no_output_of_prior_pics_flag is equal to one in this case video presentation and output of all video frames SHOULD continue without interruption in presentation, i.e. no pictures SHOULD be discarded.

5 Audio Elementary Streams

5.1 Introduction

This chapter describes the audio track in relation to the ISO Base Media File, the required vs. optional audio formats and the constraints on each audio format.

In general, the system layer definition described in [MPEG4S] is used to embed the audio. This is described in detail in Section 5.2.

5.2 Data Structure for Audio Track

The common data structure for storing audio tracks in a DECE CFF Container is described here. All required and optional audio formats comply with these conventions.

5.2.1 Design Rules

In this section, operational rules for boxes defined in ISO Base Media File Format [ISO] and MP4 File Format [MP4] as well as definitions of private extensions to those ISO media file format standards are described.

5.2.1.1 Track Header Box ('tkhd')

For audio tracks, the fields of the Track Header Box SHALL be set to the values specified below. There are some "template" fields declared to use; see [ISO].

- flags = 0x000007, except for the case where the track belongs to an alternate group
- layer = 0
- volume = 0x0100
- matrix = {0x00010000, 0, 0, 0, 0x00010000, 0, 0, 0, 0x40000000}
- width = 0
- height = 0

5.2.1.2 Sync Sample Box (`stss')

The Sync Sample Box ('stss') SHALL NOT be used.

Note: "sync sample" in movie fragments cannot be signaled by the absence of the Sync Sample box ('stss') or by the presence of the Sync Sample box ('stss'), since this box is not designed to list sync samples in movie fragments.

• For audio formats in which every audio access unit is a random access point (sync sample), signaling can be achieved by other means such as setting the 'sample_is_non_sync_sample' flag to "0" in the 'default_sample_flags' field in the Track Extends box ('trex').

• For audio formats in which some audio access units are not sync samples, sync samples can be signaled using sample_flags in the Track Run box ('trun').

5.2.1.3 Handler Reference Box ('hdlr')

The syntax and values for the Handler Reference Box SHALL conform to section 8.9 of [ISO] with the following additional constraints:

- The following fields SHALL be set as defined:
 - handler_type = 'soun'

5.2.1.4 Sound Media Header Box (`smhd')

The syntax and values for the Sound Media Header Box SHALL conform to section 8.11.3 of [ISO] with the following additional constraints:

- The following fields SHALL be set as defined:
 - balance = 0

5.2.1.5 Sample Description Box ('stsd')

The contents of the Sample Description Box (`stsd') are determined by value of the handler_type parameter in the Handler Reference Box (`hdlr'). For audio tracks, the handler_type parameter is set to "soun", and the Sample Description Box contains a SampleEntry that describes the configuration of the audio track.

For each of the audio formats supported by the Common File Format, a specific SampleEntry box that is derived from the AudioSampleEntry box defined in [ISO] is used. Each codec-specific SampleEntry box is identified by a unique codingname value, and specifies the audio format used to encode the audio track, and describes the configuration of the audio elementary stream. Table 5-1 lists the audio formats that are supported by the Common File Format, and the corresponding SampleEntry that is present in the Sample Description Box for each format.

codingname	Audio Format	SampleEntry Type	Section Reference
mp4a	MPEG-4 AAC [2-channel]	MP4AudioSampleEntry	Section 5.3.2
	MPEG-4 AAC [5.1- channel]		Section 5.3.3
	MPEG-4 HE AAC v2		Section 5.3.4
	MPEG-4 HE AAC v2 with MPEG Surround		Section 5.3.5

ac-3	AC-3 (Dolby Digital)	AC3SampleEntry	Section 5.5.1
ec-3	Enhanced AC-3 (Dolby Digital Plus)	EC3SampleEntry	Section 5.5.2
mlpa	MLP	MLPSampleEntry	Section 5.5.3
dtsc	DTS	DTSSampleEntry	Section 5.6
dtsh	DTS-HD with core substream	DTSSampleEntry	Section 5.6
dtsl	DTS-HD Master Audio	DTSSampleEntry	Section 5.6
dtse	DTS-HD low bit rate	DTSSampleEntry	Section 5.6

5.2.1.6 Shared elements of AudioSampleEntry

For all audio formats supported by the Common File Format, the following elements of the AudioSampleEntry box defined in [ISO] are shared:

```
class AudioSampleEntry(codingname)
  extends SampleEntry(codingname)
{
    const unsigned int(32) reserved[2] = 0;
    template unsigned int(16) channelcount;
    template unsigned int(16) samplesize = 16;
    unsigned int(16) pre_defined = 0;
    const unsigned int(16) reserved = 0;
    template unsigned int(32) sampleRate;
    (codingnamespecific)Box
}
```

For all audio tracks within a DECE CFF Container, the value of the samplesize parameter SHALL be set to 16.

Each of the audio formats supported by the Common File Format extends the AudioSampleEntry box through the addition of a box (shown above as "(codingnamespecific)Box") containing codec-specific information that is placed within the AudioSampleEntry. This information is described in the following codec-specific sections.

5.3 MPEG-4 AAC Formats

5.3.1 General Consideration for Encoding

Since the AAC codec is based on overlap transform, and it does not establish a one-to-one relationship between input/output audio frames and audio decoding units (AUs) in bit-streams, it is necessary to be careful in handling timestamps in a track. Figure 5-1 shows an example of an AAC bit-stream in the track.

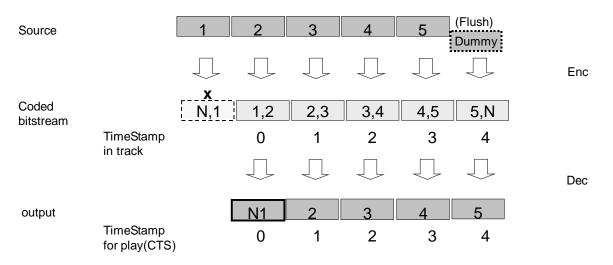


Figure 5-1 – Example of AAC bit-stream

In this figure, the first block of the bit-stream is AU [1, 2], which is created from input audio frames [1] and [2]. Depending on the encoder implementation, the first block might be AU [N, 1] (where N indicates a silent interval inserted by the encoder), but this type of AU could cause failure in synchronization and therefore SHALL NOT be included in the file.

To include the last input audio frame (i.e., [5] of source in the figure) into the bit-stream for encoding, it is necessary to terminate it with a silent interval and include AU [5, N] into the bit-stream. This produces the same number of input audio frames, AUs, and output audio frames, eliminating time difference.

When a bit-stream is created using the method described above, the decoding result of the first AU does not necessarily correspond to the first input audio frame. This is because of the lack of the first part of the bit-stream in overlap transform. Thus, the first audio frame (21 ms per frame when sampled at 48 kHz, for example) is not guaranteed to play correctly. In this case, it is up to decoder implementations to decide whether the decoded output audio frame [N1] is to be played or muted.

Taking this into consideration, the content SHOULD be created by making the first input audio frame a silent interval.

5.3.2 MPEG-4 AAC LC [2-Channel]

5.3.2.1 Storage of MPEG-4 AAC LC [2-Channel] Elementary Streams

Storage of MPEG-4 AAC LC [2-channel] elementary streams within a DECE CFF Container SHALL be according to [MP4]. The following additional constraints apply when storing 2-channel MPEG-4 AAC LC elementary streams in a DECE CFF Container:

- An audio sample SHALL consist of a single AAC audio access unit.
- The parameter values of AudioSampleEntry, DecoderConfigDescriptor, and DecoderSpecificInfo SHALL be consistent with the configuration of the AAC audio stream.

5.3.2.1.1 AudioSampleEntry Box for MPEG-4 AAC LC [2-Channel]

The syntax and values of the AudioSampleEntry SHALL conform to MP4AudioSampleEntry (`mp4a') as defined in [MP4], and the following fields SHALL be set as defined:

channelcount = 1 (for mono) or 2 (for stereo)

For MPEG-4 AAC, the (codingnamespecific)Box that extends the MP4AudioSampleEntry is the ESDBox defined in [MP4], which contains an ES_Descriptor.

5.3.2.1.2 ESDBox

The syntax and values for ES_Descriptor SHALL conform to [MPEG4S], and the fields of the ES_Descriptor SHALL be set to the following specified values. Descriptors other than those specified below SHALL NOT be used.

- ES_ID = 0
- streamDependenceFlag = 0
- URL_Flag = 0;
- OCRstreamFlag = 0
- streamPriority = 0
- decConfigDescr = DecoderConfigDescriptor (see Section 5.3.2.1.3)
- slConfigDescr = SLConfigDescriptor, predefined type 2

5.3.2.1.3 DecoderConfigDescriptor

The syntax and values for DecoderConfigDescriptor SHALL conform to [MPEG4S], and the fields of this descriptor SHALL be set to the following specified values. In this descriptor, decoderSpecificInfo SHALL be used, and ProfileLevelIndicationIndexDescriptor SHALL NOT be used.

- objectTypeIndication = 0x40 (Audio)
- streamType = 0x05 (Audio Stream)
- upStream = 0

decSpecificInfo = AudioSpecificConfig (see Section 5.3.2.1.4)

5.3.2.1.4 AudioSpecificConfig

The syntax and values for AudioSpecificConfig SHALL conform to [AAC], and the fields of AudioSpecificConfig SHALL be set to the following specified values:

- audioObjectType = 2 (AAC LC)
- channelConfiguration = 1 (for single mono) or 2 (for stereo)
- GASpecificConfig (see Section 5.3.2.1.5)

Channel assignment SHALL NOT be changed within the audio stream that makes up a track.

5.3.2.1.5 GASpecificConfig

The syntax and values for GASpecificConfig SHALL conform to [AAC], and the fields of GASpecificConfig SHALL be set to the following specified values:

- frameLengthFlag = 0 (1024 lines IMDCT)
- dependsOnCoreCoder = 0
- extensionFlag = 0

5.3.2.2 MPEG-4 AAC LC [2-Channel] Elementary Stream Constraints

5.3.2.2.1 General Encoding Constraints

MPEG-4 AAC [2-Channel] elementary streams SHALL conform to the requirements of the MPEG-4 AAC profile at Level 2 as specified in [AAC] with the following restrictions:

- Only the MPEG-4 AAC LC object type SHALL be used.
- The elementary stream SHALL be a Raw Data stream. ADTS and ADIF SHALL NOT be used.
- The transform length of the IMDCT for AAC SHALL be 1024 samples for long and 128 for short blocks.
- The following parameters SHALL NOT change within the elementary stream
 - Audio Object Type
 - Sampling Frequency
 - Channel Configuration
 - Bit Rate

5.3.2.2.2 Syntactic Elements

• The syntax and values for syntactic elements SHALL conform to [AAC]. The following elements SHALL NOT be present in an MPEG-4 AAC elementary stream:

- coupling_channel_element (CCE)
- 5.3.2.2.2.1 Arrangement of Syntactic Elements
- Syntactic elements SHALL be arranged in the following order for the channel configurations below.
 - <SCE><FIL><TERM>... for mono
 - <CPE><FIL><TERM>... for stereo

Note: Angled brackets (<>) are delimiters for syntactic elements.

5.3.2.2.2.2 individual_channel_stream

- The syntax and values for individual_channel_stream SHALL conform to [AAC]. The following fields SHALL be set as defined:
 - gain_control_data_present = 0

5.3.2.2.2.3 ics_info

- The syntax and values for ics_info SHALL conform to [AAC]. The following fields SHALL be set as defined:
 - predictor_data_present = 0

5.3.2.2.2.4 Maximum Bitrate

The maximum bitrate of MPEG-4 AAC LC [2-Channel] elementary streams SHALL be calculated in accordance with the AAC buffer requirements as defined in ISO/IEC 14496-3:2009, section 4.5.3. Only the raw data stream SHALL be considered in determining the maximum bitrate (system-layer descriptors are excluded).

5.3.3 MPEG-4 AAC LC [5.1-Channel]

5.3.3.1 Storage of MPEG-4 AAC LC [5.1-Channel] Elementary Streams

Storage of MPEG-4 AAC LC [5.1-channel] elementary streams within a DECE CFF Container SHALL be according to [MP4]. The following additional constraints apply when storing MPEG-4 AAC elementary streams in a DECE CFF Container.

- An audio sample SHALL consist of a single AAC audio access unit.
- The parameter values of AudioSampleEntry, DecoderConfigDescriptor, DecoderSpecificInfo and program_config_element (if present) SHALL be consistent with the configuration of the AAC audio stream.

5.3.3.1.1 AudioSampleEntry Box for MPEG-4 AAC [5.1-Channel]

- The syntax and values of the AudioSampleEntry box SHALL conform to MP4AudioSampleEntry (`mp4a') as defined in [MP4], and the following fields SHALL be set as defined:
 - channelcount = 6

For MPEG-4 AAC LC [5.1-channel], the (codingnamespecific)Box that extends the MP4AudioSampleEntry is the ESDBox defined in [MP4] that contains an ES_Descriptor

5.3.3.1.2 ESDBox

- The syntax and values for ES_Descriptor SHALL conform to [MPEG4S], and the fields of the ES_Descriptor SHALL be set to the following specified values. Descriptors other than those specified below SHALL NOT be used.
 - ES_ID = 0
 - streamDependenceFlag = 0
 - URL_Flag = 0
 - OCRstreamFlag = 0
 - streamPriority = 0
 - decConfigDescr = DecoderConfigDescriptor (see Section 5.3.3.1.3)
 - slConfigDescr = SLConfigDescriptor, predefined type 2

5.3.3.1.3 DecoderConfigDescriptor

- The syntax and values for DecoderConfigDescriptor SHALL conform to [MPEG4S], and the fields of this descriptor SHALL be set to the following specified values. In this descriptor, DecoderSpecificInfo SHALL always be used, and ProfileLevelIndicationIndexDescriptor SHALL NOT be used.
 - objectTypeIndication = 0x40 (Audio)
 - streamType = 0x05 (Audio Stream)
 - upStream = 0
 - decSpecificInfo = AudioSpecificConfig (see Section 5.3.3.1.4)

5.3.3.1.4 AudioSpecificConfig

- The syntax and values for AudioSpecificConfig SHALL conform to [AAC], and the fields of AudioSpecificConfig SHALL be set to the following specified values:
 - audioObjectType = 2 (AAC LC)
 - channelConfiguration = 0 or 6
 - GASpecificConfig (see Section 5.3.3.1.5)

• If the value of channelConfiguration for 5.1-channel stream is set to 0, a program_config_element that contains program configuration data SHALL be used to specify the composition of channel elements. See Section 5.3.3.1.6 for details on the program_config_element. Channel assignment SHALL NOT be changed within the audio stream that makes up a track.

5.3.3.1.5 GASpecificConfig

- The syntax and values for GASpecificConfig SHALL conform to [AAC], and the fields of GASpecificConfig SHALL be set to the following specified values:
 - frameLengthFlag = 0 (1024 lines IMDCT)
 - dependsOnCoreCoder = 0
 - extensionFlag = 0
 - program_config_element (see Section 5.3.3.1.6)

5.3.3.1.6 program_config_element

- The syntax and values for program_config_element() (PCE) SHALL conform to [AAC], and the following fields SHALL be set as defined:
 - element_instance_tag = 0
 - object_type = 1 (AAC LC)
 - num_front_channel_elements = 2
 - num_side_channel_elements = 0
 - num_back_channel_elements = 1
 - num_lfe_channel_elements = 1
 - num_assoc_data_elements = 0
 - num_valid_cc_elements = 0
 - mono_mixdown_present = 0
 - stereo_mixdown_present = 0
 - matrix_mixdown_idx_present = 0 or 1
 - if (matrix_mixdown_idx_present = = 1) {
 matrix_mixdown_idx = 0 to 3
 pseudo_surround_enable = 0 or 1
 - }
 - front_element_is_cpe[0] = 0
 - front_element_is_cpe[1] = 1
 - back_element_is_cpe[0] = 1
- The program_config_element() SHALL NOT be contained within the raw_data_block of the AAC stream.
- If a DECE CFF Container contains one or more 5.1-channel MPEG-4 AAC LC audio tracks, but does not contain a stereo audio track that acts as a companion to those 5.1 channel audio tracks, then

stereo_mixdown_present SHALL be TRUE, and associated parameters SHALL be implemented in the
program_config_element() as specified in [AAC].

5.3.3.2 MPEG-4 AAC LC [5.1-channel] Elementary Stream Constraints

5.3.3.2.1 General Encoding Constraints

MPEG-4 AAC [5.1-channel] elementary streams SHALL conform to the requirements of the MPEG-4 AAC profile at Level 4 as specified in [AAC] with the following restrictions:

- Only the MPEG-4 AAC LC object type SHALL be used.
- The maximum bit rate SHALL NOT exceed 960 Kbps.
- The elementary stream SHALL be a Raw Data stream. ADTS and ADIF SHALL NOT be used.
- The transform length of the IMDCT for AAC SHALL be 1024 samples for long and 128 for short blocks.
- The following parameters SHALL NOT change within the elementary stream:
 - Audio Object Type
 - Sampling Frequency
 - Channel Configuration
 - Bit Rate

5.3.3.2.2 Syntactic Elements

- The syntax and values for syntactic elements SHALL conform to [AAC]. The following elements SHALL NOT be present in an MPEG-4 AAC elementary stream:
 - coupling_channel_element (CCE)
- 5.3.3.2.2.1 Arrangement of Syntactic Elements
- Syntactic elements SHALL be arranged in the following order for the channel configurations below.
 - <SCE><CPE><LFE><FIL><TERM>... for 5.1-channels

Note: Angled brackets (<>) are delimiters for syntactic elements.

5.3.3.2.2.2 individual_channel_stream

- The syntax and values for individual_channel_stream SHALL conform to [AAC]. The following fields SHALL be set as defined:
 - gain_control_data_present = 0;

5.3.3.2.2.3 ics_info

- The syntax and values for ics_info SHALL conform to [AAC]. The following fields SHALL be set as defined:
 - predictor_data_present = 0;

5.3.3.2.2.4 Maximum Bitrate

The maximum bitrate of MPEG-4 AAC LC [5.1-Channel] elementary streams SHALL be calculated in accordance with the AAC buffer requirements as defined in ISO/IEC 14496-3:2009, section 4.5.3. Only the raw data stream SHALL be considered in determining the maximum bitrate (system-layer descriptors are excluded).

5.3.4 MPEG-4 HE AAC v2

5.3.4.1 Storage of MPEG-4 HE AAC v2 Elementary Streams

Storage of MPEG-4 HE AAC v2 elementary streams within a DECE CFF Container SHALL be according to [MP4]. The following requirements SHALL be met when storing MPEG-4 HE AAC v2 elementary streams in a DECE CFF Container.

- An audio sample SHALL consist of a single HE AAC v2 audio access unit.
- The parameter values of AudioSampleEntry, DecoderConfigDescriptor, and DecoderSpecificInfo SHALL be consistent with the configuration of the MPEG-4 HE AAC v2 audio stream.

5.3.4.1.1 AudioSampleEntry Box for MPEG-4 HE AAC v2

- The syntax and values of the AudioSampleEntry box SHALL conform to MP4AudioSampleEntry (`mp4a') defined in [MP4], and the following fields SHALL be set as defined:
 - channelcount = 1 (for mono or parametric stereo) or 2 (for stereo)

For MPEG-4 AAC, the (codingnamespecific)Box that extends the MP4AudioSampleEntry is the ESDBox defined in ISO 14496-14 [14], which contains an ES_Descriptor.

5.3.4.1.2 ESDBox

- The ESDBox contains an ES_Descriptor. The syntax and values for ES_Descriptor SHALL conform to [MPEG4S], and the fields of the ES_Descriptor SHALL be set to the following specified values. Descriptors other than those specified below SHALL NOT be used.
 - ES_ID = 0
 - streamDependenceFlag = 0

- URL_Flag = 0
- OCRstreamFlag = 0 (false)
- streamPriority = 0
- decConfigDescr = DecoderConfigDescriptor (see Section 5.3.4.1.3)
- slConfigDescr = SLConfigDescriptor, predefined type 2

5.3.4.1.3 DecoderConfigDescriptor

- The syntax and values for DecoderConfigDescriptor SHALL conform to [MPEG4S], and the fields of this descriptor SHALL be set to the following specified values. In this descriptor, DecoderSpecificInfo SHALL be used, and ProfileLevelIndicationIndexDescriptor SHALL NOT be used.
 - objectTypeIndication = 0x40 (Audio)
 - streamType = 0x05 (Audio Stream)
 - upStream = 0
 - decSpecificInfo = AudioSpecificConfig (see Section 5.3.4.1.4)

5.3.4.1.4 AudioSpecificConfig

- The syntax and values for AudioSpecificConfig SHALL conform to [AAC] and the fields of AudioSpecificConfig SHALL be set to the following specified values:
 - audioObjectType = 5 (SBR)
 - channelConfiguration = 1 (for mono or parametric stereo) or 2 (for stereo)
 - underlying audio object type = 2 (AAC LC)
 - GASpecificConfig (see Section 5.3.4.1.5)

This configuration uses explicit hierarchical signaling to indicate the use of the SBR coding tool, and implicit signaling to indicate the use of the PS coding tool.

5.3.4.1.5 GASpecificConfig

- The syntax and values for GASpecificConfig SHALL conform to [AAC], and the fields of GASpecificConfig SHALL be set to the following specified values.
 - frameLengthFlag = 0 (1024 lines IMDCT)
 - dependsOnCoreCoder = 0
 - extensionFlag = 0

5.3.4.2 MPEG-4 HE AAC v2 Elementary Stream Constraints

Note: MPEG-4 HE AAC v2 is the superset of MPEG-4 AAC, MPEG-4 HE AAC and MPEG-4 HE AAC v2.

5.3.4.2.1 General Encoding Constraints

The MPEG-4 HE AAC v2 elementary stream as defined in [AAC] SHALL conform to the requirements of the MPEG-4 HE AAC v2 Profile at Level 2, except as follows:

- The elementary stream MAY be encoded according to the MPEG-4 AAC, HE AAC or HE AAC v2 Profile. Use of the MPEG-4 HE AAC v2 profile is recommended.
- The audio SHALL be encoded in mono, parametric stereo or 2-channel stereo.
- The transform length of the IMDCT for AAC SHALL be 1024 samples for long and 128 for short blocks.
- The elementary stream SHALL be a Raw Data stream. ADTS and ADIF SHALL NOT be used.
- The following parameters SHALL NOT change within the elementary stream:
 - Audio Object Type
 - Sampling Frequency
 - Channel Configuration
 - Bit Rate

5.3.4.2.2 Syntactic Elements

- The syntax and values for syntactic elements SHALL conform to [AAC]. The following elements SHALL NOT be present in an MPEG-4 HE AAC v2 elementary stream:
 - coupling_channel_element (CCE)
 - program_config_element (PCE).
- 5.3.4.2.2.1 Arrangement of Syntactic Elements
- Syntactic elements SHALL be arranged in the following order for the channel configurations below.
 - <SCE><FIL><TERM>... for mono and parametric stereo
 - <CPE><FIL><TERM>... for stereo

5.3.4.2.2.2 ics_info

- The syntax and values for ics_info SHALL conform to [AAC]. The following fields SHALL be set as defined:
 - predictor_data_present = 0

5.3.4.2.2.3 Maximum Bitrate

The maximum bitrate of MPEG-4 HE AAC v2 elementary streams in a DECE CFF Container SHALL be calculated in accordance with the AAC buffer requirements as defined in ISO/IEC 14496-3:2009, section

4.5.3. Only the raw data stream SHALL be considered in determining the maximum bitrate (system-layer descriptors are excluded).

5.3.5 MPEG-4 HE AAC v2 with MPEG Surround

Note: MPEG-4 HE AAC v2 is the superset of MPEG-4 AAC, MPEG-4 HE AAC and MPEG-4 HE AAC v2.

5.3.5.1 Storage of MPEG-4 HE AAC v2 Elementary Streams with MPEG Surround

Storage of MPEG-4 HE AAC v2 elementary streams that contain MPEG Surround spatial audio data within a DECE CFF Container SHALL be according to [MP4] and [AAC]. The requirements defined in Section 5.3.4.1 SHALL be met when storing MPEG-4 HE AAC v2 elementary streams containing MPEG Surround spatial audio data in a DECE CFF Container. Additionally:

- The presence of MPEG Surround spatial audio data within an MPEG-4 AAC, HE AAC or HE AAC v2 elementary stream SHALL be indicated using explicit backward compatible signaling as specified in [AAC].
 - The mpsPresentFlag within the AudioSpecificConfig SHALL be set to 1.

5.3.5.2 MPEG-4 HE AAC v2 with MPEG Surround Elementary Stream Constraints

5.3.5.2.1 General Encoding Constraints

The elementary stream as defined in [AAC] and [MPS] SHALL be encoded according to the functionality defined in the MPEG-4 AAC, HE AAC or HE AAC v2 Profile at Level 2, in combination with the functionality defined in MPEG Surround Baseline Profile Level 4, with the following additional constraints:

- The audio SHALL be encoded in mono, parametric stereo or 2-channel stereo.
- The transform length of the IMDCT for AAC SHALL be 1024 samples for long and 128 for short blocks.
- The elementary stream SHALL be a Raw Data stream. ADTS and ADIF SHALL NOT be used.
- The following parameters SHALL NOT change within the elementary stream:
 - Audio Object Type
 - Sampling Frequency
 - Channel Configuration
 - Bit Rate
- The MPEG Surround payload data SHALL be embedded within the core elementary stream, as specified in [AAC] and SHALL NOT be carried in a separate audio track.

- The sampling frequency of the MPEG Surround payload data SHALL be equal to the sampling frequency of the core elementary stream.
- Separate fill elements SHALL be employed to embed the SBR/PS extension data elements sbr_extension_data() and the MPEG Surround spatial audio data SpatialFrame().
- The value of bsFrameLength SHALL be set to 15, 31 or 63, resulting in effective MPEG Surround frame lengths of 1024, 2048 or 4096 time domain samples respectively.
- All audio access units SHALL contain an extension payload of type EXT_SAC_DATA.
- The interval between occurrences of SpatialSpecificConfig in the bit-stream SHALL NOT exceed 500 ms. Within the corresponding SpatialFrame() the value of bsIndependencyFlag SHALL be set to one.
- To ensure consistent decoder behavior during trick play operations, the first AudioSample of each fragment SHALL contain the SpatialSpecificConfig structure. Within the corresponding SpatialFrame() the value of bsIndependencyFlag SHALL be set to one.

5.3.5.2.2 Syntactic Elements

- The syntax and values for syntactic elements SHALL conform to [AAC] and [MPS]. The following elements SHALL NOT be present in an MPEG-4 HE AAC v2 elementary stream that contains MPEG Surround data:
 - coupling_channel_element (CCE)
 - program_config_element (PCE).
- 5.3.5.2.2.1 Arrangement of Syntactic Elements
- Syntactic elements SHALL be arranged in the following order for the channel configurations below:
 - <SCE><FIL><TERM>... for mono and parametric stereo core audio streams
 - <CPE><FIL><TERM>... for stereo core audio streams

5.3.5.2.2.2 ics_info

- The syntax and values for ics_info SHALL conform to [AAC]. The following fields SHALL be set as defined:
 - predictor_data_present = 0

5.3.5.2.2.3 Maximum Bitrate

The maximum bitrate of MPEG-4 HE AAC v2 elementary streams that contain MPEG Surround spatial audio data SHALL be calculated in accordance with the AAC buffer requirements as defined in ISO/IEC 14496-

3:2009, section 4.5.3. Only the raw data stream SHALL be considered in determining the maximum bitrate (system-layer descriptors are excluded).

5.4 AC-3, Enhanced AC-3, MLP and DTS Format Timing Structure

Unlike the MPEG-4 audio formats, the DTS and Dolby formats do not overlap between frames. Synchronized frames represent a contiguous audio stream where each audio frame represents an equal size block of samples at a given sampling frequency. See Figure 5-2 for illustration.

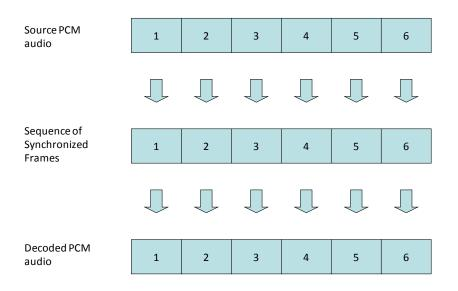


Figure 5-2 - Non-AAC bit-stream example

Additionally, unlike AAC audio formats, the DTS and Dolby formats do not require external metadata to set up the decoder, as they are fully contained in that regard. Descriptor data is provided, however, to provide information to the system without requiring access to the elementary stream, as the ES is typically encrypted in the DECE CFF Container.

5.5 Dolby Formats

5.5.1 AC-3 (Dolby Digital)

5.5.1.1 Storage of AC-3 Elementary Streams

Storage of AC-3 elementary streams within a DECE CFF Container SHALL be according to Annex F of [EAC3].

- An audio sample SHALL consist of a single AC-3 frame.
- Note that per Annex F of [EAC3] the audio stream can be encoded either "big endian" or "little endian" byte order. Big endian SHOULD be used.

5.5.1.1.1 AudioSampleEntry Box for AC-3

The syntax and values of the AudioSampleEntry box SHALL conform to AC3SampleEntry (`ac-3') as defined in Annex F of [EAC3]. The configuration of the AC-3 elementary stream is described in the AC3SpecificBox (`dac3') within AC3SampleEntry, as defined in Annex F of [EAC3]. For convenience the syntax and semantics of the AC3SpecificBox are replicated in Section 5.5.1.1.2.

5.5.1.1.2 AC3Specific Box

The syntax of the AC3SpecificBox is shown below:

```
Class AC3SpecificBox
{
    unsigned int(2) fscod;
    unsigned int(5) bsid;
    unsigned int(3) bsmod;
    unsigned int(3) acmod;
    unsigned int(1) lfeon;
    unsigned int(5) bit_rate_code;
    unsigned int(5) reserved = 0;
}
```

5.5.1.1.2.1 Semantics

The fscod, bsid, bsmod, acmod and lfeon fields have the same meaning and are set to the same value as the equivalent parameters in the AC-3 elementary stream. The bit_rate_code field is derived from the value of frmsizcod in the AC-3 bit-stream according to Table 5-2.

bit_rate_code	Nominal bit rate (kbit/s)
00000	32
00001	40
00010	48
00011	56
00100	64
00101	80
00110	96
00111	112
01000	128
01001	160
01010	192
01011	224
01100	256
01101	320
01110	384
01111	448
10000	512
10001	576
10010	640

Table 5-2 – bit_rate_code

The contents of the AC3SpecificBox SHALL NOT be used to configure or control the operation of an AC-3 audio decoder.

5.5.1.2 AC-3 Elementary Stream Constraints

AC-3 elementary streams SHALL comply with the syntax and semantics as specified in [EAC3], not including Annex E. Additional constraints on AC-3 audio streams are specified in this section.

5.5.1.2.1 General Encoding Constraints

AC-3 elementary streams SHALL be constrained as follows:

- An AC-3 elementary stream SHALL be encoded at a sample rate of 48 kHz.
- The minimum bit rate of an AC-3 elementary stream SHALL be 64x10³ bits/second.
- The maximum bit rate of an AC-3 elementary stream SHALL be 640x10³ bits/second.
- The following bit-stream parameters SHALL remain constant within an AC-3 elementary stream for the duration of an AC-3 audio track:
 - bsid
 - bsmod
 - acmod
 - lfeon
 - fscod
 - frmsizcod

5.5.1.2.2 AC-3 synchronization frame constraints

- AC-3 synchronization frames SHALL comply with the following constraints:
 - bsid bit-stream identification: This field SHALL be set to 1000b (8), or 110b (6) when the alternate bit-stream syntax described in Annex D of [EAC3] is used.
 - fscod sample rate code: This field SHALL be set to 00b (48kHz).
 - frmsizecod frame size code: This field SHALL be set to a value between 001000b to 100101b (64Kbps to 640Kbps).
 - acmod audio coding mode: All audio coding modes except dual mono (acmod = 000b) defined in Table 4-3 of [EAC3] are permitted.

5.5.1.2.3 Maximum Bitrate

The maximum bitrate of AC-3 elementary streams SHALL be calculated as the sample size divided by the duration.

Note: The minimum sample size for AC-3 is 256 bytes (64 Kbps) and the maximum sample size is 2560 bytes (640 Kbps). There will only be one size value for the whole track as the stream is CBR. The duration of the sample is 0.032 seconds.

5.5.2 Enhanced AC-3 (Dolby Digital Plus)

5.5.2.1 Storage of Enhanced AC-3 Elementary Streams

Storage of Enhanced AC-3 elementary streams within a DECE CFF Container SHALL be according to Annex F of [EAC3].

- An audio sample SHALL consist of the number of syncframes required to deliver six blocks of audio data from each substream in the Enhanced AC-3 elementary stream (defined as an Enhanced AC-3 Access Unit).
- The first syncframe of an audio sample SHALL be the syncframe that has a stream type value of 0 (independent) and a substream ID value of 0.
- For Enhanced AC-3 elementary streams that consist of syncframes containing fewer than 6 blocks of audio, the first syncframe of an audio sample SHALL be the syncframe that has a stream type value of 0 (independent), a substream ID value of 0, and has the "convsync" flag set to "1".
- Note that per Annex F of [EAC3] the audio stream can be encoded either "big endian" or "little endian" byte order. Big endian SHOULD be used.

5.5.2.1.1 AudioSampleEntry Box for Enhanced AC-3

The syntax and values of the AudioSampleEntry box SHALL conform to EC3SampleEntry (`ec-3') defined in Annex F of [EAC3]. The configuration of the Enhanced AC-3 elementary stream is described in the EC3SpecificBox (`dec3'), within EC3SampleEntry, as defined in Annex F of [EAC3]. For convenience the syntax and semantics of the EC3SpecificBox are replicated in Section 5.5.2.1.2.

5.5.2.1.2 EC3SpecificBox

The syntax and semantics of the EC3SpecificBox are shown below. The syntax shown is a simplified version of the full syntax defined in Annex F of [EAC3], as the Enhanced AC-3 encoding constraints specified in Section 5.5.2.2 restrict the number of independent substreams to 1, so only a single set of independent substream parameters is included in the EC3SpecificBox.

```
class EC3SpecificBox
{
   unsigned int(13) data_rate;
   unsigned int(3)
                     num_ind_sub;
   unsigned int(2)
                     fscod;
   unsigned int(5)
                     bsid;
   unsigned int(5)
                     bsmod;
   unsigned int(3)
                     acmod;
   unsigned int(1)
                     lfeon;
   unsigned int(3)
                     reserved = 0;
   unsigned int(4)
                     num_dep_sub;
   if (num_dep_sub > 0)
   {
      unsigned int(9) chan_loc;
   }
   else
   {
      unsigned int(1) reserved = 0;
   }
}
```

5.5.2.1.2.1 Semantics

- data_rate this field indicates the bit rate of the Enhanced AC-3 elementary stream in kbit/s. For Enhanced AC-3 elementary streams within a DECE CFF Container, the minimum value of this field is 32 and the maximum value of this field is 3024.
- num_ind_sub This field indicates the number of independent substreams that are present in the Enhanced AC-3 bit-stream. The value of this field is one less than the number of independent substreams present. For Enhanced AC-3 elementary streams within a DECE CFF Container, this field is always set to 0 (indicating that the Enhanced AC-3 elementary stream contains a single independent substream).

- fscod This field has the same meaning and is set to the same value as the fscod field in independent substream 0.
- bsid This field has the same meaning and is set to the same value as the bsid field in independent substream 0.
- bsmod This field has the same meaning and is set to the same value as the bsmod field in independent substream 0. If the bsmod field is not present in independent substream 0, this field SHALL be set to 0.
- acmod This field has the same meaning and is set to the same value as the acmod field in independent substream 0.
- Ifeon This field has the same meaning and is set to the same value as the Ifeon field in independent substream 0.
- num_dep_sub This field indicates the number of dependent substreams that are associated with
 independent substream 0. For Enhanced AC-3 elementary streams within a DECE CFF Container, this
 field MAY be set to 0 or 1.
- chan_loc If there is a dependent substream associated with independent substream, this bit field is used to identify channel locations beyond those identified using the acmod field that are present in the bit-stream. For each channel location or pair of channel locations present, the corresponding bit in the chan_loc bit field is set to "1", according to Table 5-3. This information is extracted from the chanmap field of the dependent substream.

Bit	Location
0	Lc/Rc pair
1	Lrs/Rrs pair
2	Cs
3	Ts
4	Lsd/Rsd pair
5	Lw/Rw pair
6	Lvh/Rvh pair
7	Cvh
8	LFE2

Table 5-3 – chan_loc field bit assignments

The contents of the EC3SpecificBox SHALL NOT be used to control the configuration or operation of an Enhanced AC-3 audio decoder.

5.5.2.2 Enhanced AC-3 Elementary Stream Constraints

Enhanced AC-3 elementary streams SHALL comply with the syntax and semantics as specified in [EAC3], including Annex E. Additional constraints on Enhanced AC-3 audio streams are specified in this section.

5.5.2.2.1 General Encoding Constraints

Enhanced AC-3 elementary streams SHALL be constrained as follows:

- An Enhanced AC-3 elementary stream SHALL be encoded at a sample rate of 48 kHz.
- The minimum bit rate of an Enhanced AC-3 elementary stream SHALL be 32x10³ bits/second.
- The maximum bit rate of an Enhanced AC-3 elementary stream SHALL be 3,024x10³ bits/second.
- An Enhanced AC-3 elementary stream SHALL always contain at least one independent substream (stream type 0) with a substream ID of 0. An Enhanced AC-3 elementary stream MAY also additionally contain one dependent substream (stream type 1).
- The following bit-stream parameters SHALL remain constant within an Enhanced AC-3 elementary stream for the duration of an Enhanced AC-3 track:
 - Number of independent substreams
 - Number of dependent substreams
 - Within independent substream 0:
 - O bsid
 - o bsmod
 - o acmod
 - o lfeon
 - o fscod
 - Within dependent substream 0:
 - o bsid
 - o acmod
 - o lfeon
 - o fscod
 - o chanmap

5.5.2.2.2 Independent substream 0 constraints

Independent substream 0 consists of a sequence of Enhanced AC-3 synchronization frames. These synchronization frames SHALL comply with the following constraints:

- bsid bit-stream identification: This field SHALL be set to 10000b (16).
- strmtyp stream type: This field SHALL be set to 00b (Stream Type 0 independent substream).
- substreamid substream identification: This field SHALL be set to 000b (substream ID = 0).

- fscod sample rate code: This field SHALL be set to 00b (48 kHz).
- acmod audio coding mode: All audio coding modes except dual mono (acmod=000b) defined in Table 4-3 of [EAC3] are permitted. Audio coding mode dual mono (acmod=000b) SHALL NOT be used.

5.5.2.2.3 Dependent substream constraints

Dependent substream 0 consists of a sequence of Enhanced AC-3 synchronization frames. These synchronization frames SHALL comply with the following constraints:

- bsid bit-stream identification: This field SHALL be set to 10000b (16).
- strmtyp stream type: This field SHALL be set to 01b (Stream Type 1 dependent substream).
- substreamid substream identification: This field SHALL be set to 000b (substream ID = 0).
- fscod sample rate code: This field SHALL be set to 00b (48 kHz).
- acmod audio coding mode: All audio coding modes except dual mono (acmod=000b) defined in Table 4-3 of [EAC3] are permitted. Audio coding mode dual mono (acmod=000b) SHALL NOT be used.

5.5.2.2.4 Substream configuration for delivery of more than 5.1 channels of audio

To deliver more than 5.1 channels of audio, both independent (Stream Type 0) and dependent (Stream Type 1) substreams are included in the Enhanced AC-3 elementary stream. The channel configuration of the complete elementary stream is defined by the acmod parameter carried in the independent substream, and the acmod and chanmap parameters carried in the dependent substream. The loudspeaker locations supported by Enhanced AC-3 are defined in [SMPTE428].

The following rules apply to channel numbers and substream use:

- When more than 5.1 channels of audio are to be delivered, independent substream 0 of an Enhanced AC-3 elementary stream SHALL be configured as a downmix of the complete program.
- Additional channels necessary to deliver up to 7.1 channels of audio SHALL be carried in dependent substream 0.

5.5.2.2.5 Maximum Bitrate

The maximum bitrate of Enhanced AC-3 elementary streams SHALL be calculated as the sample size divided by the duration.

Note: The minimum sample size of Enhanced AC-3 is 128 bytes (32 Kbps) and the maximum sample size is 12096 bytes (3024 Kbps). As there are always six blocks of audio data from every substream present in the sample, the duration of each sample is the same as AC-3 – 0.032 seconds.

5.5.3 MLP (Dolby TrueHD)

5.5.3.1 Storage of MLP elementary streams

Storage of MLP elementary streams within a DECE CFF Container SHALL be according to [MLPISO].

• An audio sample SHALL consist of a single MLP access unit as defined in [MLP].

5.5.3.1.1 AudioSampleEntry Box for MLP

The syntax and values of the AudioSampleEntry box SHALL conform to MLPSampleEntry (`mlpa') defined in [MLPISO].

Within MLPSampleEntry, the sampleRate field has been redefined as a single 32-bit integer value, rather than the 16.16 fixed-point field defined in the ISO base media file format. This enables explicit support for sampling frequencies greater than 48 kHz.

The configuration of the MLP elementary stream is described in the MLPSpecificBox ('dmlp'), within MLPSampleEntry, as described in [MLPISO]. For convenience the syntax and semantics of the MLPSpecificBox are replicated in Section 5.5.3.1.2.

5.5.3.1.2 MLPSpecificBox

The syntax and semantics of the MLPSpecificBox are shown below:

```
Class MLPSpecificBox
```

```
{
    unsigned int(32) format_info;
    unsigned int(15) peak_data_rate;
    unsigned int(1) reserved = 0;
    unsigned int(32) reserved = 0;
}
```

5.5.3.1.2.1 Semantics

- format_info This field has the same meaning and is set to the same value as the format_info field in the MLP bit-stream.
- peak_data_rate This field has the same meaning and is set to the same value as the
 peak_data_rate field in the MLP bit-stream.

The contents of the MLPSpecificBox SHALL NOT be used to control the configuration or operation of an MLP audio decoder.

5.5.3.2 MLP Elementary Stream Constraints

MLP elementary streams SHALL comply with the syntax and semantics as specified in [MLP]. Additional constraints on MLP audio streams are specified in this section.

5.5.3.2.1 General Encoding Constraints

MLP elementary streams SHALL be constrained as follows:

- All MLP elementary streams SHALL comply with MLP Form B syntax, and the stream type SHALL be FBA streams.
- A MLP elementary stream SHALL be encoded at a sample rate of 48 kHz or 96 kHz.
- The sample rate of all substreams within the MLP bit-stream SHALL be identical.
- The maximum bit rate of a MLP elementary stream SHALL be 18.0x10⁶ bits/second.
- The following parameters SHALL remain constant within an MLP elementary stream for the duration of an MLP audio track.
 - audio_sampling_frequency sampling frequency
 - substreams number of MLP substreams
 - min_chan and max_chan in each substream number of channels
 - 6ch_source_format and 8ch_source_format audio channel assignment
 - substream_info substream configuration

5.5.3.2.2 MLP access unit constraints

- Sample rate The sample rate SHALL be identical on all channels.
- Sampling phase The sampling phase SHALL be simultaneous for all channels.
- Wordsize The quantization of source data and of coded data MAY be different. The quantization of coded data is always 24 bits. When the quantization of source data is fewer than 24 bits, the source data is padded to 24 bits by adding bits of ZERO as the least significant bit(s).
- 2-ch decoder support The stream SHALL include support for a 2-ch decoder.
- 6-ch decoder support The stream SHALL include support for a 6-ch decoder when the total stream contains more than 6 channels.
- 8-ch decoder support The stream SHALL include support for an 8-ch decoder.

5.5.3.2.3 Loudspeaker Assignments

The MLP elementary stream supports 2-channel, 6-channel and 8-channel presentations. Loudspeaker layout options are described for each presentation in the stream. Please refer to Appendix E of "Meridian

Lossless Packing - Technical Reference for FBA and FBB streams" Version 1.0. The loudspeaker locations supported by MLP are defined in [SMPTE428].

5.5.3.2.4 Maximum Bitrate

The maximum bitrate of MLP elementary streams SHALL be calculated according to MLP Tech Ref [MLP] Section 8.8.1.

5.6 DTS Formats

5.6.1 Storage of DTS elementary streams

Storage of DTS formats within a DECE CFF Container SHALL be according to this specification.

• An audio sample SHALL consist of a single DTS audio frame, as defined in [DTS].

5.6.1.1 AudioSampleEntry Box for DTS Formats

The syntax and values of the AudioSampleEntry Box SHALL conform to DTSSampleEntry.

The parameter sampleRate SHALL be set to either the sampling frequency indicated by SFREQ in the core substream or to the frequency represented by the parameter nuRefClockCode in the extension substream.

The configuration of the DTS elementary stream is described in the DTSSpecificBox ('ddts'), within DTSSampleEntry. The syntax and semantics of the DTSSpecificBox are defined in the following section.

The parameter channelcount SHALL be set to the number of decodable output channels in basic playback, as described in the ('ddts') configuration box.

5.6.1.2 DTSSpecificBox

The syntax and semantics of the DTSSpecificBox are shown below.

```
class DTSSpecificBox
{
  unsigned int(32) size;
                                //Box.size
  unsigned char[4] type=`ddts';
                                //Box.type
  unsigned int(32) DTSSamplingFrequency;
  unsigned int(32) maxBitrate;
  unsigned int(32) avgBitrate;
  unsigned char
                   reserved = 0;
                                  // 0=512, 1=1024, 2=2048, 3=4096
  bit(2) FrameDuration;
  bit(5) StreamConstruction;
                                  // Table 5-4
  bit(1) CoreLFEPresent;
                                  // 0=none; 1=LFE exists
  bit(6) CoreLayout;
                                  // Table 5-5
  bit(14) CoreSize;
                                  // FSIZE, Not to exceed 4064 bytes
  bit(1) StereoDownmix
                                  // 0=none; 1=emb. downmix present
  bit(3) RepresentationType; // Table 5-6
                                  // Table 5-7
  bit(16) ChannelLayout;
  bit(8) reserved = 0;
```

```
}
```

5.6.1.2.1 Semantics

- DTSSamplingFrequency The maximum sampling frequency stored in the compressed audio stream.
- maxBitrate The peak bit rate, in bits per second, of the audio elementary stream for the duration of the track. The calculated value will be rounded up to the nearest integer.
- avgBitrate The average bit rate, in bits per second, of the audio elementary stream for the duration of the track. The calculated value will be rounded up to the nearest integer.
- FrameDuration This code represents the number of audio samples decoded in a complete audio access unit at DTSSamplingFrequency.

- CoreLayout This parameter is identical to the DTS Core substream header parameter AMODE [DTS] and represents the channel layout of the core substream prior to applying any information stored in any extension substream. See Table 5-5. If no core substream exists, this parameter SHALL be ignored.
- CoreLFEPresent Indicates the presence of an LFE channel in the core. If no core exists, this value SHALL be ignored.
- StreamConstructon Provides complete information on the existence and of location of extensions in any synchronized frame. See Table 5-4.
- ChannelLayout This parameter is identical to nuSpkrActivitymask defined in the extension substream header [DTS]. This 16-bit parameter that provides complete information on channels coded in the audio stream including core and extensions. See Table 5-7. The binary masks of the channels present in the stream are added together to create ChannelLayout.
- StereoDownmix Indicates the presence of an embedded stereo downmix in the stream. This parameter is not valid for stereo or mono streams.
- CoreSize This parameter is derived from FSIZE in the core substream header [DTS] and it represents a core frame payload in bytes. In the case where an extension substream exists in an access unit, this represents the size of the core frame payload only. This simplifies extraction of just the core substream for decoding or exporting on interfaces such as S/PDIF. The value of CoreSize will always be less than or equal to 4064 bytes.

In the case when CoreSize=0, CoreLayout and CoreLFEPresent SHALL be ignored. ChannelLayout will be used to determine channel configuration.

RepresentationType - This parameter is derived from the value for nuRepresentationtype in the substream header [DTS]. This indicates special properties of the audio presentation. See Table 5-6. This parameter is only valid when all flags in ChannelLayout are set to 0. If ChannelLayout ≠ 0, this value SHALL be ignored.

StreamConstruction	Core substream Extension substream			eam					
	Core	ХСН	X96	XXCH	XXCH	X96	XBR	XLL	LBR
1	✓								
2	✓	✓							
3	✓			1					
4	1		~						
5	~				~				
6	~						~		
7	✓	✓					~		
8	✓			~			~		
9	✓				~		~		
10	✓					✓			
11	✓	✓				✓			
12	✓			~		✓			
13	✓				~	✓			
14	✓							~	
15	√	✓						1	
16	✓		✓					~	
17								~	
18									~

Table 5-4 – StreamConstruction

Table 5-5 – CoreLayout

CoreLayout	Description
0	Mono (1/0)
2	Stereo (2/0)
4	LT, RT (2/0)
5	L, C, R (3/0)
7	L, C, R, S (3/1)

CoreLayout	Description
6	L, R, S (2/1)
8	L, R. LS, RS (2/2)
9	L, C, R, LS, RS (3/2)

 Table 5-6 - RepresentationType

RepresentationType	Description
000b	Audio asset designated for mixing with another audio asset
001b	Reserved
010b	Lt/Rt Encoded for matrix surround decoding; it implies that total number of encoded channels is 2
011b	Audio processed for headphone playback; it implies that total number of encoded channels is 2
100b	Not Applicable
101b- 111b	Reserved

Notation	Loudspeaker Location Description	Bit Masks	Number of Channels
С	Center in front of listener	0x0001	1
LR	Left/Right in front	0x0002	2
LsRs	Left/Right surround on side in rear	0x0004	2
LFE1	Low frequency effects subwoofer	0x0008	1
Cs	Center surround in rear	0x0010	1
LhRh	Left/Right height in front	0x0020	2
LsrRsr	Left/Right surround in rear	0x0040	2
Ch	Center Height in front	0x0080	1
Oh	Over the listener's head	0x0100	1
LcRc	Between left/right and center in front	0x0200	2
LwRw	Left/Right on side in front	0x0400	2
LssRss	Left/Right surround on side	0x0800	2
LFE2	Second low frequency effects subwoofer	0x1000	1
LhsRhs	Left/Right height on side	0x2000	2
Chr	Center height in rear	0x4000	1
LhrRhr	Left/Right height in rear	0x8000	2

Table 5-7 – ChannelLayout

5.6.2 Restrictions on DTS Formats

This section describes the restrictions that SHALL be applied to the DTS formats encapsulated in a DECE CFF Container.

5.6.2.1 General constraints

The following conditions SHALL NOT change in a DTS audio stream or a Core substream:

- Duration of Synchronized Frame
- Bit Rate
- Sampling Frequency

- Audio Channel Arrangement
- Low Frequency Effects flag
- Extension assignment

The following conditions SHALL NOT change in an Extension substream:

- Duration of Synchronized Frame
- Sampling Frequency
- Audio Channel Arrangement
- Low Frequency Effects flag
- Embedded stereo flag
- Extensions assignment defined in StreamConstruction

5.6.2.2 Maximum Bitrate

The maximum bitrate of DTS elementary streams SHALL be calculated from a single audio frame (one sample), by dividing the size in bits of the largest sample by the time duration of that sample.

Note: maximum bitrate is represented in the DTSSampleEntry as maxBitrate. This is a 32-bit integer value represented in bits/second and is calculated only from the audio elementary stream, excluding any and all other ISOBMFF constructions. The value is calculated using floating point arithmetic and any fractional remainder in the calculation is rounded up to the integer portion of the result and that integer is used to represent the value.

6 Subtitle Elementary Streams

6.1 Overview

This chapter defines the CFF subtitle elementary stream format, how it is stored in a DECE CFF Container as a track, and how it is synchronized and presented in combination with video.

The term "subtitle" in this document is used to mean a visual presentation that is provided synchronized with video and audio tracks. Subtitles are presented for various purposes including dialog language translation, content description, "closed captions" for deaf and hard of hearing, and other purposes.

Subtitle tracks are defined with a new media type and media handler, comparable to audio and video media types and handlers. Subtitle tracks use a similar method to store and access timed "samples" that span durations on the Movie timeline and synchronize with other tracks selected for presentation on that timeline using the basic media track synchronization method of ISO Base Media File Format.

CFF subtitles are defined using the Timed Text Markup Language (TTML), as defined by the [SMPTE-TT] standard, which is derived from the W3C "Timed Text Markup Language" [W3C-TT] standard. With this approach, [SMPTE-TT] XML documents control the presentation of subtitles during their sample duration, analogous to the way an ISO media file audio sample contains a sync frame or access unit of audio samples and presentation information specific to each audio codec that control the decoding and presentation of the contained audio samples during the longer duration of the ISO media file sample.

The [W3C-TT] standard is an XML markup language-primarily designed for the presentation and interchange of character coded text using font sets (text subtitles). The [SMPTE-TT] standard extends the [W3C-TT] standard to support the presentation of stored bitmapped images (image subtitles) and to support the storage of data streams for legacy subtitle and caption formats (e.g. CEA-608).

Text and image subtitles each have advantages for subtitle storage and presentation, so it is useful to have one common subtitling format that is capable of providing either a text subtitle stream or an image subtitle stream.

Advantages of text subtitling include:

- Text subtitles require minimal size and bandwidth
- Devices can present text subtitles with different styles, sizes, and layouts for different displays, viewing conditions and user preferences
- Text subtitles can be converted to speech and tactile readouts (for visually impaired)\
- Text subtitles are searchable

Advantages of image subtitling include:

• Image subtitles enable publishers to fully control presentation of characters (including glyphs, character layout, size, overlay etc.)

- Image subtitles enable publishers to add graphical elements and effects to presentation
- Image subtitles provide a consistent subtitling presentation across all playback environments

CFF subtitle tracks can be either text subtitle tracks or image subtitle tracks i.e. the mixing of text and image subtitles within one track is not supported.

In order to optimize streaming, progressive playback, and random access user navigation of video and subtitles, this specification defines how [SMPTE-TT] documents are stored as multiple documents in an ISO Base Media Track and how, in the case of an image subtitle track, associated image files are stored as multiple files in an ISO Base Media Track. Image files are stored separately as Items in each sample and referenced from an adjacent [SMPTE-TT] document in order to limit the maximum size of each document, which will decrease download time and player memory requirements.

6.2 CFF-TT Document Format

CFF-TT documents SHALL conform to the SMPTE Timed Text specification [SMPTE-TT], with the additional constraints defined in this specification.

6.2.1 CFF-TT Text Encoding

CFF-TT documents SHALL use UTF-8 character encoding as specified in [UNICODE]. All Unicode Code Points contained within CFF-TT documents SHALL be interpreted as defined in [UNICODE].

6.2.2 CFF Timed Text Profiles

The [SMPTE-TT] format provides a means for specifying a collection of mandatory and optional features and extensions that must or might be supported. This collection is referred to as a Timed Text Profile. In order to facilitate interoperability, this specification defines the CFF Timed Text Profiles derived from the SMPTE TT Profile defined in [SMPTE-TT].

Two Timed Text Profiles are defined by this specification – text and image. CFF-TT documents SHALL conform to either the text profile (see Section 6.2.2.4) or image profile (see Section 6.2.2.5). Note that the mixing of text and image subtitles within one CFF-TT document is not supported.

6.2.2.1 CFF TTML Extension - forcedDisplayMode

The forcedDisplayMode TTML extension is defined to support the signaling of a block of subtitle content that is identified as "Forced" subtitle content. "Forced" subtitle content is subtitle content that represents audio (e.g. foreign language) or text (e.g. a sign) that is not translated in the audio/video presentation.

6.2.2.1.1 XML Namespace

http://www.decellc.org/schema/2012/01/cff-tt-meta

The recommended prefix for this namespace is "cff:".

6.2.2.1.2 XML Definition

Values:	false true
Initial:	false
Applies to:	body, div, p, region, span
Inherited:	yes
Percentages:	N/A
Animatable:	discrete

Note: Although the forcedDisplayMode attribute, like all the TTML style attributes, has no defined semantics on a
 content element, forcedDisplayMode will apply to a
 content element if it is either defined on an ancestor content element of the
 content element or it is applied to a region element corresponding to a region that the
 content element is being flowed into.

The forcedDisplayMode TTML extension is an xs:Boolean datatype attribute.

6.2.2.1.3 XML Schema Document

```
URI reference: cff-tt-meta-{DMEDIA_VERSION_POINTS}.xsd
```

Notes:

- {DMEDIA_VERSION_POINTS} is a parameter, defined in Annex E.
- In any case where the XML schema document conflicts with this specification, this specification is authoritative.

6.2.2.1.4 XML Example Snippet

<div>

This subtitle is forced.

</div>

6.2.2.2 CFF TTML Extension – progressivelyDecodable

The progressivelyDecodable TTML extension is defined to support the signaling of whether the document can be progressively decoded. When set to true, this extension signals that the document has been designed to be progressively decodable by a client. Elements within a progressively decodable document SHALL comply with the following requirements:

1. no content element within the document references any elements lexically or temporally defined in the document after that element

2. all elements are placed lexically in temporal order according to their resolved begin time.

Notes:

- Elements with identical resolved begin times need to be in the order desired for flow.
- A progressively decodable document might constrain the placement and use of <div>, <region> and that contain time attributes.
- A progressively decodable document might constrain the use of <set>.

6.2.2.2.1 XML Namespace

http://www.decellc.org/schema/2012/01/cff-tt-meta

The recommended prefix for this namespace is "cff:".

6.2.2.2.2 XML Definition

Values:	false true
Initial:	false
Applies to:	tt
Inherited:	no
Percentages:	N/A
Animatable:	N/A

The progressivelyDecodable TTML extension is an xs: Boolean datatype attribute.

6.2.2.3 XML Schema Document

```
URI reference: cff-tt-meta-{DMEDIA_VERSION_POINTS}.xsd
```

Notes:

- {DMEDIA_VERSION_POINTS} is a parameter, defined in Annex E.
- In any case where the XML schema document conflicts with this specification, this specification is authoritative.

6.2.2.2.4 XML Example Snippet

```
<tt
```

```
xmlns="http://www.w3.org/ns/ttml"
```

xmlns:ttm="http://www.w3.org/ns/ttml#metadata"

xmlns:tts="http://www.w3.org/ns/ttml#styling"

```
xmlns:ttp="http://www.w3.org/ns/ttml#parameter"
```

xmlns:xsi="http://www.w3.org/2001/XMLSchema-instance"

xmlns:cff="http://www.decellc.org/schema/2012/01/cff-tt-meta"

xsi:schemaLocation="http://www.w3.org/ns/ttml cff-tt-text-ttafl-dfxp-{DMEDIA_VERSION_POINTS}.xsd

```
http://www.decellc.org/schema/2012/01/cff-tt-meta cff-tt-meta-
{DMEDIA_VERSION_POINTS}.xsd"
```

```
xml:lang="es"
ttp:frameRate="24"
ttp:frameRateMultiplier="1000 1001"
ttp:timeBase="media"
cff:progressivelyDecodable="true"
```

Note:

>

• {DMEDIA_VERSION_POINTS} is a parameter, defined in Annex E.

6.2.2.3 General Profile Restrictions

The following TTML restrictions SHALL apply to all CFF Timed Text documents.

6.2.2.3.1 Feature Restrictions

Table 6-1 - CFF General TTML Feature Restrictions

FEATURE	CONSTRAINT
#cellResolution	SHALL NOT be used.
#clockMode	SHALL NOT be used.
#color	Note: As required in [SMPTE-TT], the initial value of tts:color is "white".
#dropMode	SHALL NOT be used.
#extent-region	• The maximum size SHALL be specified and SHALL be smaller than or equal to the root container.
	• regions presented in the same Subtitle Event SHALL NOT overlap (see Section 6.6 for a definition of "Subtitle Event" and Section 6.2.2.3.2 for a definition of when a region is "presented").

	• If present on the <tt> element, tts:extent SHALL be equal to the width and height parameters of the subtitle track Track Header Box (`tkhd').</tt>
#extent-root	• If not specified, the spatial extent of the root container is as defined in Section 6.2.3.
	• If unit of measure px (pixel) length values are used in the CFF-TT document, then tts:extent SHALL be present on the <tt> element and comply with the constraint defined above.</tt>
#frameRate	• If specified, ttp:frameRate and ttp:frameRateMultiplier attributes SHALL collectively match the frame rate of the video track in the DECE CFF Container.
	• If not specified, the frame rate SHALL be the frame rate of the video track in the DECE CFF Container.
#frameRateMultiplier	• If specified, ttp:frameRate and ttp:frameRateMultiplier attributes SHALL collectively match the frame rate of the video track in the DECE CFF Container.
	• If not specified, the frame rate SHALL be the frame rate of the video track in the DECE CFF Container.
#length	The unit of measure px (pixel) SHALL be the same unit of measure as that used for the width and height parameters of the subtitle track's Track Header Box (`tkhd').
#length-cell	SHALL NOT be used.
#length-negative	SHALL NOT be used.
#length-percentage	The "pixel" value equated with any "percentage" length value SHALL be a pixel on the CFF-TT Coordinate System. To calculate the pixel, the "round to nearest" rounding algorithm SHALL be utilized with the "round half-up" tie break rule applied.
	Note: see Section 6.2.3 for more details on the CFF-TT Coordinate System.
#markerMode	SHALL NOT be used.

	• regions SHALL be contained within the root container.
#origin	• regions presented in the same Subtitle Event SHALL NOT overlap (see Section 6.6 for a definition of "Subtitle Event" and Section 6.2.2.3.2 for a definition of when a region is "presented").
	Note: per the #length-cell restriction defined above, it is prohibited to use "c" (cell) scalar unit representations.
#overflow	SHALL NOT be used.
<pre>#pixelAspectRatio</pre>	SHALL NOT be used
#subFrameRate	SHALL NOT be used.
#tickRate	 •if specified, ttp:tickRate SHALL be set to the same value as that of the timescale parameter in the subtitle track's Media Header Box ('mdhd'). • if #time-offset-with-ticks expressions timeExpression values are used in the CFF-TT document, ttp:tickRate SHALL be present on the <tt> element and comply with the constraint defined above.</tt>
#timeBase-clock	SHALL NOT be used.
#timeBase-media	timeBase SHALL be "media" where time zero is the start of the subtitle track decode time on the media timeline. Note that time zero does not reset with every subtitle fragment and media time is accumulated across subtitle fragments.
#timeBase-smpte	SHALL NOT be used.
	• The same syntax (clock-time or offset-time) SHOULD be used throughout the CFF-TT document.
	• Explicitly defined timing SHALL NOT extend beyond the time span of the CFF-TT document's subtitle sample on the ISO media timeline.
#timing	•Note: #time-offset-with-frames expressions are translated to media time with the following equation (where M is the media time in seconds): M = 60 ² × hours + 60 × minutes + seconds + (frames
	\div (ttp: frameRateMultiplier \times ttp: frameRate))
	• Note: <pre>#time-offset-with-ticks expressions are calculated from media time with the following equation (where M is the media time in seconds):</pre>
	$Tick = ceiling(M \times ttp:tickRate)$

6.2.2.3.2 Element Restrictions

ELEMENT	CONSTRAINT
region	Number of regions presented in the same Subtitle Event SHALL be <=4 (see Section 6.6 for a definition of Subtitle Event).
	A region SHALL be considered "presented" if all three of the following are true:
	1) The region does not have a tts:opacity="0.0" (note that "1.0" is the default value of the tts:opacity attribute)
	2) The region does not have a tts:display="none" (note that "auto" is the default value of the tts:display attribute)
	3) content is selected into the region at the time of the Subtitle Event or the region has a tts:showBackground="always" (note that "always" is the default value of the tts:showBackground attribute).
tt	The <tt> element SHALL include an xmlns attribute with "http://www.w3.org/ns/ttml"</tt>

Table 6-2 - CFF General TTML Element Restrictions

6.2.2.3.3 Attribute Restrictions

ELEMENT	CONSTRAINT
xml:lang	If specified, the xml:lang attribute SHALL match the Subtitle/Language Required Metadata (see Section 2.1.2.1). Note: xml:lang MAY be set to an empty string.

6.2.2.4 Text Subtitle Profile

6.2.2.4.1 XML Schema Document

URI reference: "cff-tt-text-ttaf1-dfxp-{DMEDIA_VERSION_POINTS}.xsd"

Notes:

• {DMEDIA_VERSION_POINTS} is a parameter, defined in Annex E. Note: In any case where the XML schema document conflicts with this specification, this specification is authoritative.

6.2.2.4.2 xsi:schemaLocation

CFF Timed Text documents contained within a text subtitle track SHOULD have an xsi:schemaLocation attribute defined on the <tt> element.

The value of this xsi:schemaLocation attribute is to be set as follows:

- "http://www.w3.org/ns/ttml cff-tt-text-ttaf1-dfxp-{DMEDIA_VERSION_POINTS}.xsd" SHOULD be included.
- If the forcedDisplayMode extension defined in Section 6.2.2.1 or the progressivelyDecodable extension defined in Section 6.2.2.2 is used in the document, "http://www.decellc.org/schema/2012/01/cff-tt-meta cff-tt-meta-{DMEDIA_VERSION_POINTS}.xsd" SHOULD be included.
- The built-in XML Schema namespaces "http://www.w3.org/2001/XMLSchema" and "http://www.w3.org/2001/XMLSchema-instance" and any namespace declaration which has a prefix beginning with the three-letter sequence "xml" SHOULD NOT be included.
- All other schemas for all the namespaces declared in the document SHOULD be included with the following exception: if a schema defines multiple namespaces, it SHOULD only be present in the xsi:schemaLocation once (for example, only ...ns/ttml is recommended to be included, not both ...ns/ttml and ...ns/ttml#style).

Note: {DMEDIA_VERSION_POINTS} is a parameter, defined in Annex E.

6.2.2.4.3 Feature restrictions

In addition to the restrictions defined in Section 6.2.2.3.1, the following TTML restrictions SHALL apply to CFF Timed Text documents contained within a text subtitle track.

FEATURE	CONSTRAINT
#extent- region	 length expressions SHALL use "px" (pixel) scalar units or "percentage" representation. "em" (typography unit of measure) SHALL NOT be used. Note: per the #length-cell restriction defined in Table 6-1, it is prohibited to use "c" (cell) scalar unit representations. SHOULD be large enough for text content layout without clipping in accordance with the Hypothetical Render Model defined in Section 6.6.4.2.
#fontFamily	 A tts:fontFamily of either "monospaceSerif" or "proportionalSansSerif" SHOULD be specified for all presented text content. A tts:fontFamily of "default" SHALL be equivalent to "monospaceSerif".
#fontSize- anamorphic	SHALL NOT be used.

 Table 6-4 - CFF Text Subtitle TTML Feature Restrictions

#origin	"em" (typography unit of measure) SHALL NOT be used.
	Note: per the #length-cell restriction defined above, it is prohibited to use "c" (cell) scalar unit representations.
#profile	A document SHALL contain a ttp:profile element under the <head> element, where the use attribute of that element is specified "http://www.decellc.org/profile/cff-tt- text-{DMEDIA_VERSION_POINTS}". Note: {DMEDIA_VERSION_POINTS} is a parameter, defined in Annex E.</head>
#textOutline	If specified, the border thickness SHALL be 10% or less than the associated font size.
<pre>#textOutline -blurred</pre>	SHALL NOT be used.

6.2.2.4.4 SMPTE Extension Restrictions

Table 6-5 - CFF Text Subtitle TTML SMPTE Extension Restrictions

EXTENSION	CONSTRAINT
#backgroundImage	SHALL NOT be used.
#backgroundImageHorizontal	SHALL NOT be used.
#backgroundImageVertical	SHALL NOT be used.
#image	SHALL NOT be used.

6.2.2.5 Image Subtitle Profile

6.2.2.5.1 XML Schema Document

URI reference: "cff-tt-image-ttaf1-dfxp-{DMEDIA_VERSION_POINTS}.xsd"

URI reference: "cff-tt-image-smpte-tt-{DMEDIA_VERSION_POINTS}.xsd"

Notes:

- {DMEDIA_VERSION_POINTS} is a parameter, defined in Annex E.
- In any case where the XML schema document conflicts with this specification, this specification is authoritative.

6.2.2.5.2 xsi:schemaLocation

CFF Timed Text documents contained within an image subtitle track SHOULD have an `xsi:schemaLocation' attribute defined on the `<tt>' element. The value of this xsi:schemaLocation attribute is to be set as follows:

- "http://www.w3.org/ns/ttml cff-tt-image-ttaf1-dfxp-{DMEDIA_VERSION_POINTS}.xsd" and http://www.smpte-ra.org/schemas/2052-1/2010/smpte-ttcff-tt-image-smpte-tt-{DMEDIA_VERSION_POINTS}.xsd" SHOULD be included.
- If the forcedDisplayMode extension defined in Section 6.2.2.1 or the progressivelyDecodable extension defined in Section 6.2.2.2 is used in the document, "http://www.decellc.org/schema/2012/01/cff-tt-meta cff-tt-meta-{DMEDIA_VERSION_POINTS}.xsd" SHOULD be included.
- The built-in XML Schema namespaces "http://www.w3.org/2001/XMLSchema" and "http://www.w3.org/2001/XMLSchema-instance" and any namespace declaration which has a prefix beginning with the three-letter sequence "xml" SHOULD NOT be included.
- All other schemas for all the namespaces declared in the document SHOULD be included with the following exception: if a schema defines multiple namespaces, it SHOULD only be present in the xsi:schemaLocation once (for example, only ...ns/ttml is recommended to be included, not both ...ns/ttml and ...ns/ttml#style).

Note: {DMEDIA_VERSION_POINTS} is a parameter, defined in Annex E.

6.2.2.5.3 Feature Restrictions

In addition to the restrictions defined in Section 6.2.2.3.1, the following TTML restrictions SHALL apply to CFF Timed Text documents contained within an image subtitle track.

FEATURE	CONSTRAINT
#bidi	SHALL NOT be used.
#color	SHALL NOT be used.
#content	, , SHALL NOT be used.
#direction	SHALL NOT be used.
#displayAlign	SHALL NOT be used.
#fontFamily	SHALL NOT be used.
#fontSize	SHALL NOT be used.
#fontStyle	SHALL NOT be used.

Table 6-6 - CFF Image Subtitle TTML Feature Restrictions

#fontWeight	SHALL NOT be used.
#length-em	SHALL NOT be used.
<pre>#lineBreak-uax14</pre>	SHALL NOT be used.
#lineHeight	SHALL NOT be used.
#nested-div	SHALL NOT be used.
#nested-span	SHALL NOT be used.
#padding	SHALL NOT be used.
#profile	A document SHALL contain a ttp:profile element where the use attribute of that element is specified "http://www.decellc.org/profile/cff-tt-image- {DMEDIA_VERSION_POINTS}". Note: {DMEDIA_VERSION_POINTS} is a parameter, defined in Annex E.
#textAlign	SHALL NOT be used.
#textDecoration	SHALL NOT be used.
#textOutline	SHALL NOT be used.
#wrapOption	SHALL NOT be used.
#writingMode-vertical	SHALL NOT be used.

6.2.2.5.4 Element Restrictions

Table 6-7 – CFF Image Subtitle TTML Element Restrictions

ELEMENT	CONSTRAINT
div	If a smpte:backgroundImage attribute is applied to a <div>, the width and height of the region extent associated with the <div> SHALL equate to the width and height of the image source referenced by the smpte:backgroundImage. Note: see the #length-percentage constraint in Table 6-1 for</div></div>
	more information on equating a "percentage" length representation of a region to pixels in the image source referenced by the smpte:backgroundImage.
region	For each Subtitle Event, there SHALL be at most one <div> with the smpte:backgroundImage attribute applied associated with any "presented" region (see Section 6.6 for a definition of "Subtitle Event" and Section 6.2.2.3.2 for a</div>

definition of when a region is "presented).

6.2.2.5.5 SMPTE Extension Restrictions

EXTENSION	CONSTRAINT
#backgroundImageHorizontal	SHALL NOT be used. Note: the smpte:backgroundImage attribute remains available for use.
#backgroundImageVertical	SHALL NOT be used. Note: the smpte:backgroundImage attribute remains available for use.
#image	<pre>smpte:image> SHALL NOT be used.</pre>

Table 6-8 - CFF Image Subtitle TTML SMPTE Extension Restrictions

6.2.3 CFF-TT Coordinate System

The root container origin SHALL be "0 0". The spatial extent of the root container CFF-TT root container SHALL be equal to the width and height specified in the CFF-TT document Track Header Box (which is equal to the width and height of the video track). In addition, the matrix values in the video and subtitle track headers are the default value. The position of the subtitle display region is determined on the notional 'square' (uniform) grid defined by the subtitle track header width and height values. The display region `tts:origin' values determine the position, and the `tts:extent' values determine the size of the region. Figure 6-1 illustrates an example of the subtitle display region position.

Note: Subtitles can only be placed within the encoded video active picture area. If subtitles need to be placed over black matting areas, the additional matting areas need to be considered an integral part of the video encoding and included within the video active picture area for encoding.

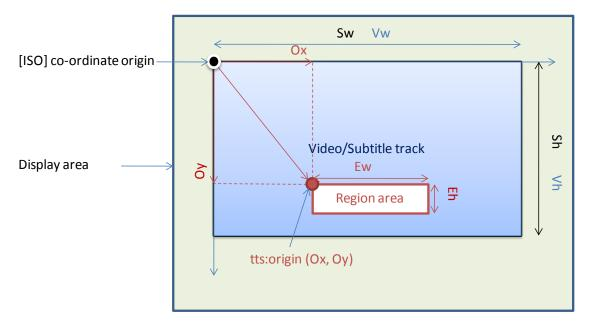


Figure 6-1 – Example of subtitle display region position

In Figure 6-1, the parameters are denoted as follows:

- Vw, Vh Video track header width and height, respectively.
- [ISO] co-ordinate origin the origin of the CFF-TT root container.
- Sw, Sh Subtitle track header width and height, respectively which is also the spatial extent of the CFF-TT root container.
- Ew, Eh CFF-TT display region `tts:extent'.
- Ox, Oy CFF-TT display region `tts:origin'.
- Region area area defined in the CFF-TT document that sets the rendering in which text is flowed or images are drawn.
- Display area rendering area of the CFF-TT processor.

6.2.4 CFF-TT External Time Interval

The CFF-TT Document's External Time Interval SHALL equal the duration of the subtitle track on the ISO media timeline. The external time interval is the temporal beginning and ending of a document instance as specified in [W3C-TT] and incorporated in [SMPTE-TT].

6.3 CFF-TT Subtitle Event and Video Frame Synchronization

CFF-TT is designed to synchronize with video at the video frame level - that is, Subtitle Events (see Section 6.6) will first be displayed on a specific frame of video on the video frame grid and will be removed on a

specific frame of video on the video frame grid. The following equation is used to calculate the video frame represented by a media time value calculated from a `<timeExpression>' value in a CFF-TT document (where M is the media time in seconds):

```
F = \text{ceiling}(M \times (\text{ttp: frameRateMultiplier} \times \text{ttp: frameRate}))
```

In order to determine the video frame with which a Subtitle Event is actually first displayed or removed from a '<timeExpression>' value in a CFF-TT document, the video frame SHALL be calculated from the '<timeExpression>' value and the timing model defined in Section 6.6.2 SHALL be applied.

Note: Section 6.2.2.3 requires that the value of `ttp:frameRate' is that of the video track (and if set in the document it is required to be equal to the video track framerate).

6.4 CFF-TT Encoded Image Format

Images SHALL conform to PNG image coding as defined in Sections 7.1.1.3 and 15.1 of [MHP], with the following additional constraints:

• PNG images SHALL NOT be required to carry a pHYs chunk indicating pixel aspect ratio of the bitmap. If present, the pHYs chunk SHALL indicate square pixels.

Note: If no pixel aspect ratio is carried, the default of square pixels will be assumed.

6.5 CFF-TT Structure

A CFF subtitle track is either a text subtitle track or an image subtitle track.

Text subtitle tracks SHALL contain one or more CFF-TT XML documents all of which are compliant with Section 6.2.2.4. Text subtitle tracks SHALL NOT contain any image data.

Image subtitle tracks SHALL contain one or more CFF-TT XML documents, all of which are compliant with Section 6.2.2.5. CFF-TT documents in image subtitle tracks SHALL incorporate images in their presentation by reference only and images are not considered within the document size limit. In this case, referenced images SHALL be stored in the same sample as the document that references them, and SHALL NOT exceed the maximum sizes specified in in Table 6-9.

Each CFF-TT document in a CFF subtitle track SHALL be stored in a single subtitle sample. Each sample in a CFF subtitle track SHALL be indicated as a "sync sample", meaning that it is independently decodable. Note: sync sample" in movie fragments cannot be signaled by the absence of the Sync Sample box ('stss') or by the presence of the Sync Sample box ('stss'), since this box is not designed to list sync samples in movie fragments. Instead, signaling can be achieved by other means such as setting the 'sample_is_non_sync_sample' flag to "0" in the 'default_sample_flags' field in the Track Extends box ('trex').

6.5.1 Subtitle Storage

Each subtitle sample SHALL contain exactly one CFF-TT document. In image subtitle tracks, each subtitle sample SHALL also contain all images referenced in the CFF-TT document. Each subtitle track fragment SHALL contain exactly one subtitle sample.

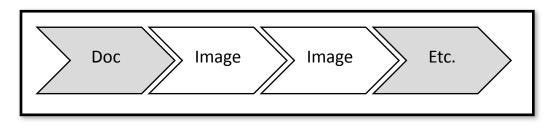


Figure 6-2 – Storage of images following the related SMPTE TT document in a sample

6.5.2 Image storage

Image formats used for subtitles (i.e. PNG) SHALL be specified in a manner such that all of the data necessary to independently decode an image (i.e. color look-up table, bitmap, etc.) is stored together within a single sub-sample.

Images SHALL be stored contiguously following CFF-TT documents that reference those images and SHALL be stored in the same physical sequence as their presentation time sequence.

Note: Sequential storage of subtitle information within a sample is intended to optimize tracks for streaming delivery.

The total size of image data stored in a sample SHALL NOT exceed the values indicated in Table 6-9. "Image data" SHALL include all data in the sample except for the CFF-TT document, which SHALL be stored at the beginning of each sample to control the presentation of any images in that sample.

When images are stored in a sample, the Track Fragment Box containing that sample SHALL also contain a Sub-Sample Information Box (`subs') as defined in Section 8.7.7 of [ISO]. In such cases, the CFF-TT document SHALL be described as the first sub-sample entry in the Sub-Sample Information Box (`subs'). Each image the document references SHALL be defined as a subsequent sub-sample in the same table. The CFF-TT document SHALL reference each image using a URN, as per [RFC2141], of the form:

urn:dece:container:subtitleimageindex:<index>.<ext>

Where:

- <index> is the sub-sample index "j" in the Sub-Sample Information Box (`subs') referring to the image in question.
- <ext> is the file extension of the image. It SHALL be set to "png".

For example, the first image in the sample will have a sub-sample index value of 1 in the Sub-Sample Information Box (`subs') and that will be the index used to form the URI.

Note: A CFF-TT document might reference the same image multiple times within the document. In such cases, there will be only one sub-sample entry in the Sub-Sample Information Box (`subs') for that image, and the URI used to reference the image each time will be the same. However, if an image is used by multiple CFF-TT documents, that image is required to be stored once in each sample for which a document references it.

6.5.2.1 Example Snippet

An example of image referencing is shown below:

```
<head>
<layout>
<region tts:extent="250px 50px" tts:origin="200px 800px" xml:id="rl"/>
<region tts:extent="200px 50px" tts:origin="200px 800px" xml:id="r2"/>
</layout>
</head>
</body>
<div region="rl"
smpte:backgroundImage="urn:dece:container:subtitleimageindex:1.png"/>
</div region="r2"
smpte:backgroundImage="urn:dece:container:subtitleimageindex:2.png"/>
```

</body>

6.5.3 Constraints

CFF-TT subtitle samples SHALL NOT exceed the following constraints:

Table 6-9 -	Constraints o	on Subtitle Samples
-------------	----------------------	---------------------

Property	Constraint			
CFF-TT document size	Single XML document size <= 500 x 2 ¹⁰ bytes			
Reference image size	Single image size <= 100 x 2 ¹⁰ bytes			
Subtitle fragment/sample size,	Total sample size <= 500 x 2 ¹⁰ bytes			
including images	Total sample size <= 2 x 2 ²⁰ pixels			

6.6 CFF-TT Hypothetical Render Model

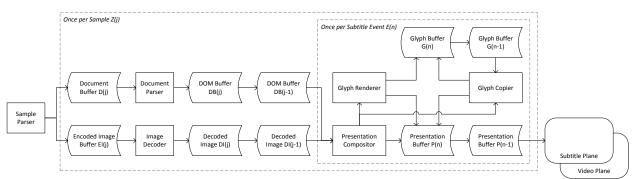


Figure 6-3 – Block Diagram of Hypothetical Render Model

This Section defines the CFF-TT Hypothetical Render Model. CFF-TT documents SHALL NOT exceed the limits and constraints defined by this model.

6.6.1 Functional Model

The hypothetical render model for CFF-TT subtitles is shown in Figure 6-3. It includes separate input buffers $D_{(j)}$ and $EI_{(j)}$ for one CFF-TT document, and a set of images contained in one sample, respectively. Each buffer has a minimum size determined by the maximum document and sample size specified.

The Document Object Model (DOM) buffers, $DB_{(j)}$ and $DB_{(j-1)}$, store the DOMs produced by parsing a CFF-TT document. DOM buffers do not have a specified size because the amount of memory required to store compiled documents depends on how much memory a media handler implementation uses to represent them. A-CFF-TT processor implementation can determine a sufficient size based on document size limits and worst-case code complexity.

The model includes two DOM buffers in order to enable the processing and presentation of the currently active CFF-TT document in $DB_{(j-1)}$ while the next CFF-TT document is received and parsed in $DB_{(j)}$ in preparation for it becoming active. See Section 6.6.2 for more information on the timing model of when documents are active and inactive.

For the purposes of performing presentation processing, the active time duration of the CFF-TT document is divided into a sequence of Subtitle Events. For any given Subtitle Event $E_{(n)}$, all visible pixels for Subtitle Event $E_{(n)}$ are painted.

A Subtitle Event SHALL occur whenever there is any change to subtitle presentation. Each Subtitle Event is associated with an intermediate synchronic document. [W3C-TT] Section 9.3.2, as incorporated by [SMPTE-TT], dictates when an intermediate synchronic document is constructed. Note: A change to subtitle presentation caused by the <set> animation element will result in a new Subtitle Event.

The Presentation Compositor retrieves presentation information for each Subtitle Event from the applicable Doc DOM (according to the current subtitle fragment); presentation information includes presentation time, region positioning, style information, etc. associated with the Subtitle Event. The

Presentation Compositor constructs an intermediate synchronic document for the Subtitle Event, in accordance with [W3C-TT] Section 9.3.2, as incorporated by [SMPTE-TT], and paints the corresponding Subtitle Event into the Presentation Buffer $P_{(n)}$.

The Glyph Buffers $G_{(n)}$ and $G_{(n-1)}$ are used to store rendered glyphs across Subtitle Events, allowing glyphs to be copied into the Presentation Buffer instead of rendered, a more costly operation. This enables scenarios where the same glyphs are used in multiple successive Subtitle Events, e.g. to convey a CEA-608/708-style roll-up. To paint Subtitle Event $E_{(n)}$, the Presentation Compositor has access in Glyph Buffer $G_{(n-1)}$ to the glyphs used during Subtitle Event $E_{(n-1)}$ and in Glyph Buffer $G_{(n)}$ to all glyphs used during Subtitle Event $E_{(n)}$. Once processing of a Subtitle Event is completed, the Presentation Buffer $P_{(n)}$ is copied to $P_{(n-1)}$ and the Glyph Buffer $G_{(n)}$ to $G_{(n-1)}$.

The Presentation Buffer $P_{(n)}$ acts as a "back buffer" in the model (the "back buffer" is the secondary buffer in this "double buffer" model – it is used to store the result of every paint operation involved in creating the Subtitle Event but it is not used for the display of Subtitle Event in this model).

The Presentation Buffer $P_{(n-1)}$ stores a Subtitle Event available for display with video and acts as a "front buffer" in the model (the "front buffer" is the primary buffer in this "double buffer" model – it is used for the display of the completed Subtitle Event in this model).

The Video Plane stores each frame of decoded video. The Presentation Buffers $P_{(n)}$ and $P_{(n-1)}$, Subtitle Plane and Video Plane have the same horizontal and vertical size as the CFF-TT root container.

After video/subtitles have been composited, the resulting image is then provided over external video interfaces if any and/or presented on an integrated display.

The above provides an overview of a hypothetical model only. Any CFF-TT processor implementation of this model is allowed as long as the observed presentation behavior of this model is satisfied. In particular, some CFF-TT processor implementations might render/paint and scale to different resolutions than the SMPTE TT root container in order to optimize presentation for the display connected to (or integrated as part of) the CFF-TT processor implementation but in such cases CFF-TT processor implementations are required to maintain the same subtitle and video relative position (regardless of differences in resolution between the display and SMPTE TT root container).

6.6.2 Timing Model

Although, per Section 6.2.4 all CFF-TT Documents have an External Time Interval equal to the subtitle track duration, only one CFF-TT document is presented at any one point in time by the render model. The render model presents a CFF-TT document only when the CFF-TT document is active. A CFF-TT document is active only during the time span of its associated subtitle sample on the ISO media timeline and at all other times the CFF-TT document is inactive. Consequently all presentation defined in the CFF-TT document will be shown when the document is active. Any portion of presentation associated with a time when the document is inactive will not be presented with the following exception - if the document becomes inactive during a coded video frame, the presentation will continue until the next nearest coded video frame at which time any presentation defined in the CFF-TT document will not be shown.

This timing relationship is depicted in Figure 6-4 below. Therefore, during playback of a subtitle track, at the end of a subtitle sample the Document associated with the subtitle sample will become inactive and the Document associated with the next subtitle sample, which is immediately adjacent on the ISO media timeline, will immediately become active at the start of the next subtitle sample – thus subtitle presentation will continue seamlessly over subtitle samples (and fragments) on the ISO media timeline without interruption to subtitle presentation.

Note: The time span of the subtitle sample always starts at the time represented by the sum of all previous subtitle sample durations and always lasts for the length of time represented by the sample_duration determined from the default_sample_duration and sample_duration fields associated with the subtitle sample.

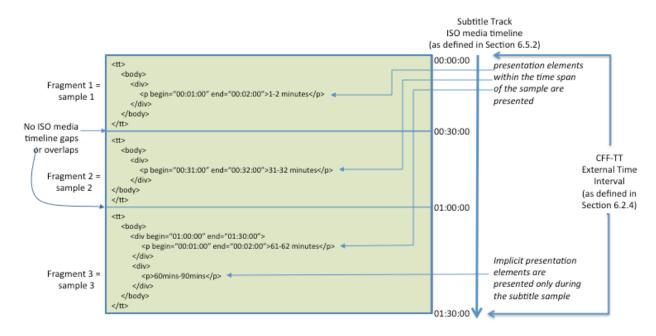


Figure 6-4 – Time relationship between CFF-TT documents and the CFF-TT track ISO media timeline

The performance available for painting Subtitle Events is bounded by constraints on key aspects of the model, e.g. drawing and rendering rates – see Annex A, B and C. Whenever applicable, these constraints are specified relative to the root container dimensions, allowing CFF-TT Documents to be authored independently of video resolution.

The Presentation Compositor starts painting pixels for the first Subtitle Event in the CFF-TT document at the decode time of the subtitle fragment. If Subtitle Event $E_{(n)}$ is not the first in a CFF-TT document, the Presentation Compositor starts painting pixels for Subtitle Event $E_{(n)}$ at the "start time" of the immediately preceding Subtitle Event $E_{(n-1)}$. All data for Subtitle Event $E_{(n)}$ is painted to the Presentation Buffer for each Subtitle Event.

For each Subtitle Event, the Presentation Compositor clears the pixels within the root container (except for the first Subtitle Event $E_{(FIRST)}$) and then paints, according to stacking order, all background pixels for each region, then paints all pixels for background colors associated with text or image subtitle content and then

©2009-2013 Digital Entertainment Content Ecosystem (DECE) LLC

paints the text or image subtitle content. The Presentation Compositor needs to complete painting for the Subtitle Event $E_{(n)}$ prior to the start time of Subtitle Event $E_{(n)}$. The duration, in seconds, for painting a Subtitle Event in the Presentation Buffer is as follows for any given Subtitle Event $E_{(n)}$ within the CFF-TT document:

$$DURATION(E_{(n)}) = \frac{S_{(n)}}{BDraw} + C_{(n)}$$

Where:

- $S_{(n)}$ is the normalized size of the total drawing area for Subtitle Event $E_{(n)}$, as defined below.
- BDraw is the normalized background drawing performance factor (see Annex A, B, C for the background drawing performance factor defined for each Profile).
- C_(n) is the duration, in seconds, for painting the text or image subtitle content for Subtitle Event E_(n). See the details defined in Section 6.7 and Section 6.8 below.

Note: BDraw effectively sets a limit on fillings regions - for example, assuming that the root container is ultimately rendered at 1920×1080 resolution, a BDraw of 12 s^{-1} would correspond to a fill rate of $1920 \times 1080 \times 12/\text{s} = 23.7 \times 2^{20}$ pixels/s.

S_(FIRST)

The normalized size of the total drawing area for the first Subtitle Event $E_{(FIRST)}$ that is to be decoded by the CFF-TT processor implementation for the CFF-TT subtitle track is defined as:

$$S_{(FIRST)} = \sum_{i=0}^{i < r} (NSIZE(E_{(FIRST)}, R_{(i)}) \times TBG_{(R_{(i)})})$$

Where:

- r is the number of regions that are presented in this Subtitle Event. See Section 6.2.2.3.2 for a definition of when a region is considered to be presented.
- NSIZE(E_(FIRST). R_(i)) is equal to:

 $(\text{width of } R_{(i)} \times \text{height of } R_{(i)}) \div (\text{root container height } \times \text{ root container width})$

 $R_{(i)}$ is a region that will be presented in the Subtitle Event $E_{(FIRST)}$.

TBG_{(R(i))} is the total number of `tts:backgroundColor' attributes associated with the given region R_(i) in this Subtitle Event (see "Notes about the model" below for a definition of when a `tts:backgroundColor' attribute is associated with a region in a Subtitle Event).

Example: For a region $R_{(k)}$ with tts:extent="250px" 50px" within a root container with tts:extent="1920px", NSIZE($E_{(FIRST)}$, $R_{(k)}$) = 0.603.

$\mathbf{S}_{(>FIRST)}$

The total normalized drawing area for Subtitle Event $E_{(n)}$ after presentation of the first Subtitle Event $E_{(FIRST)}$ is defined as:

$$S_{(n)} = CLEAR(E_{(n)}) + PAINT(E_{(n)})$$

Where:

- $CLEAR(E_{(n)}) = 1$ and corresponds to the root container in its entirety.
- PAINT(E_(n)) is a function which calculates the normalized area that is to be painted for any regions that are used in Subtitle Event E_(n) in accordance with the following:

$$PAINT(E_{(n)}) = \sum_{i=0}^{i < r} (NSIZE(E_{(n)}, R_{(i)}) \times NBG_{(R_{(i)})})$$

Where:

- r is the number of regions that are presented in this Subtitle Event. See Section 6.2.2.3.2 for a definition of when a region is considered to be presented.
- NSIZE(E_(n). R_(i)) is equal to:

(width of
$$R_{(i)} \times \text{height of } R_{(i)}$$
) \div (root container height \times root container width)

 $R_{(i)}$ is a region that will be presented in the Subtitle Event $E_{(n)}$.

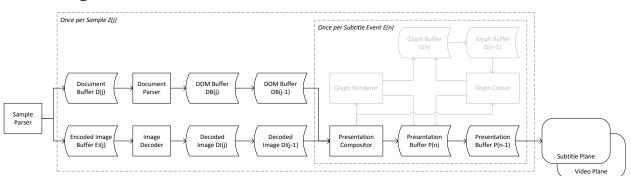
NBG_{(R(i))} is the total number of `tts:backgroundColor' attributes associated with the given region R_(i) in this Subtitle Event (see "Notes about the model" below for a definition of when a `tts:backgroundColor' attribute is associated with a region in a Subtitle Event).

At the "start time" of Subtitle Event $E_{(n)}$, the content of the Presentation Buffer is instantaneously transferred to the Subtitle Plane and blended with video at the video frame corresponding to the "start time" of Subtitle Event $E_{(n)}$ (or the subsequent video frame if the "start time" does not align with a frame of video on the video frame grid). The content of the Subtitle Plane is instantaneously cleared at the video frame corresponding to the "finish time" of Subtitle Event $E_{(n)}$ (or the subsequent video frame grid). The content of the Subtitle Plane is instantaneously cleared at the video frame corresponding to the "finish time" of Subtitle Event $E_{(n)}$ (or the subsequent video frame if the "finish time" does not align with a frame of video on the video frame grid).

Notes about the model:

• To ensure consistency of the Presentation Buffer, a new Subtitle Event requires clearing of the root container.

- Each `tts:backgroundColor' attribute associated with a region in a Subtitle Event requires an additional fill operation for all region pixels.
 - A `tts:backgroundColor' attribute is associated with a region in a Subtitle Event when a `tts:backgroundColor' attribute is explicitly specified (either as an attribute in the element, or by reference to a declared style) in the following circumstances:
 - It is specified on the 'region' layout element that defines the region.
 - It is specified on a 'div', 'p', 'span' or 'br' content element that is to be flowed into the region for presentation in the Subtitle Event (see [W3C-TT], as incorporated in [SMPTE-TT], for more details on when a content element is followed into a region).
 - It is specified on a `set' animation element that is to be applied to content elements that are to be flowed into the region for presentation in the Subtitle Event (see [W3C-TT], as incorporated in [SMPTE-TT], for more details on when a `set' animation element is applied to content elements).
 - Even if a specified `tts:backgroundColor' is the same as specified on the nearest ancestor content element or animation element, specifying any `tts:backgroundColor' will require an additional fill operation for all region pixels.
- The Presentation Compositor retains state over subtitle fragments i.e. when a subtitle fragment change occurs during presentation of a CFF-TT subtitle track, the first Subtitle Event in the CFF-TT document associated with the new subtitle fragment is treated as Subtitle Event $E_{(n)}$ and the last Subtitle Event in the CFF-TT document associated with the previous subtitle fragment is treated as Subtitle Event $E_{(n-1)}$.
- It is possible for the content of Subtitle Event $E_{(n)}$ to be overwritten in the Subtitle Plane with Subtitle Event $E_{(n+1)}$ prior to Subtitle Event $E_{(n)}$ being composited with video this would happen when the content of Subtitle Event $E_{(n)}$ was in the Subtitle Plane but had not yet been composited with video as a new frame of video had not yet been presented since the "start time" of Subtitle Event $E_{(n)}$, and the "start time" of Subtitle Event $E_{(n+1)}$ occurred before the new frame of video was presented.



6.6.3 Image Subtitles

Figure 6-5 – Block Diagram of CFF-TT Image Subtitle Hypothetical Render Model

This section defines the performance model applied to CFF image subtitles.

In the model, encoded images are stored in the Encoded Image Buffer $E_{(j)}$. The Image Decoder decodes encoded images in the Encoded Image Buffer $E_{(j)}$ to the Decoded Image Buffer $DI_{(j)}$ with the image decoding rate (see Annex A, B, C for the image decoding rate defined for each Profile). Two Decoded Image Buffers, $DI_{(j)}$ and $DI_{(j-1)}$, are used in order to allow the Presentation Compositor to process the currently active CFF-TT document in $DI_{(j-1)}$ while the next CFF-TT document is being processed in $DI_{(j)}$ in preparation for presentation - this allows image subtitles referenced by CFF-TT documents from two consecutive samples/fragments to be displayed without delay. Note that both the "current" subtitle fragment and the "next" subtitle fragment MAY be acquired and decoded prior to presentation time.

The Presentation Compositor behaves as specified in Sections 6.6.1 and 6.6.2. The Presentation Compositor paints all pixels for images to be presented in the Subtitle Event using the corresponding raster data in the Decoded Image Buffer. The duration, in seconds, for painting a Subtitle Event in the Presentation Buffer is as follows for any given Subtitle Event $E_{(n)}$:

$$DURATION(E_{(n)}) = \frac{S_{(n)}}{BDraw} + C_{(n)}$$

For image-based CFF-TT subtitles, $C_{(n)}$ is as follows:

$$C_{(n)} = \sum_{i=0}^{i < nd} \frac{\text{NSIZE}(E_{(n)}, I_{(i)})}{\text{ICpy}}$$

Where:

- *nd* is the number of div elements which have a smpte:backgroundImage attribute that is associated with a region which is presented in Subtitle Event $E_{(n)}$. See Section 6.2.2.3.2 for a definition of when a region is considered to be presented.
- NSIZE(E_(n). I_(i)) is equal to:

(width of $I_{(i)} \times$ height of $I_{(i)}$) \div (root container height \times root container width)

 $I_{(i)}$ is an image subtitle that will be presented in Subtitle Event $E_{(n)}$.

• ICpy is the normalized image copy performance factor (see Annex B and C for the image copy performance factor defined for each Profile).

Note: Image decoding performance is not included in the above equations as the model requires that the images associated with a subtitle fragment are decoded in full into one of the (two) decoded image buffers in advance of the start of the subtitle fragment presentation time.

6.6.4 Text Subtitles

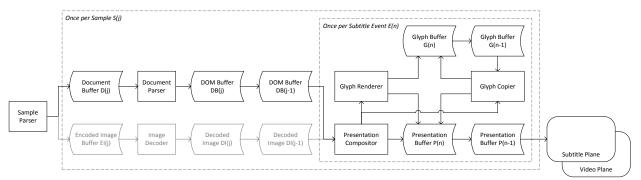


Figure 6-6 – Block Diagram of CFF-TT Text Subtitle Hypothetical Render Model

6.6.4.1 Performance Model

For each glyph displayed in Subtitle Event $E_{(n)}$, the Presentation Compositor will:

- 1) if an identical glyph is present in Glyph Buffer $G_{(n)}$, copy the glyph from Glyph Buffer $G_{(n)}$ to the Presentation Buffer $P_{(n)}$ using the Glyph Copier; or
- 2) if an identical glyph is present in Glyph Buffer $G_{(n-1)}$, i.e. an identical glyph was present in Subtitle Event $E_{(n-1)}$, copy using the Glyph Copier the glyph from Glyph Buffer $G_{(n-1)}$ to both the Glyph Buffer $G_{(n)}$ and the Presentation Buffer $P_{(n)}$; or
- 3) Otherwise render using the Glyph Renderer the glyph into the Presentation Buffer $P_{(n)}$ and Glyph Buffer $G_{(n)}$ using the corresponding style information.

Two glyphs are identical if and only if the following TTML styles are identical:

- tts:color
- tts:fontFamily
- tts:fontSize
- tts:fontStyle
- tts:fontWeight
- tts:textDecoration
- tts:textOutline

Figure 6-7 provides an example of Presentation Compositor behavior.

- This subtitle is first.
- This is the *second* subtitle shown.
- Red with single underline: render
- <u>Black with double underline: copy from</u> current event
- Blue with dotted underline: copy from previous event

Figure 6-7 - Example of Text Subtitle Presentation Compositor Behavior

The Normalized Rendered Glyph Area of a given rendered glyph is defined as:

```
Normalized Rendered Glyph Area = (fontSize as percentage of root container height)^2
```

Note: The Normalized Rendered Glyph Area calculation does not take into account glyph decorations (e.g. underline), glyph effects (e.g. outline) or actual glyph aspect ratio. A CFF-TT processor implementation can determine an actual buffer size needs based on worst-case glyph size complexity.

The Normalized Size of the Glyph Buffers $G_{(n)}$ or $G_{(n-1)}$ is defined as:

Normalized Glyph Buffer Size =

sum of the Normalized Rendered Glyph Area of the glyphs stored in the buffer within a given time

Note: Setting a maximum Glyph Buffer Normalized Size effectively sets a limit on the total number of distinct glyphs present in any given Subtitle Event $E_{(n)}$. For example, assuming a maximum Normalized Glyph Buffer Size of 1 and the default tts:fontSize of 1c are used, the glyph's height as percentage of root container height is $\frac{1}{15}$, and the maximum number of distinct glyphs that can be buffered is $1 \div \left(\frac{1}{15}\right)^2 = 225$ glyphs. In this example, an implementation rendering at 1920x1080 would need to allocate a glyph buffer no smaller than(1920 ÷ 32) × (1080 ÷ 15) × 225 = ~1 Mpixels.

See Annex A, B, C for Glyph Buffer Normalized Size limits defined for each Profile.

The duration, in seconds, for painting a Subtitle Event in the Presentation Buffer is calculated as follows for any given Subtitle Event $E_{(n)}$:

DURATION
$$(E_{(n)}) = \frac{S_{(n)}}{BDraw} + C_{(n)}$$

For text-based CFF-TT subtitles, $C_{(n)}$ is calculated as follows for each Subtitle Event $E_{(n)}$:

$$C_{(n)} = \sum_{i=0}^{i < cn} \left(\frac{1}{\text{Ren}_i} \times \text{NRGA}_i \right) + \sum_{j=0}^{j < cp} \left(\frac{1}{\text{GCpy}} \times \text{NRGA}_j \right)$$

Where:

- *cn* is the total number of glyphs rendered into the Presentation Buffer $P_{(n)}$ in Subtitle Event $E_{(n)}$.
- Ren_{*i*} is the text rendering performance factor of the ith rendered glyph in the Subtitle Event $E_{(n)}$.
- GCpy is the normalized glyph copy performance factor for glyphs that are copied to the Presentation Buffer $P_{(n)}$ using the Glyph Copier.
- NRGA_{*i*} and NRGA_{*j*} are the Normalized Rendered Glyph Area of the ith rendered glyph and jth copied glyph, respectively.
- *cp* is the total number of copied glyphs to the Presentation Buffer $P_{(n)}$ using the Glyph Copier in Subtitle Event $E_{(n)}$.

The $C_{(n)}$ calculation SHALL include only glyphs in region elements presented in the Subtitle Event $E_{(n)}$ – see Section 6.2.2.3.2 for a definition of when a region is considered to be presented.

The $C_{(n)}$ calculation SHALL NOT include a character (Unicode Code Point) if it does not result in a change to presentation (e.g. the Code Point is ignored by the CFF-TT Processor).

See Annex A, B, C for the definition of Ren and GCpy for each Profile.

Note: GCpy effectively sets a limit on animating glyphs. For example, assuming that the root container is ultimately rendered at 1920×1080 resolution and no regions need to have background color painted (so only a CLEAR(E_(n)) operation is required for the normalized drawing area for the Subtitle Event), a GCpy and BDraw of 12 s^{-1} would mean that a group of 160 glyphs with a tts:fontSize equal to 5% of the root container height could be moved at most approximately $12s^{-1} \div (1 + (160 \times 0.05^2)) = 8.6$ times per second.

Note: Ren_i effectively sets a limit on the glyph rendering rate. For example, assuming that the root container is ultimately rendered at a 1920×1080 resolution, a Ren_i of 1.2 s^{-1} would mean that at most 120 glyphs with a fontSize of 108 px (10% of 1080 px and NGRA = 0.01) could be rendered every second.

6.6.4.2 Layout Model

Proper region size, glyph sizing and glyph layout will avoid clipping of text content.

The height of the region is specified by the tts:extent <length> parameter associated with height. As specified in [W3C-TT] and incorporated in [SMPTE-TT], the height of each line is a function of the size of largest font used within that line and the tts:lineHeight setting. Glyphs painted into the Presentation Buffer SHALL be laid out vertically within a region in accordance with the following parameters:

- Atts:lineHeight of "100%" corresponds with the size of the largest font on a line. For example, a line with characters of "10px", "12px" and "14px" and a tts:lineHeight of "100%" is equivalent to a tts:lineHeight of "14px".
- Inter-baseline separation is defined as follows:
 - o The value of tts:lineHeight if tts:lineHeight is specified
 - o tts:lineHeight="120%" if tts:lineHeight="normal" (note: if tts:lineHeight is not specified, "normal" is the default value applied).
 - actual line height is rounded up to whole pixels. For example, a line height of "12px" at "120%" results in 14.4 px and is rounded up to 15 px.
 - White space in excess of tts:fontHeight is allocated evenly, within a pixel, top and bottom (half-leading). Note that inter-baseline separation includes any leading.
- Notes:
 - To guarantee that content flowed into a region renders without vertical clipping, it is necessary for the tts:extent <length> (height) parameter to be at least the sum of the actual height of each line of text in the region. For example, three lines of 12px characters with atts:lineHeight="normal" would require a <length> of (12px * 120% *3) pixels.
 - Glyphs that do not extend beyond the specific tts:fontSize value will not clip top or bottom.

The width of a region is indicated by the tts:extent <length> parameter associated with width. The width of rendered characters depends on the width of individual glyphs and the spacing between the glyphs (kerning). As this particular to each font, the layout model assumes particular reference font families as defined in Annex D.3; fonts that are 'metric compatible' can be substituted (a font is 'metric compatible' if it does not change text flow, although appearance may be different). Glyphs painted into the Presentation Buffer SHALL be laid out horizontally with the following parameters:

- Behavior is defined for two font families (tts:fontFamily):
 - o "monospaceSerif".
 - "proportionalSansSerif".
- If text content has a "monospaceSerif" or "proportionalSansSerif" tts:fontFamily applied, width and spacing (kerning) is consistent with the Reference Font Family for the given tts:fontFamily.
- The Reference Font Family for a given subtitle language is defined in Annex D.3.
- Notes:

 To guarantee that text content flowed into a region renders without clipping, it is necessary for the tts:extent <length> (width) parameter to be at least the sum each glyph on the line and its associated spacing (kerning). Insufficient <length> more typically results in vertical clipping as text flow moves some text to unanticipated additional lines.

6.6.5 Constraints

The following constraints apply to the CFF-TT hypothetical render model.

Property	Constraint
Document Buffer Size	500 x 2 ¹⁰ bytes minimum for one document
Encoded Image Buffer Size	$500 \ge 2^{10}$ bytes. Sample size is limited to $500 \ge 2^{10}$ bytes, but a CFF-TT document can be arbitrarily small, so nearly the entire subtitle sample could be filled with image data.
DOM Buffer Sizes	No specific limitations. The DOM buffer sizes are limited by the XML document size, but the size of the DOM buffer relative to document size depends on the specific implementation. It is up to the decoder implementation to ensure that sufficient memory is available for the 2 DOMs.
Decoded Image Buffer size	2 x 2 ²⁰ pixels for each of the two Decoded Image Buffers. A Decoded Image Buffer can buffer all de-compressed images from a subtitle sample.

Table 6-10 - Hypothetical Render Model Constraints

6.7 Data Structure for CFF-TT Track

In this section, the operational rules for boxes and their contents of the Common File Format for CFF-TT subtitle tracks are described.

6.7.1 Design Rules

CFF-TT subtitle tracks are composed in conformance to the ISO Base Media File Format described in [ISO] with the additional constraints defined below.

6.7.1.1 Track Header Box ('tkhd')

The Track Header Box (`tkhd') SHALL conform to the definition in Section 2.3.5, with the following additional or modified constraints:

- The following fields SHALL be set as defined:
 - layer = -1 (in front of video plane)

- flags = 0x000007, indicating that track_enabled, track_in_movie, and track_in_preview are each 1
- The width and height SHALL be set to the same values as the corresponding width and height, respectively, of the video track's Track Header Box (`tkhd'). For the case where there is only one video track, then all subtitle tracks in the file will have the same width and height values.
- Other template fields SHALL be set to their default values.

6.7.1.2 Media Header Box ('mdhd')

The Media Header Box (`mdhd') SHALL conform to the definition in Section 2.3.6, with the following additional constraint:

• The timescale SHALL be set to the same value as the timescale of the video track's Media Header Box ('mdhd').

6.7.1.3 Handler Reference Box ('hdlr')

- The fields of the Handler Reference Box for CFF-TT subtitle tracks SHALL be set as follows:
 - handler_type = "subt".
 - name = empty string or the value of the "MetadataMovie/TrackMetadata/Track/Subtitle/Type" assigned to the CFF-TT subtitle track in Required Metadata (see Section 2.1.2.1).

6.7.1.4 Subtitle Media Header Box (`sthd')

The Subtitle Media Header Box (`sthd') is defined in Section 2.2.10 to correspond to the subtitle media handler type, `subt'.

6.7.1.5 Sample Description Box ('stsd')

For CFF-TT subtitle tracks, the Sample Table Box SHALL contain a Sample Description Box (`stsd') that complies with the definition in Section 2.2.5, with the following additional constraints:

- The codingname identifying a SubtitleSampleEntry SHALL be set to "stpp".
- The namespace field of SubtitleSampleEntry SHALL list all of the XML namespaces declared in any of the CFF-TT track documents with the following exceptions:
 - the built-in XML Schema namespaces "http://www.w3.org/2001/XMLSchema" and http://www.w3.org/2001/XMLSchema-instance SHALL NOT be listed.
 - any namespace declaration which has a prefix beginning with the three-letter sequence "xml" SHALL NOT be listed.

if a schema defines multiple namespaces, it SHOULD only be listed once (for example, only ...ns/ttml is recommended to be included, not both ...ns/ttml and ...ns/ttml#style).

The namespace field SHALL NOT list any other namespaces. See also the requirements defined in Section 6.8.

- The schema_location field of SubtitleSampleEntry SHALL include the XML schemas for all of the namespaces set in the namespace field. See also the requirements defined in Section 6.8.
- The image_mime_type field of SubtitleSampleEntry SHALL be set to "image/png" if images are used in the CFF-TT subtitle track. If, however, images are not used in the CFF-TT subtitle track the field SHALL be empty.

6.7.1.6 Sub-Sample Information Box ('subs')

• For subtitle samples that contain references to images, the Sub-Sample Information Box (`subs') SHALL be present in the Track Fragment Box (`traf') in which the subtitle sample is described.

6.7.1.6.1 Semantics Applied to Subtitles

- entry_count and sample_delta in the Sub-Sample Information Box SHALL have a value of one (1) since each subtitle track fragment contains a single subtitle sample.
- subsample_count is an integer that specifies the number of sub-samples for the current subtitle
 sample.
 - For a SMPTE TT document that does not reference images, subsample_count SHALL have a value of zero if the Sub-Sample Information Box is present.
 - For a SMPTE TT document that references one or more images, subsample_count SHALL have a value equal to the number of images referenced by the document plus one. In such case, the SMPTE TT document itself is stored as the first sub-sample.
- subsample_size is an integer equal to the size in bytes of the current sub-sample.
- subsample_priority and discardable have no meaning and their values are not defined for subtitle samples.

6.7.1.7 Track Fragment Run Box (`trun')

- One Track Fragment Run Box ('trun') SHALL be present in each subtitle track fragment.
- The data-offset-present, sample-size-present and sample-duration-present flags SHALL be set and corresponding values provided. Other flags SHALL NOT be set.

6.7.1.8 Track Fragment Random Access Box ('tfra')

- One Track Fragment Random Access Box ('tfra') SHALL be stored in the Movie Fragment Random Access Box ('mfra') for each subtitle track.
- The `tfra' for a subtitle track SHALL list each of its subtitle track fragments as a randomly accessible sample.

6.8 Signaling for CFF-TT Tracks

6.8.1 Text Subtitle Tracks

A CFF-TT text subtitle track has the following characteristics:

- Each CFF-TT Document in the subtitle track complies with the restrictions defined in Section 6.2.2.4.
- The subtitle track does not contain any image files.

A CFF-TT text subtitle track SHALL be signaled as follows:

- The namepsace field of SubtitleSampleEntry in the CFF-TT subtitle track Sample Description Box (`stsd') SHALL include "http://www.w3.org/ns/ttml".
- The schema_location field of SubtitleSampleEntry in the CFF-TT subtitle track Sample Description Box (`stsd') SHALL include "<u>http://www.w3.org/ns/ttml</u> cff-tt-text-ttafl-dfxp-{DMEDIA_VERSION_POINTS}.xsd".
- The "MetadataMovie/TrackMetadata/Track/Subtitle/Format" assigned to the CFF-TT subtitle track in Required Metadata (see Section 2.1.2.1) SHALL be set to "Text".

Note: {DMEDIA_VERSION_POINTS} is a parameter, defined in Annex E.

6.8.2 Image Subtitle Tracks

A CFF-TT image subtitle track has the following characteristics:

• Each CFF-TT Document in the subtitle track complies with the restrictions defined in Section 6.2.2.5.

A CFF-TT image subtitle track SHALL be signaled as follows:

- The namepsace field of SubtitleSampleEntry in the CFF-TT subtitle track Sample Description Box (`stsd') SHALL include "http://www.w3.org/ns/ttml".
- The schema_location field of SubtitleSampleEntry in the CFF-TT subtitle track Sample Description Box (`stsd') SHALL include "http://www.w3.org/ns/ttml cff-tt-image-ttafl-dfxp-{DMEDIA_VERSION_POINTS}.xsd".
- The "MetadataMovie/TrackMetadata/Track/Subtitle/Format" assigned to the CFF-TT subtitle track in Required Metadata (see Section 2.1.2.1) SHALL be set to "Image".

Note: {DMEDIA_VERSION_POINTS} is a parameter, defined in Annex E.

6.8.3 Combined Subtitle Tracks

The "MetadataMovie/TrackMetadata/Track/Subtitle/Format" assigned to the CFF-TT subtitle track in Required Metadata (see Section 2.1.2.1) SHALL NOT be set to "combined".

Note: "combined" CFF-TT subtitle tracks are prohibited per Section 6.2.2.

Annex A. PD Media Profile Definition

A.1. Overview

The PD profile defines download-only and progressive download audio-visual content for portable devices.

A.1.1. MIME Media Type Profile Level Identification

The MIME media type parameter profile-level-id for this profile SHALL be "pdv1".

A.1.2. Container Profile Identification

Content conforming to this profile SHALL be identified by the presence of an Asset Information Box (`ainf'), as defined in Section 2.2.4 with the following values:

• The most significant 8 bits of the profile_version field SHALL be set to the [UNICODE] UTF-8 value of "p" (0x70).

A.2. Constraints on File Structure

Content conforming to this profile SHALL comply with all of the requirements and constraints defined in Section 2, The Common File Format, with the additional constraints defined here.

• The Protection System Specific Header Box ('pssh') SHALL only be placed in the Movie Box ('moov'), if present in the file.

A.3. Constraints on Encryption

Content conforming to this profile SHALL comply with all of the requirements and constraints defined in Section 3, Encryption of Track Level Data, with the additional constraints defined here.

- Encrypted tracks SHALL restrict the value of default_IV_size in `tenc' to 0x8, and the value of IV_size in `seig' (when sample groups are present) to 0x0 or 0x8.
- Encrypted audio tracks SHALL be encrypted using a single key ("audio key").
- Encrypted video tracks SHALL be encrypted using a single key ("video key").
- The video key and audio key SHALL be the same key.
- Subtitle tracks SHALL NOT be encrypted.

Note: Encryption is not mandatory.

A.4. Constraints on Video

Content conforming to this profile SHALL comply with all of the requirements and constraints defined in Section 4, Video Elementary Streams, with the additional constraints defined here.

- Content conforming to this profile SHALL contain exactly one video track, and that track SHALL be an AVC video track.
- Every video track fragment except the last fragment of a video track SHALL have a duration of at least one second. The last track fragment of a video track MAY have a duration of less than one second.
- A video track fragment SHALL have a duration no greater than 3.003 seconds.

A.4.1. AVC Profile and Level

- Content conforming to this profile SHALL comply with the Constrained Baseline Profile defined in [H264].
- Content conforming to this profile SHALL comply with the constraints specified for Level 1.3 defined in [H264].

A.4.2. Data Structure for AVC video track

A.4.2.1. Track Header Box ('tkhd')

- For content conforming to this profile, the following fields of the Track Header Box SHALL be set as defined below:
 - flags = 0x000007, except for the case where the track belongs to an alternate group

A.4.2.2. Video Media Header Box ('vmhd')

- For content conforming to this profile, the following fields of the Video Media Header Box SHALL be set as defined below:
 - graphicsmode = 0
 - opcolor = {0,0,0}

A.4.3. Constraints on H.264 Elementary Streams

A.4.3.1. Maximum Bit Rate

• For content conforming to this profile, the maximum bitrate for H.264 elementary streams SHALL be 768x10³ bits/sec; see Section 4.3.6 for more information on the calculation of H.264 elementary stream maximum bitrate.

A.4.3.2. Sequence Parameter Set (SPS)

- For content conforming to this profile, the condition of the following fields SHALL NOT change throughout an H.264 elementary stream:
 - pic_width_in_mbs_minus1
 - pic_height_in_map_units_minus1

A.4.3.2.1. Visual Usability Information (VUI) Parameters

- For content conforming to this profile, the following fields SHALL have pre-determined values as defined:
 - video_full_range_flag SHALL be set to 0 if exists
 - low_delay_hrd_flag SHALL be set to 0
 - colour_primaries, if present, SHALL be set to 1
 - transfer_characteristics, if present, SHALL be set to 1
 - matrix_coefficients, if present, SHALL be set to 1
 - overscan_appropriate, if present, SHALL be set to 0
- For content conforming to this profile, the condition of the following fields SHALL NOT change throughout an H.264 elementary stream:
 - aspect_ratio_idc
 - cpb_cnt_minus1, if exists
 - bit_rate_scale, if exists
 - bit_rate_value_minus1, if exists
 - cpb_size_scale, if exists
 - cpb_size_value_minus1, if exists

A.4.3.3. Picture Formats

In the following tables, the PD Media Profile defines several picture formats in the form of frame size and frame rate.

Frame size is defined as the maximum display width and height of the picture in square pixels after AVC cropping and subsample rescaling is applied. For each picture format defined, one or more allowed value combinations are specified for horizontal and vertical sub-sample factors, which are necessary for selecting valid Track Header Box width and height properties, as specified in Section 2.3.5. In addition, corresponding constraints are also specified for the AVC coding parameters pic_width_in_mbs_minus1, pic_height_in_map_units_minus1, and aspect_ratio_idc.

When sub-sampling is applied, at least one of either the width or the height of the encoded picture size SHALL match the value specified in the "Max. Size Encoded" column in the following Tables. See Section 4.5 for more information.

Frame rate is defined as a ratio corresponding to a real number. This number SHALL precisely (with no rounding error permitted) match the value calculated from the following equation:

frame rate = time_scale ÷ (2 * num_units_in_tick)

Note: time_scale and num_units_in_tick are AVC coding parameters. Based on the restrictions defined in Section 4.3.4.1, this equation applies to all content conforming to this Profile.

- The video track in a CFF file conforming to this profile SHALL comply with the constraints of exactly one of the listed picture formats.
 - Table A 1 lists the picture formats and associated constraints supported by this profile for 24 Hz and 30 Hz content.
 - Table A 2 lists the picture formats and associated constraints supported by this profile for 25 Hz content.

Picture Formats			Sub-sample Factors		AVC Constraints			
Frame size (width x height)	Picture aspect	Frame rate	Horiz.	Vert.	Max. size encoded	pic_width_in_ mbs_minus1	pic_height_in_map _units_minus1	aspect_ ratio_idc
320 x 180	1.778	24000 ÷1001, 30000 ÷1001	1	1	320 x 180	up to 19	up to 11*	1
320 x 240	1.333	24000 ÷1001, 30000 ÷1001	1	1	320 x 240	up to 19	up to 14	1
416 x 240 (Note)	1.733	24000 ÷1001, 30000 ÷1001	1	1	416 x 240	up to 25	up to 14	1

Table A - 1 - Picture Formats and Constraints of PD Media Profile for 24 Hz & 30 Hz Content

* Indicates that maximum encoded size is not an exact multiple of macroblock size.

Picture Formats			Sub-sample Factors		AVC Constraints			
Frame size (width x height)	Picture aspect	Frame rate	Horiz.	Vert.	Max. size encoded	pic_width_in_ mbs_minus1	pic_height_in_map _units_minus1	aspect_ ratio_idc
320 x 180	1.778	25000 ÷1000	1	1	320 x 180	up to 19	up to 11*	1
320 x 240	1.333	25000 ÷1000	1	1	320 x 240	up to 19	up to 14	1
416 x 240 (Note)	1.733	25000 ÷1000	1	1	416 x 240	up to 25	up to 14	1

Table A - 2 - Picture Formats and Constraints of PD Media Profile for 25 Hz Content

* Indicates that maximum encoded size is not an exact multiple of macroblock size.

Note: The 416 x 240 frame size corresponds to a 15.6:9 picture aspect ratio. Recommendations for preparing content in this frame size are available in Section 6 "Video Processing before AVC Compression" of [ATSC].

A.5. Constraints on Audio

Content conforming to this profile SHALL comply with all of the requirements and constraints defined in Section 5, Audio Elementary Streams, with the additional constraints defined here.

- A DECE CFF Container SHALL NOT contain more than 32 audio tracks.
- Every audio track fragment except the last fragment of an audio track SHALL have a duration of at least one second. The last track fragment of an audio track MAY have a duration of less than one second.
- An audio track fragment SHALL have a duration no greater than six seconds.

A.5.1. Audio Formats

- Content conforming to this profile SHALL contain at least one MPEG-4 AAC [2-Channel] audio track.
- For content conforming to this profile, the allowed combinations of audio format, maximum number of channels, maximum elementary stream bitrate, and sample rate are defined in Table A 3.

Audio Format	Max. No. Channels	Sample Rate	Max. Bitrate	Bitrate Calculation
MPEG-4 AAC [2-Channel]	2	48 kHz	192 Kbps	Section 5.3.2.2.2.4
MPEG-4 HE AAC v2	2	48 kHz	192 Kbps	Section 5.3.4.2.2.3
MPEG-4 HE AAC v2 with	5.1	48 kHz	192 Kbps	Section 5.3.5.2.2.3

Table A - 3 – Allowed Audio Formats in PD Media Profile

MPEG Surround		
MFEG Suffound		

A.5.2. MPEG-4 AAC Formats

A.5.2.1. MPEG-4 AAC LC [2-Channel]

A.5.2.1.1. Storage of MPEG-4 AAC [2-Channel] Elementary Streams

A.5.2.1.1.1. AudioSampleEntry Box for MPEG-4 AAC LC [2-Channel]

- For content conforming to this profile, the following fields SHALL have pre-determined values as defined:
 - sampleRate SHALL be set to 48000

A.5.2.1.1.2. AudioSpecificConfig

- For content conforming to this profile, the following fields SHALL have pre-determined values as defined:
 - samplingFrequencyIndex = 0x3 (48000 Hz)

A.5.2.1.2. MPEG-4 AAC Elementary Stream Constraints

A.5.2.1.2.1. General Encoding Constraints

For content conforming to this profile, the following additional restrictions apply:

- The sampling frequency SHALL be 48 kHz
- The maximum bit rate SHALL NOT exceed 192 Kbps

A.5.2.2. MPEG-4 HE AAC v2

A.5.2.2.1. Storage of MPEG-4 HE AAC v2 Elementary Streams

- A.5.2.2.1.1. AudioSampleEntry Box for MPEG-4 HE AAC v2
- For content conforming to this profile, the following fields SHALL have pre-determined values as defined:
 - sampleRate SHALL be set to 48000

A.5.2.2.1.2. AudioSpecificConfig

- For content conforming to this profile, the following fields SHALL have pre-determined values as defined:
 - samplingFrequencyIndex = 0x6 (24000 Hz)
 - extensionSamplingFrequencyIndex = 0x3 (48000 Hz)

A.5.2.2.2. MPEG-4 HE AAC v2 Elementary Stream Constraints

A.5.2.2.2.1. General Encoding Constraints

For content conforming to this profile, the following additional restrictions apply:

- The sampling frequency SHALL be 48 kHz
- The maximum bit rate SHALL not exceed 192 Kbps

A.5.2.3. MPEG-4 HE AAC v2 with MPEG Surround

A.5.2.3.1. MPEG-4 HE AAC v2 with MPEG Surround Elementary Stream Constraints

A.5.2.3.1.1. General Encoding Constraints

For content conforming to this profile, the following additional restrictions apply:

• The maximum bit rate of the MPEG-4 AAC, HE AAC or HE AAC v2 elementary stream in combination with MPEG Surround SHALL NOT exceed 192 Kbps.

A.6. Constraints on Subtitles

Content conforming to this profile SHALL comply with all of the requirements and constraints defined in Section 6, Subtitle Elementary Streams, with the following additional constraints:

- A DECE CFF Container MAY contain zero or more subtitle tracks, but SHALL NOT contain more than 255 subtitle tracks.
- If a subtitle track is present, it SHALL NOT use images.
- The duration of a subtitle track SHALL NOT exceed the duration of the longest audio or video track in the file.
- Every subtitle track fragment except the last fragment of a subtitle track SHALL have a duration of at least one second. The last track fragment of a subtitle track MAY have a duration of less than one second.

- A subtitle track fragment MAY have a duration up to the duration of the longest audio or video track in the files.
- A CFF-TT text subtitle track SHALL be authored to not exceed the following text rendering performance factor:

Property	Performance Factor (1/s)
Non-CJK text rendering performance factor (Ren)	1.2
CJK text rendering performance factor (Ren)	0.6

Table A - 4 - Text Rendering Performance Factor

Where:

- ➢ CJK = Chinese, Japanese, Korean Glyphs.
- > The above table defines performance applying to all supported font styles (including provision of outline border).
- A CFF-TT text subtitle track SHALL be authored to not exceed the following normalized glyph Buffer Size:

Table A - 5 – Normalized Glyph Buffer Size

Property	Buffer Size
Maximum Normalized Glyph Buffer Size	1

• A CFF-TT text subtitle track SHALL be authored to not exceed the following normalized glyph copy performance factor:

Table A - 6 - Normalized Glyph Copy Performance Factor

Property	Performance Factor (1/s)
Normalized glyph copy performance factor (GCpy)	12

• A CFF-TT text subtitle track SHALL be authored to not exceed the following normalized background drawing performance factor:

Property	Performance Factor (1/s)
Normalized background drawing performance factor (BDraw)	12

Table A - 7 – Background Drawing Performance Factor

A.7. Additional Constraints

Content conforming to this profile SHALL have no additional constraints.

Annex B. SD Media Profile Definition

B.1. Overview

The SD profile defines download-only and progressive download audio-visual content for standard definition devices.

B.1.1. MIME Media Type Profile Level Identification

The MIME media type parameter profile-level-id for this profile SHALL be "sdv1".

B.1.2. Container Profile Identification

Content conforming to this profile SHALL be identified by the presence of an Asset Information Box (`ainf'), as defined in Section 2.2.4 with the following values:

• The most significant 8 bits of the profile_version field SHALL be set to the [UNICODE] UTF-8 value of "s" (0x73).

B.2. Constraints on File Structure

Content conforming to this profile SHALL comply with all of the requirements and constraints defined in Section 2, The Common File Format, with the additional constraints defined here.

• The Protection System Specific Header Box ('pssh') SHALL only be placed in the Movie Box ('moov'), if present in the file.

B.3. Constraints on Encryption

Content conforming to this profile SHALL comply with all of the requirements and constraints defined in Section 3, Encryption of Track Level Data, with the additional constraints defined here.

- Encrypted tracks SHALL restrict the value of default_IV_size in `tenc' to 0x8, and the value of IV_size in `seig' (when sample groups are present) to 0x0 or 0x8.
- Encrypted audio tracks SHALL be encrypted using a single key ("audio key").
- Encrypted video tracks SHALL be encrypted using a single key ("video key").
- The video key and audio key SHALL be the same key.
- Subtitle tracks SHALL NOT be encrypted.

Note: Encryption is not mandatory.

B.4. Constraints on Video

Content conforming to this profile SHALL comply with all of the requirements and constraints defined in Section 4, Video Elementary Streams, with the additional constraints defined here.

- Content conforming to this profile SHALL contain exactly one video track, and that track SHALL be an AVC video track.
- Every video track fragment except the last fragment of a video track SHALL have a duration of at least one second. The last track fragment of a video track MAY have a duration of less than one second.
- A video track fragment SHALL have a duration no greater than 3.003 seconds.

B.4.1. AVC Profile and Level

- Content conforming to this profile SHALL comply with the Constrained Baseline Profile defined in [H264].
- Content conforming to this profile SHALL comply with the constraints specified for Level 3 defined in [H264].

B.4.2. Data Structure for AVC video track

B.4.2.1. Track Header Box ('tkhd')

- For content conforming to this profile, the following fields of the Track Header Box SHALL be set as defined below:
 - flags = 0x000007, except for the case where the track belongs to an alternate group

B.4.2.2. Video Media Header Box ('vmhd')

- For content conforming to this profile, the following fields of the Video Media Header Box SHALL be set as defined below:
 - graphicsmode = 0
 - opcolor = {0,0,0}

B.4.3. Constraints on H.264 Elementary Streams

B.4.3.1. Maximum Bit Rate

• For content conforming to this profile, the maximum bitrate for H.264 elementary streams SHALL be 10x10⁶ bits/sec; see Section 4.3.6 for more information on the calculation of H.264 elementary stream maximum bitrate.

B.4.3.2. Sequence Parameter Set (SPS)

- For content conforming to this profile, the condition of the following fields SHALL NOT change throughout an H.264 elementary stream:
 - pic_width_in_mbs_minus1
 - pic_height_in_map_units_minus1

B.4.3.2.1. Visual Usability Information (VUI) Parameters

- For content conforming to this profile, the following fields SHALL have pre-determined values as defined:
 - video_full_range_flag SHALL be set to 0 if exists
 - low_delay_hrd_flag SHALL be set to 0
 - colour_primaries, if present, SHALL be set to [1, 5 or 6]^(*)
 - transfer_characteristics, if present, SHALL be set to 1
 - matrix_coefficients, if present, SHALL be set to [1, 5 or 6] (*)
 - overscan_appropriate, if present, SHALL be set to 0

(*)A value of 5 SHALL be set ONLY if the aspect_ratio_idc is set to 2 or 4 (*)A value of 6 SHALL be set ONLY if the aspect_ratio_idc is set to 3 or 5

- For content conforming to this profile, the condition of the following fields SHALL NOT change throughout an H.264 elementary stream:
 - aspect_ratio_idc
 - cpb_cnt_minus1, if exists
 - bit_rate_scale, if exists
 - bit_rate_value_minus1, if exists
 - cpb_size_scale, if exists
 - cpb_size_value_minus1, if exists

B.4.3.3. Picture Formats

In the following tables, the SD Media Profile defines several picture formats in the form of frame size and frame rate. *Frame size* is defined as the maximum display width and height of the picture in square pixels after AVC cropping and subsample rescaling is applied. For each picture format defined, one or more allowed value combinations are specified for horizontal and vertical sub-sample factors, which are necessary for selecting valid Track Header Box width and height properties, as specified in Section 2.3.5. In addition, corresponding constraints are also specified for the AVC coding parameters pic_width_in_mbs_minus1, pic_height_in_map_units_minus1, and aspect_ratio_idc.

When sub-sampling is applied, at least one of either the width or the height of the encoded picture size SHALL match the value specified in the "Max. Size Encoded" column in the following Tables. See Section 4.5 for more information.

Frame rate is defined as a ratio corresponding to a real number. This number SHALL precisely (with no rounding error permitted) match the value calculated from the following equation:

```
frame rate = time_scale ÷ (2 * num_units_in_tick)
```

Note: time_scale and num_units_in_tick are AVC coding parameters. Based on the restrictions defined in Section 4.3.4.1, this equation applies to all content conforming to this Profile.

- The video track in a CFF file conforming to this profile SHALL comply with the constraints of exactly one of the listed picture formats.
 - Table B 1 lists the picture formats and associated constraints supported by this profile for 24 Hz, 30 Hz and 60 Hz content.
 - Table B 2 lists the picture formats and associated constraints supported by this profile for 25 Hz and 50 Hz content.

Pictur	Picture Formats			Sub-sample	e Factors	AVC Constraints				
Frame size (width x height)	Picture aspect	Frame rate	Horiz.	Vert.	Max. size encoded	pic_width_in_ mbs_minus1	pic_height_in_ma p_units_minus1	aspect_ ratio_idc	sar_ width	sar_ height
			1.1	1	704 x 480	up to 43	up to 29	3	-	-
		24000	1	1	640 x 480	up to 39	up to 29	1	-	-
640 x 480	1.333	÷1001, 30000	0.75	1	480 x 480	up to 29	up to 29	14	-	-
		÷1001	0.75	0.75	480 x 360	up to 29	up to 22*	1	-	-
			0.5	0.75	320 x 360	up to 19	up to 22*	15	-	-
640 x 480	1.333	60000	464/640	0.75	464 x 360	up to 28	up to 22*	255	30	29
010 x 100	÷1001	÷1001	0.5	0.75	320 x 360	up to 19	up to 22*	15	-	-
			1	1	854 x 480	up to 53*	up to 29	1	-	-
854 x 480	1.778	24000	704/854	1	704 x 480	up to 43	up to 29	5	-	-
054 x 400	1.770	÷1001	640/854	1	640 x 480	up to 39	up to 29	14	-	-
			640/854	0.75	640 x 360	up to 39	up to 22*	1	-	-
			426/854	0.75	426 x 360	up to 26*	up to 22*	15	-	-
			704/854	1	704 x 480	up to 43	up to 29	5	-	-
854 x 480	1.778	30000	640/854	1	640 x 480	up to 39	up to 29	14	-	-
	÷1001	640/854	0.75	640 x 360	up to 39	up to 22*	1	-	-	
			426/854	0.75	426 x 360	up to 26*	up to 22*	15	-	-
854 x 480	1.778	60000 ÷1001	426/854	0.75	426 x 360	up to 26*	up to 22*	15	-	-

Table B - 1 - Picture Formats and Constraints of SD Media Profile for 24 Hz, 30 Hz & 60 Hz Content

* Indicates that maximum encoded size is not an exact multiple of macroblock size.

Note: Publishers creating files that conform to this Media Profile who expect there to be dynamic ad insertion SHOULD NOT use vertical static sub-sampling (i.e. vertical sub-sample factors other than 1).

Picture Formats			Sub-sample Factors				AVC Constraints			
Frame size (width x height)	Picture aspect	Frame rate	Horiz.	Vert.	Max. size encoded	pic_width_in_ mbs_minus1	pic_height_in_map _units_minus1	aspect_ ratio_idc	sar_ width	sar_ height
			1.1	1.2	704 x 576	up to 43	up to 35	2	-	-
			1	1	640 x 480	up to 39	up to 29	1	-	-
640 x 480	1.333	25000 ÷1000	0.75	1	480 x 480	up to 29	up to 29	14	-	-
			0.75	0.75	480 x 360	up to 29	up to 22*	1	-	-
			0.5	0.75	320 x 360	up to 19	up to 22*	15	-	-
640 400	4.000	50000	0.75	0.75	480 x 360	up to 29	up to 22*	1	-	-
640 x 480 1.333 50000 ÷1000	0.5	0.75	320 x 360	up to 19	up to 22*	15	-	-		
			1	1	854 x 480	up to 53	up to 29	1	-	-
			704/854	1.2	704 x 576	up to 43	up to 35	4	-	-
854 x 480	1.778	25000 ÷1000	640/854	1	640 x 480	up to 39	up to 29	14	-	-
			640/854	0.75	640 x 360	up to 39	up to 22*	1	-	-
			426/854	0.75	426 x 360	up to 26*	up to 22*	15	-	-
		50000	⁵⁶⁰ /854	0.75	560 x 360	up to 34	up to 22*	255	9	8
854 x 480	1.778	÷1000	426/854	0.75	426 x 360	up to 26*	up to 22*	15	-	-

Table B - 2 - Picture Formats and Constraints of SD Media Profile for 25 Hz & 50 Hz Content

* Indicates that maximum encoded size is not an exact multiple of macroblock size.

Note: Publishers creating files that conform to this Media Profile who expect there to be dynamic ad insertion SHOULD NOT use vertical static sub-sampling (i.e. vertical sub-sample factors other than 1).

B.5. Constraints on Audio

Content conforming to this profile SHALL comply with all of the requirements and constraints defined in Section 5, Audio Elementary Streams, with the additional constraints defined here.

- A DECE CFF Container SHALL NOT contain more than 32 audio tracks.
- Every audio track fragment except the last fragment of an audio track SHALL have a duration of at least one second. The last track fragment of an audio track MAY have a duration of less than one second.
- An audio track fragment SHALL have a duration no greater than six seconds.

B.5.1. Audio Formats

• Content conforming to this profile SHALL contain at least one MPEG-4 AAC [2-Channel] audio track.

For content conforming to this profile, the allowed combinations of audio format, maximum number of channels, maximum elementary stream bitrate, and sample rate are defined in Table B - 3.

Audio Format	Max. No. Channels	Sample Rate	Max. Bitrate	Bitrate Calculation
MPEG-4 AAC [2-Channel]	2	48 kHz	192 Kbps	Section 5.3.2.2.2.4
MPEG-4 AAC [5.1-channel]	5.1	48 kHz	960 Kbps	Section 5.3.3.2.2.4
AC-3 (Dolby Digital)	5.1	48 kHz	640 Kbps	Section 5.5.1.2.3
Enhanced AC-3 (Dolby Digital Plus)	5.1	48 kHz	3024 Kbps	Section 5.5.2.2.5
DTS	5.1	48 kHz	1536 Kbps	Section 5.6.2.2
DTS-HD	5.1	48 kHz	3018 Kbps	Section 5.6.2.2

Table B - 3 - Allowed Audio Formats in SD Media Profile

B.5.2. MPEG-4 AAC Formats

B.5.2.1. MPEG-4 AAC LC [2-Channel]

- B.5.2.1.1. Storage of MPEG-4 AAC [2-Channel] Elementary Streams
- B.5.2.1.1.1. AudioSampleEntry Box for MPEG-4 AAC LC [2-Channel]
- For content conforming to this profile, the following fields SHALL have pre-determined values as defined:
 - sampleRate SHALL be set to 48000
- B.5.2.1.1.2. AudioSpecificConfig
- For content conforming to this profile, the following fields SHALL have pre-determined values as defined:
 - samplingFrequencyIndex = 0x3 (48000 Hz)

B.5.2.1.2. MPEG-4 AAC [2-Channel] Elementary Stream Constraints

B.5.2.1.2.1. General Encoding Constraints

For content conforming to this profile, the following additional restrictions apply:

- The sampling frequency SHALL be 48 kHz
- The maximum bit rate SHALL NOT exceed 192 Kbps

B.5.2.2. MPEG-4 AAC LC [5.1-Channel]

B.5.2.2.1. Storage of MPEG-4 AAC [5.1-Channel] Elementary Streams

B.5.2.2.1.1. AudioSampleEntry Box for MPEG-4 AAC LC [5.1-Channel]

- For content conforming to this profile, the following fields SHALL have pre-determined values as defined:
 - sampleRate SHALL be set to 48000

B.5.2.2.1.2. AudioSpecificConfig

- For content conforming to this profile, the following fields SHALL have pre-determined values as defined:
 - samplingFrequencyIndex = 0x3 (48000 Hz)

B.5.2.2.1.3. program_config_element

- For content conforming to this profile, the following fields SHALL have pre-determined values as defined:
 - sampling_frequency_index = 3 (for 48 kHz)
- B.5.2.2.2. MPEG-4 AAC [5.1-channel] Elementary Stream Constraints
- B.5.2.2.2.1. General Encoding Constraints

For content conforming to this profile, the following additional restrictions apply:

• The sampling frequency SHALL be 48 kHz

B.6. Constraints on Subtitles

Content conforming to this profile SHALL comply with all of the requirements and constraints defined in Section 6, Subtitle Elementary Streams, with the following additional constraints:

- A DECE CFF Container MAY contain zero or more subtitle tracks, but SHALL NOT contain more than 255 subtitle tracks.
- The duration of a subtitle track SHALL NOT exceed the duration of the longest audio or video track in the file.
- Every subtitle track fragment except the last fragment of a subtitle track SHALL have a duration of at least one second. The last track fragment of a subtitle track MAY have a duration of less than one second.
- A CFF-TT subtitle track fragment MAY have a duration up to the duration of the longest audio or video track in the files.
- A CFF-TT text subtitle track SHALL be authored to not exceed the following text rendering performance factor:

Property	Performance Factor (1/s)
Non-CJK text rendering performance factor (Ren)	1.2
CJK text rendering performance factor (Ren)	0.6

Where:

- ➢ CJK = Chinese, Japanese, Korean Glyphs.
- The above table defines performance applying to all supported font styles (including provision of outline border).
- A CFF-TT text subtitle track SHALL be authored to not exceed the following normalized glyph Buffer Size:

Table B - 5 – Normalized Glyph Buffer Size

Property	Buffer Size
Maximum Normalized Glyph Buffer Size	1

• A CFF-TT text subtitle track SHALL be authored to not exceed the following normalized glyph copy performance factor:

Table B - 6 - Normalized Glyph Copy Performance Factor

Property	Performance Factor (1/s)
Normalized glyph copy performance factor (GCpy)	12

• A CFF-TT text subtitle track and image subtitle track SHALL be authored to not exceed the following normalized background drawing performance factor:

Table B - 7 – Backgroup Drawing Performance Factor

Property	Performance Factor (1/s)
Normalized background drawing performance factor (BDraw)	12

- Images referenced in a subtitle track SHALL be authored such that their size and position falls within the bounds of the width and height parameters of the Track Header Box (`tkhd') of the video track.
- A CFF-TT image subtitle track SHALL be authored to not exceed the following image decoding rate:

Table B - 8 - Image Decoding Rate

Property	Constraint
Image Decoding rate	1 x 2 ²⁰ pixels per second

• A CFF-TT image subtitle track SHALL be authored to not exceed the following normalized image copy performance factor:

Table B - 9 - Normalized Image Copy Performance Factor

Property	Performance Factor (1/s)
Normalized image copy performance factor (ICpy)	6

B.7. Additional Constraints

Content conforming to this profile SHALL have no additional constraints.

Annex C. HD Media Profile Definition

C.1. Overview

The HD profile defines download-only and progressive download audio-visual content for high definition devices.

C.1.1. MIME Media Type Profile Level Identification

The MIME media type parameter profile-level-id for this profile SHALL be "hdv1".

C.1.2. Container Profile Identification

Content conforming to this profile SHALL be identified by the presence of an Asset Information Box (`ainf'), as defined in Section 2.2.4 with the following values:

• The most significant 8 bits of the profile_version field SHALL be set to the [UNICODE] UTF-8 value of "h" (0x68).

C.2. Constraints on File Structure

Content conforming to this profile SHALL comply with all of the requirements and constraints defined in Section 2, The Common File Format, with the additional constraints defined here.

• The Protection System Specific Header Box ('pssh') SHALL only be placed in the Movie Box ('moov'), if present in the file.

C.3. Constraints on Encryption

Content conforming to this profile SHALL comply with all of the requirements and constraints defined in Section 3, Encryption of Track Level Data, with the additional constraints defined here.

- Encrypted tracks SHALL restrict the value of default_IV_size in `tenc' to 0x8, and the value of IV_size in `seig' (when sample groups are present) to 0x0 or 0x8.
- Encrypted audio tracks SHALL be encrypted using a single key ("audio key").
- Encrypted video tracks SHALL be encrypted using a single key ("video key").
- The video key SHOULD be separate (independently chosen) from the audio key.

Note: Any requirements for devices to use an elevated level of hardware as opposed to software robustness in protecting the video portion of DECE content will *not* apply for content where video is encrypted using the same key as audio.

• Subtitle tracks SHALL NOT be encrypted.

Note: Encryption is not mandatory.

C.4. Constraints on Video

Content conforming to this profile SHALL comply with all of the requirements and constraints defined in Section 4, Video Elementary Streams, with the additional constraints defined here.

- Content conforming to this profile SHALL contain exactly one video track, and that track SHALL be an AVC video track.
- Every video track fragment except the last fragment of a video track SHALL have a duration of at least one second. The last track fragment in a video track MAY have a duration of less than one second.
- A video track fragment SHALL have a duration no greater than 3.003 seconds.

C.4.1. AVC Profile and Level

- Content conforming to this profile SHALL comply with the High Profile defined in [H264].
- Content conforming to this profile SHALL comply with the constraints specified for Level 4 defined in [H264].

C.4.2. Data Structure for AVC video track

C.4.2.1. Track Header Box ('tkhd')

- For content conforming to this profile, the following fields of the Track Header Box SHALL be set as defined below:
 - flags = 0x000007, except for the case where the track belongs to an alternate group

C.4.2.2. Video Media Header Box ('vmhd')

- For content conforming to this profile, the following fields of the Video Media Header Box SHALL be set as defined below:
 - graphicsmode = 0
 - opcolor = {0,0,0}

C.4.3. Constraints on H.264 Elementary Streams

C.4.3.1. Maximum Bit Rate

• For content conforming to this profile, the maximum bitrate for H.264 elementary streams SHALL be 25.0x10⁶ bits/sec; see Section 4.3.6 for more information on the calculation of H.264 elementary stream maximum bitrate.

C.4.3.2. Sequence Parameter Set (SPS)

- For content conforming to this profile, the condition of the following fields SHALL NOT change throughout an H.264 elementary stream:
 - pic_width_in_mbs_minus1
 - pic_height_in_map_units_minus1

C.4.3.2.1. Visual Usability Information (VUI) Parameters

- For content conforming to this profile, the following fields SHALL have pre-determined values as defined:
 - video_full_range_flag SHALL be set to 0 if exists
 - low_delay_hrd_flag SHALL be set to 0
 - colour_primaries, if present, SHALL be set to 1
 - transfer_characteristics, if present, SHALL be set to 1
 - matrix_coefficients, if present, SHALL be set to 1
 - overscan_appropriate, if present, SHALL be set to 0
- For content conforming to this profile, the condition of the following fields SHALL NOT change throughout an H.264 elementary stream:
 - aspect_ratio_idc
 - cpb_cnt_minus1, if exists
 - bit_rate_scale, if exists
 - bit_rate_value_minus1, if exists
 - cpb_size_scale, if exists
 - cpb_size_value_minus1, if exists

C.4.3.3. Picture Formats

In the following tables, the HD Media Profile defines several picture formats in the form of frame size and frame rate. *Frame size* is defined as the maximum display width and height of the picture in square pixels after AVC cropping and subsample rescaling is applied. For each picture format defined, one or more allowed value combinations are specified for horizontal and vertical sub-sample factors, which are necessary for selecting valid Track Header Box width and height properties, as specified in Section 2.3.5. In addition, corresponding constraints are also specified for the AVC coding parameters pic_width_in_mbs_minus1, pic_height_in_map_units_minus1, and aspect_ratio_idc.

When sub-sampling is applied, at least one of either the width or the height of the encoded picture size SHALL match the value specified in the "Max. Size Encoded" column in the following Tables. See Section 4.5 for more information.

Frame rate is defined as a ratio corresponding to a real number. This number SHALL precisely (with no rounding error permitted) match the value calculated from the following equation:

frame rate = time_scale ÷ (2 * num_units_in_tick)

Note: time_scale and num_units_in_tick are AVC coding parameters. Based on the restrictions defined in Section 4.3.4.1, this equation applies to all content conforming to this Profile.

- The video track in a CFF file conforming to this profile SHALL comply with the constraints of exactly one of the listed picture formats.
 - Table C 1 lists the picture formats and associated constraints supported by this profile for 24 Hz, 30 Hz and 60 Hz content.
 - Table C 2 lists the picture formats and associated constraints supported by this profile for 25 Hz and 50 Hz content.

Table C - 1 – Picture Formats and Constraints of HD Media Profile for 24 Hz, 30 Hz & 60 Hz Content

Pictur	e Formats		Sub-sample Factors		AVC Constraints			
Frame size (width x height)	Picture aspect	Frame rate	Horiz.	Vert.	Max. size encoded	pic_width_in_ mbs_minus1	pic_height_in_map _units_minus1	aspect_ ratio_idc
		24000 ÷1001,	1	1	1280 x 720	up to 79	up to 44	1
1280 x 720	1.778	30000 ÷1001,	0.75	1	960 x 720	up to 59	up to 44	14
		60000 ÷1001	0.5	1	640 x 720	up to 39	up to 44	16
		24000	1	1	1920 x 1080	up to 119	up to 67*	1
1920 x 1080	1.778	÷1001,	0.75	1	1440 x 1080	up to 89	up to 67*	14
		30000 ÷1001	0.75	0.75	1440 x 810	up to 89	up to 50*	1
			0.5	0.75	960 x 810	up to 59	up to 50*	15

* Indicates that maximum encoded size is not an exact multiple of macroblock size.

Pictur	e Formats		Sub-sample Factors		AVC Constraints			
Frame size (width x height)	Picture aspect	Frame rate	Horiz.	Vert.	Max. size encoded	pic_width_in_ mbs_minus1	pic_height_in_map _units_minus1	aspect_ ratio_idc
		25000	1	1	1280 x 720	up to 79	up to 44	1
1280 x 720	1.778	÷1000, 50000	0.75	1	960 x 720	up to 59	up to 44	14
		÷1000	0.5	1	640 x 720	up to 39	up to 44	16
			1	1	1920 x 1080	up to 119	up to 67*	1
1920 x 1080	1.778	25000 ÷1000	0.75	1	1440 x 1080	up to 89	up to 67*	14
			0.75	0.75	1440 x 810	up to 89	up to 50*	1
			0.5	0.75	960 x 810	up to 59	up to 50*	15

Table C - 2 - Picture Formats and Constraints of HD Media Profile for 25 Hz & 50 Hz Content

* Indicates that maximum encoded size is not an exact multiple of macroblock size.

Note: Publishers creating files that conform to this Media Profile who expect there to be dynamic ad insertion SHOULD NOT use vertical static sub-sampling (i.e. vertical sub-sample factors other than 1).

C.5. Constraints on Audio

Content conforming to this profile SHALL comply with all of the requirements and constraints defined in Section 5, Audio Elementary Streams, with the additional constraints defined here.

- A DECE CFF Container SHALL NOT contain more than 32 audio tracks.
- Every audio track fragment except the last fragment of an audio track SHALL have a duration of at least one second. The last track fragment in an audio track MAY have a duration of less than one second.
- An audio track fragment SHALL have a duration no greater than six seconds.

C.5.1. Audio Formats

- Content conforming to this profile SHALL contain at least one MPEG-4 AAC [2-Channel] audio track.
- For content conforming to this profile, the allowed combinations of audio format, maximum number of channels, maximum elementary stream bitrate, and sample rate are defined in Table C 3.

Audio Format	Max. No. Channels	Sample Rate	Max. Bitrate	Bitrate Calculation
MPEG-4 AAC [2-Channel]	2	48 kHz	192 Kbps	Section 5.3.2.2.2.4
MPEG-4 AAC [5.1-Channel]	5.1	48 kHz	960 Kbps	Section 5.3.3.2.2.4
AC-3 (Dolby Digital)	5.1	48 kHz	640 Kbps	Section 5.5.1.2.3
Enhanced AC-3 (Dolby Digital Plus)	7.1	48 kHz	3024 Kbps	Section 5.5.2.2.5
DTS	6.1	48 kHz	1536 Kbps	Section 5.6.2.2
	5.1	48 kHz or 96 kHz	1536 Kbps	Section 5.6.2.2
DTS-HD	7.1	48 kHz or 96 kHz	6123 Kbps	Section 5.6.2.2
DTS-HD Master Audio	8	48 kHz or 96 kHz	24.5 Mbps	Section 5.6.2.2
MLP (Dolby TrueHD)	8	48 kHz or 96 kHz	18 Mbps	Section 5.5.3.2.4

Table C - 3 – Allowed Audio Formats in HD Media Profile

C.5.2. MPEG-4 AAC Formats

C.5.2.1. MPEG-4 AAC LC [2-Channel]

- C.5.2.1.1. Storage of MPEG-4 AAC [2-Channel] Elementary Streams
- C.5.2.1.1.1. AudioSampleEntry Box for MPEG-4 AAC LC [2-Channel]
- For content conforming to this profile, the following fields SHALL have pre-determined values as defined:
 - sampleRate SHALL be set to 48000

C.5.2.1.1.2. AudioSpecificConfig

- For content conforming to this profile, the following fields SHALL have pre-determined values as defined:
 - samplingFrequencyIndex = 0x3 (48000 Hz)

C.5.2.1.2. MPEG-4 AAC [2-Channel] Elementary Stream Constraints

C.5.2.1.2.1. General Encoding Constraints

For content conforming to this profile, the following additional restrictions apply:

- The sampling frequency SHALL be 48 kHz
- The maximum bit rate SHALL NOT exceed 192 Kbps

C.5.2.2. MPEG-4 AAC LC [5.1-Channel]

C.5.2.2.1. Storage of MPEG-4 AAC [5.1-Channel] Elementary Streams

C.5.2.2.1.1. AudioSampleEntry Box for MPEG-4 AAC LC [5.1-Channel]

- For content conforming to this profile, the following fields SHALL have pre-determined values as defined:
 - sampleRate SHALL be set to 48000

C.5.2.2.1.2. AudioSpecificConfig

- For content conforming to this profile, the following fields SHALL have pre-determined values as defined:
 - samplingFrequencyIndex = 0x3 (48000 Hz)

C.5.2.2.1.3. program_config_element

- For content conforming to this profile, the following fields SHALL have pre-determined values as defined:
 - sampling_frequency_index = 3 (for 48 kHz)
- C.5.2.2.2. MPEG-4 AAC [5.1-channel] Elementary Stream Constraints
- C.5.2.2.2.1. General Encoding Constraints

For content conforming to this profile, the following additional restrictions apply:

• The sampling frequency SHALL be 48 kHz

C.6. Constraints on Subtitles

Content conforming to this profile SHALL comply with all of the requirements and constraints defined in Section 6, Subtitle Elementary Streams, with the following additional constraints:

- A DECE CFF Container MAY contain zero or more subtitle tracks, but SHALL NOT contain more than 255 subtitle tracks.
- The duration of a subtitle track SHALL NOT exceed the duration of the longest audio or video track in the file.
- Every subtitle track fragment except the last fragment of a subtitle track SHALL have a duration of at least one second. The last track fragment in a subtitle track MAY have a duration of less than one second.
- A subtitle track fragment MAY have a duration up to the duration of the longest audio or video track in the files.
- A CFF-TT text subtitle track SHALL be authored to not exceed the following text rendering performance factor:

Property	Performance Factor (1/s)
Non-CJK text rendering performance factor (Ren)	1.2
CJK text rendering performance factor (Ren)	0.6

Table C - 4 - Text Rendering Performance Factor

Where:

- ➢ CJK = Chinese, Japanese, Korean Glyphs.
- > The above table defines performance applying to all supported font styles (including provision of outline border).
- A CFF-TT text subtitle track SHALL be authored to not exceed the following normalized glyph buffer size:

Property	Buffer Size
Maximum Normalized Glyph Buffer Size	1

Table C - 5 – Normalized Glyph Buffer Size

• A CFF-TT text subtitle track SHALL be authored to not exceed the following normalized glyph copy performance factor:

Table C - 6 - Normalized Glyph Copy Performance Factor

Property	Performance Factor (1/s)
Normalized glyph copy performance factor (Cpy)	12

• A CFF-TT text subtitle track and image subtitle track SHALL be authored to not exceed the following normalized background drawing performance factor:

 Table C - 7
 - Background Drawing Performance Factor

Property	Performance Factor (1/s)
Normalized background drawing performance factor (BDraw)	12

- Images referenced in a subtitle track SHALL be authored such that their size and position falls within the bounds of the width and height parameters of the Track Header Box (`tkhd') of the video track.
- A CFF-TT image subtitle track SHALL be authored to not exceed the following image decoding rate:

Table C - 8- Image Decoding Rates

Property	Constraint
Image Decoding rate	1 x 2 ²⁰ pixels per second

• A CFF-TT image subtitle track SHALL be authored to not exceed the following normalized image copy performance factor:

Table C - 9 – Image Copy Performance Factor

Property	Performance Factor (1/s)
Normalized image copy performance factor (ICpy)	6

C.7. Additional Constraints

Content conforming to this profile SHALL have no additional constraints.

Annex D. Subtitle Language Considerations

D.1. Overview

CFF-TT subtitle tracks are associated with a "language" as specified by MetadataMovie/TrackMetadata/Track/Subtitle/Language in Required Metadata (see Section 2.1.2.1). This section is intended to provide additional information regarding CFF-TT subtitle "languages".

In this section, unless explicitly specified otherwise, the term "Primary Language Subtag" is as defined in [RFC5646] and specified Language Subtags are per those defined in [IANA-LANG].

D.2. Recommended Unicode Code Points per Subtitle Language

Table D-1 defines the set of Unicode Code Points that SHOULD be used in text-based CFF-TT subtitle tracks that are associated with a "language" containing the specified "Primary Language Subtag". Unicode Code Points are per those defined in [UNICODE].

Language (Informative)	Primary Lang Subtags (Normative)	Unicode Code Points (Normative)
All	"x-ALL"	(Basic Latin)
	(for the purposes of this specification, this [RFC5646] private use subtag sequence is considered to represent all possible languages as defined in [IANA-LANG])	U+0020 - U+007E (Latin-1 Supplement) U+00A0 - U+00FF (Latin Extended-A) U+0152 : LATIN CAPITAL LIGATURE OE U+0153 : LATIN SMALL LIGATURE OE U+0160 : LATIN CAPITAL LETTER S WITH CARON U+0161 : LATIN SMALL LETTER S WITH CARON U+0178 : LATIN CAPITAL LETTER Y WITH DIAERESIS U+017D : LATIN CAPITAL LETTER Z WITH CARON U+017E : LATIN SMALL LETTER Z WITH CARON (Latin Extended-B) U+0192 : LATIN SMALL LETTER F WITH HOOK (Spacing Modifier Letters) U+02DC : SMALL TILDE

Table D - 1 - Recommended Unicode Code Points per Language

		(General Punctuation)
		U+2010 - U+2015 : Dashes
		U+2016 - U+2027 : General punctuation
		U+2030 - U+203A : General punctuation
		(Currency symbols)
		U+20AC : EURO SIGN
		(Letterlike Symbols)
		U+2103 : DEGREES CELSIUS
		U+2109 : DEGREES FAHRENHEIT
		U+2120: SERVICE MARK SIGN
		U+2122 : TRADE MARK SIGN
		(Number Forms)
		U+2153 – U+215F : Fractions
		(Box Drawing)
		U+2500: BOX DRAWINGS LIGHT HORIZONTAL
		U+2502: BOX DRAWINGS LIGHT VERTICAL
		U+250C: BOX DRAWINGS LIGHT DOWN AND RIGHT
		U+2510: BOX DRAWINGS LIGHT DOWN AND LEFT
		U+2514: BOX DRAWINGS LIGHT UP AND RIGHT
		U+2518: BOX DRAWINGS LIGHT UP AND LEFT
		(Block Elements)
		U+2588: FULL BLOCK
		(Geometric Shapes)
		U+25A1: WHITE SQUARE
		(Musical Symbols)
		U+2669: QUARTER NOTE
		U+266A : EIGHTH NOTE
		U+266B: BEAMED EIGHTH NOTES
Albanian Languages (Informative)	Primary Lang Subtags (Normative)	Unicode Code Points (Normative)
Albanian	"sq"	Same as defined for the "x-ALL" subtag sequence
mballiali	ઝપ્	same as defined for the x-ALL subtag sequence

Baltic Languages (Informative)	Primary Lang Subtags (Normative)	Unicode Code Points (Normative)
Latvian, Lithuanian	"lv", "lt"	Same as defined for the "x-ALL" subtag sequence, except for "(Latin Extended-A)" which is re-defined below
		(Latin Extended-A)
		U+0100 - U+017F
Finnic Languages (Informative)	Primary Lang Subtags (Normative)	Unicode Code Points (Normative)
Finish	"fi"	Same as defined for the "x-ALL" subtag sequence
Estonian	"et"	Same as defined for the "x-ALL" subtag sequence, except for "(Latin Extended-A)" which is re-defined below
		(Latin Extended-A)
		U+0100 - U+017F
Germanic Languages (Informative)	Primary Lang Subtags (Normative)	Unicode Code Points (Normative)
Danish, Dutch/Flemish, English, German, Icelandic, Norwegian,	"da", "nl", "en", "de",	Same as defined for the "x-ALL" subtag sequence
Swedish	"is", "no", "sv"	
Greek Languages (Informative)	Primary Lang Subtags (Normative)	Unicode Code Points (Normative)
Greek	"el"	Same as defined for the "x-ALL" subtag sequence
		(Greek and Coptic)
		U+0386 : GREEK CAPITAL LETTER ALPHA WITH TONOS
		U+0387 : GREEK ANO TELEIA
		U+0388 – U+03CE : Letters
Romanic Languages (Informative)	Primary Lang Subtags (Normative)	Unicode Code Points (Normative)
Catalan, French, Italian	"ca", "fr", "it"	Same as defined for the "x-ALL" subtag sequence
Portuguese, Spanish	"pt", "es"	(Currency symbols)
		U+20A1 : COLON SIGN
		U+20A2 : CRUZEIRO SIGN
		U+20B3 : AUSTRAL SIGN
Romanian	"ro"	Same as defined for the "x-ALL" subtag sequence, except for "(Latin Extended-A)" which is re-defined below

		(Latin Extended-A)
		U+0100 - U+017F
Semitic Languages (Informative)	Primary Lang Subtags	Iluiada Cada Dainta (Namatina)
Semitic Languages (informative)	(Normative)	Unicode Code Points (Normative)
Arabic	"ar"	Same as defined for the "x-ALL" subtag sequence
		U+060C – U+060D : Punctuation
		U+061B : ARABIC SEMICOLON
		U+061E : ARABIC TRIPLE DOT PUNCTUATION MARK
		U+061F : ARABIC QUESTION MARK
		U+0621 – U+063A : Based on ISO 8859-6
		U+0640 – U+064A : Based on ISO 8859-6
		U+064B – U+0652 : Points from ISO 5559-6
		U+0660 – U+0669 : Arabic-Indic digits
		U+066A – U+066D : Punctuation
Hebrew	"he"	Same as defined for the "x-ALL" subtag sequence
		(Hebrew)
		U+05B0 – U+05C3 : Points and punctuation
		U+05D0 – U+05EA : Based on ISO 8859-8
		U+05F3 – U+05F4 : Additional punctuation
Slavic Languages (Informative)	Primary Lang Subtags (Normative)	Unicode Code Points (Normative)
Croatian, Czech, Polish, Slovenian, Slovak	"hr", "cs", "pl", "sl", "sk"	Same as defined for the "x-ALL" subtag sequence, except for "(Latin Extended-A)" which is re-defined below
		(Latin Extended-A)
		U+0100 - U+017F
Bosnian, Bulgarian, Macedonian,	"bs", "bg", "mk", "ru",	Same as defined for the "x-ALL" subtag sequence, except for "(Latin
Russian, Serbian, Ukrainian	"sr", "uk"	Extended-A)" which is re-defined below
		(Latin Extended-A)
		U+0100 - U+017F

Turkic Languages (Informative)	Primary Lang Subtags	(Cyrillic) U+0400 – U+040F : Cyrillic extensions U+0410 – U+044F : Basic Russian alphabet U+0450 – U+045F : Cyrillic extensions Unicode Code Points (Normative)
	(Normative)	
Turkish	"tr"	Same as defined for the "x-ALL" subtag sequence, except for "(Latin Extended-A)" which is re-defined (Latin Extended-A) U+0100 - U+017F
Kazakh	"kk"	Same as defined for the "x-ALL" subtag sequence, except for "(Latin Extended-A)" which is re-defined (Latin Extended-A) U+0100 - U+017F (Cyrillic) U+0400 - U+040F : Cyrillic extensions U+0410 - U+044F : Basic Russian alphabet U+0450 - U+045F : Cyrillic extensions
Ugric Languages (Informative)	Primary Lang Subtags (Normative)	Unicode Code Points (Normative)
Hungarian	"hu"	Same as defined for the "x-ALL" subtag sequence, except for "(Latin Extended-A)" which is re-defined below (Latin Extended-A) U+0100 - U+017F

Note: it is expected that additional Language Subtags and associated Unicode Code Points will be added to a future release of this specification.

D.3. Reference Font Family per Subtitle Language

tts:fontFamily	Primary Lang Subtags	Reference Font Family
monospaceSerif	All languages defined in D.2 above.	Courier New: http://www.microsoft.com/typography/fonts/family.aspx?FID=10
proportionalSansSerif	All languages defined in D.2 above with the exception of Semitic Languages.	Arial: <u>http://www.microsoft.com/typography/fonts/family.aspx?FID=8</u> Helvetica: <u>http://www.linotype.com/en/526/Helvetica-family.html</u>

Notes:

• the Reference Font Families were chosen because of their common use, general availability and the availability of license-free metric equivalent font families.

- Per Section 6.6.4.2, fonts that are 'metric compatible' can be substituted for Reference Font Family (a font is 'metric compatible' if it does not change text flow, although appearance may be different).
- It is expected that additional Reference Font Family definitions for other Languages will be added to a future release of this specification.

D.4. Typical Practice for Subtitles per Region (Informative)

Table D-2 below provides an informative summary of subtitle languages commonly used in the listed regions. Primary language and Primary Language Subtag are indicated, with additional common region or script variant Language Subtags in brackets.

Note that Table D-1 provides Unicode Code Points associated with "Primary Language Subtag".

Region	Subtitle Languages (Lang Subtags)	
ALL (worldwide)	English ("en")	
America (North)		
ALL	French ("fr") [Québécois ("fr-CA") or Parisian ("fr-FR")]	
United States	Spanish ("es") [Latin American ("es-419")]	
America (Central and	South)	
ALL	Spanish ("es") [Latin American ("es-419")]	
Brazil	Portuguese ("pt") [Brazilian ("pt-BR")]	
Asia, Middle East, and	Africa	
China	Chinese ("zh") [Simplified Mandarin ("zh-cmn-Hans")]	
Egypt	Arabic ("ar")	
Hong Kong	Chinese ("zh") [Cantonese ("zh-yue")]	
India	Hindi ("hi")	
	Tamil ("ta")	
	Telugu ("te")	
Indonesia	Indonesian ("id")	
Israel	Hebrew ("he")	
Japan	Japanese ("ja")	
Kazakhstan	Kazakh ("kk")	
Malaysia	Standard Malay ("zsm")	
South Korea	Korean ("ko")	
Taiwan	Chinese ("zh") [Traditional Mandarin ("zh-cmn-Hant")]	
Thailand	Thai ("th")	

Table D - 2 - Subtitles per Region

Region	Subtitle Languages (Lang Subtags)	
Vietnam	Vietnamese ("vi")	
Europe		
Benelux (Belgium, Netherlands, and Luxembourg)	French ("fr") [Parisian ("fr-FR")] Dutch/Flemish ("nl")	
Denmark	Danish ("da")	
Finland	Finnish ("fi")	
France	French ("fr") [Parisian ("fr-FR")] Arabic ("ar")	
Germany	German ("de") Turkish ("tr")	
Italy	Italian ("it")	
Norway	Norwegian ("no")	
Spain	Spanish ("sp") [Castilian ("sp-ES")] Catalan ("ca")	
Sweden	Swedish ("sv")	
Switzerland	French ("fr") ["fr-CH" or "fr-FR"] German ("de") ["de-CH"] Italian ("it") ["it-CH"]	
Albania	Albanian ("sq")	
Bulgaria	Bulgarian ("bg")	
Croatia	Croatian ("hr")	
Czech Republic	Czech ("cs")	
Estonia	Estonian ("et")	
Greece	Greek ("el")	
Hungary	Hungarian ("hu")	
Iceland	Icelandic ("is")	
Latvia	Latvian ("lv")	
Lithuania	Lithuanian ("lt")	
Macedonia	Macedonian ("mk")	
Poland	Polish ("pl")	
Portugal	Portuguese ("pt") [Iberian ("pt-PT")]	
Romania	Romanian ("ro")	
Russia	Russian ("ru")	
Serbia	Serbian ("sr")	
Slovakia	Slovak ("sk")	
Slovenia	Slovenian ("sl")	

Region	Subtitle Languages (Lang Subtags)	
Turkey	Turkish ("tr")	
Ukraine	Ukrainian ("uk")	

Note: it is expected that additional Language Subtags will be added to future releases of this specification.

Annex E. CFF Parameters

6.8.4 Parameter	6.8.5 Value	6.8.6 Description
DMEDIA_VERSION_NOPOINTS	107	This version of the DMedia specification, without point notation.
DMEDIA_VERSION_POINTS	1.0.7	This version of the DMedia specification, with point notation.

END